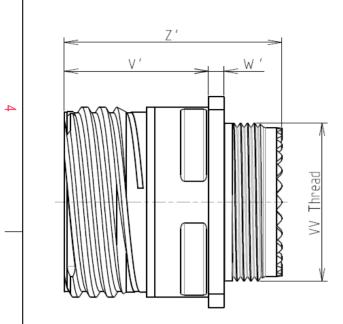
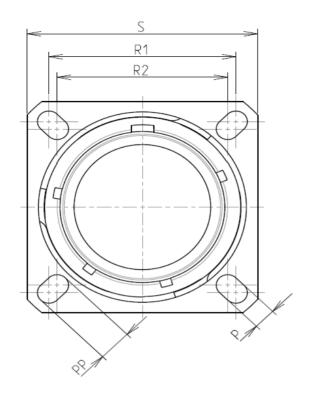
-		 	_	
<u> </u>	دی	 111	0	0







LAYOUT SHOWN AS

Keying Shown as example

## CHARACTERISTICS

BASIC SERIES:

SHELL SIZE : 11

PLATING : M = Nickel

Н

SHELL TYPE : Square Flange Receptacle

CONTACT TYPE : Standard Crimp Contact

ω

-Standard : Based on MIL-DTL-38999 Series III

/	-Shell Material	: Composite				
2	-Shell Plating	: Nickel				
	-Insulator	: Thermoplastic				
	-Contacts	: Copper Alloy				
	-Seals & Grommet	: Silicon Elastomer				
	-Contact Plating	: Gold over copper Alloy 0.8µm minimum				
	-Durability	: 500 Mating cycles				
	-Delivered with Souriau contacts and Accessories					
	-Temperature Range	65°C to +200°C				
	-Salt Spray	: 2000 hours				
	-Mass	: 13.6 g ± 10%				

8D 0

G

11

Μ

35

В

F

D

Dim	Nominal
Р	3.25±0.2
РР	4.93±0.2
R1	20.62
R2	18.26
S	26.2±0.3
V	19.5+1.4/-0
W'	2.1/3.65
Z'	32 Max
VV THREAD	M15x1-6g


ORIENTATION : D

CONTACT LAYOUT : 11-35

CONTACT TYPE : SOCKET(500 Matings)

Е

SOURIAU shall not be liable for a due to a use of the Products the Specifications issued by either (professional recommend



σ		А			
	0			4	
Kar					
1,5					
10/2	1				
9					
AS EXAMPLE				3	
any non-conformit					
er of the Parties or I	which does not comply with r of the Parties or by a third party				
ndation, technical n	otice.)				
untry Jurisc FR	liction & Con Not Listed			2	
1M35BD	/35BD				
	CUSTOME	R DRAWING	MOD N°		
site Receptacl	le 8D seri	es			
ar		/ PROJECT			
:		<b>159</b>		1	
J.COM	This document is the property of SOURIAU				
		st not be reproduct nicated without per			
U DRG N°			SHEET		
M35BD-C		A	1/2	J	
U	1	Γ			

ſ		۵	וד	m	D		0	
		Contact Layout					Pa	anel Cutout
4	-×(	$ \begin{array}{c} & & & & & \\ & & & & \\ & & & \\ & & & \\ & $				2	QUARE FLANGE RECEPTACLE (TYPE 0) REAR MOUNTING	
	2 +.085 (2.16) 3 +.138 (3.51) 4 +.138 (3.51) 5 +.085 (2.16) 6 +.000 (0.00) 7085 (2.10) (2.10)	Y-axis (mm)  Contact position ID  X-axis (mm)  Y-axis (mm)    +.146 (3.71)  8 138 (3.51) 045 (1.14)    +.118 (3.00)  9 138 (3.51) 045 (1.14)   045 (1.14)  10 085 (2.16)  +.118 (3.00)   045 (1.14)  11  +.000 (0.00)  +.056 (1.42)   118 (3.00)  12  +.049 (1.24) 035 (0.89)   118 (3.00)  12 049 (1.24) 035 (0.89)   118 (3.00)  -  -  -   118 (3.00)  -  -  -				¥		5 <u>7 -</u>
w		imber of Size Service Contact Supersedes ontacts contacts rating location Interview I					Dim ØA ØAA R1 ØT	
	$\vdash$						SOURIAU shall not be lia due to a use of the Pro	
							the Specifications issued b (professional reco	y either of ommendati
N							PN: 80	Country FR 0011N
					A		6 First Release Latest modification - by	
					Desig	ned By:	Date:	nposite
<u> </u>						CALE NA		ral linear rances: ±
								RIAU.CO
				_		43		011M3
l	Н	G	F	E	D		С	

