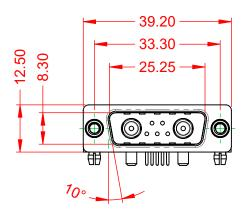
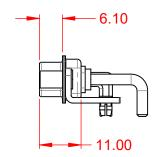
| UNLESS O | OLERANCE<br>ILESS OTHERWISE<br>SPECIFIED |  |  |
|----------|--|--|--|
| .X       | ±0.25                                    |  |  |
| .XX      | ±0.13                                    |  |  |
| XXX      | +0.05                                    |  |  |

THIS IS A C.A.D. GENERATED DRAWING DO NOT MAKE MANUAL REVISIONS TO MASTER.



ISSUE NUMBER ORIGINAL





NOTES:

MATERIAL:

**HOUSING:** THERMOPLASTIC POLYESTER, UL94V-0

SHELL: STEEL, NICKEL PLATED

CONTACT: COPPER ALLOY, 30µ" GOLD PLATED

**OPERATING TEMPERATURE:** -55°C ~ 125°C

20A (CURRENT) POWER/CO-AX CONTACT RATING:

(IF PRESENT)

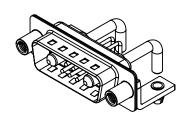
SIGNAL CONTACT CURRENT RATING: 5A PER CONTACT

SIGNAL CONTACT RESISTANCE:  $10m\Omega$  MAX.

**INSULATOR RESISTANCE:** 5000MΩ min.

**DIELECTRIC** 

WITHSTANDING VOLTAGE: 1000V AC rms



PART NUMBER:

| 10.67 |                 |
|-------|-----------------|
|       |                 |
|       |                 |
| 20.33 | ——— ♥         ♥ |

## **COMBINATION D-SUB**



EDAC INC TORONTO, ONTARIO CANADA

THESE DRAWINGS AND SPECIFICATIONS ARE THE PROPERTY OF EDAC INC..AND SHALL NOT BE REPRODUCED, OR COPIED OR USED AS THE BASIS FOR THE MANUFACTURE OR SALE OF APPARATUS WITHOUT WRITTEN PERMISSION.

| SW REFERENCE NO.: 629 C         | OMBO ASSEMBLY      |  |  |  |  |
|---------------------------------|--------------------|--|--|--|--|
| DRAWN: C.B                      | DATE: JAN. 01/2019 |  |  |  |  |
| CHECKED:                        | DATE:              |  |  |  |  |
| SCALE: (IN C.A.D. 1:1)          | SHEET 1 OF 2       |  |  |  |  |
| DRAWING NUMBER: 629-7W2-650-2ND |                    |  |  |  |  |

629-7W2-650-2ND



THIS SERIES FULLY CONFORMS TO THE EUROPEAN UNION DIRECTIVES 2011/65/EU FOR RoHS COMPLIANCY.

TOLERANCE UNLESS OTHERWISE SPECIFIED

.X ±0.25 .XX ±0.13 .XXX ±0.05

THIS IS A C.A.D. GENERATED DRAWING DO NOT MAKE MANUAL REVISIONS TO MASTER.



ISSUE NUMBER (1) **ORIGINAL** 

00 2W2

2WK2

o€:

5W1

00000 3W3

0000) 3WK3

0...0 7W2

...0...

11W1

00000 5W5

9W4

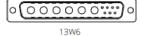
000::::0

13W3

0......

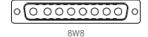
..... 21W1

17W2



000:::::000

17W5



000:::::0 25W3




00\*\*\*\*\*\*\*00


21W4











43W2

47W1

**COMBINATION D-SUB** 

YOUR CONNECTION TO QUALITY & SERVICE

EDAC INC TORONTO, ONTARIO CANADA

THESE DRAWINGS AND SPECIFICATIONS ARE THE PROPERTY OF EDAC INC..AND SHALL NOT BE REPRODUCED,OR COPIED OR USED AS THE BASIS FOR THE MANUFACTURE OR SALE OF APPARATUS WITHOUT WRITTEN PERMISSION.

|   | SW REFERENCE NO.: 629 COMBO ASSEMBLY |  |       |      |       |    |  |
|---|--------------------------------------|--|-------|------|-------|----|--|
|   | DRAWN: C.B                           |  | DATE: | JAN. | 01/20 | 19 |  |
|   | CHECKED:                             |  | DATE: |      |       |    |  |
|   | SCALE: N.T.S                         |  | SHEET | 2    | OF    | 2  |  |
| ) | DRAWING NUMBER: 629-7W2-650-2ND      |  | ISSU  | E    |       |    |  |

629-7W2-650-2ND

PART NUMBER: