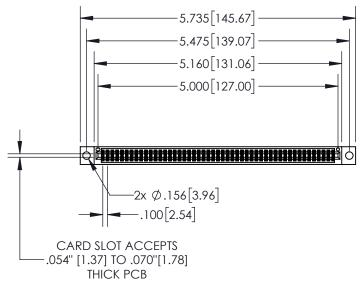
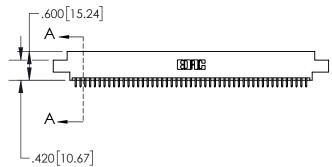
## **Contact Dimensions:** 521-P.C. Tail .025 Sq.(0.64 Sq.) - Tail LG=.150(3.81) .100 (2.54) Contact Spacing x .200 (5.08) Row Spacing





- 845/895 SERIES HIGH TEMP CARD EDGE CONNECTOR

YOUR CONNECTION TO QUALITY & SERVICE

PART NUMBER: 895-098-521-804

ACAD REFERENCE NO. 845-ENG-MASTER DRAWN: R.STA.MONICA DATE:MAY.16/2017 1:2 SHEET 1 OF 2

**-**.200 [5.08]

.330[8.38] **CARD SLOT** 

.370 9.40

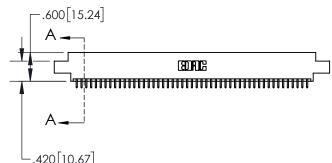
**SECTION A-A** 

.160 4.06

POINT OF CONTACT 1

845-ENG-MASTER

5.735[145.67] -5.475[139.07] -5.160[131.06] -5.000[127.00]
-
CARD SLOT ACCEPTS054" [1.37] TO .070"[1.78] THICK PCB



INSULATOR MATERIAL: THERMOPLASTIC, UL 94V-0

CONTACT MATERIAL; COPPER TIN ALLOY CONTACT PLATING: GOLD ON THE MATING AREA, TIN PLATING ON THE CONTACT TAILS, NICKEL UNDERPLATE







- INSULATOR MATERIAL: THERMOPLASTIC POLYESTER, UL 94V-0 DAP MATERIAL AVAILABLE UPON REQUEST
- CONTACT MATERIAL; COPPER ALLOY

CONTACT PLATING: GOLD ON THE MATING AREA, TIN PLATING ON THE CONTACT TAILS, NICKEL UNDERPLATE

## 845/895 SERIES HIGH TEMP CARD EDGE CONNECTOR CONTACT CODE 555,556,558,559,560 DIMENSIONS

YOUR CONNECTION TO QUALITY & SERVICE

	ACAD REFERENCE NO	. 845-ENG-MASTER
	DRAWN: R.STA.MONICA	DATE:MAY.16/2017
	CHECKED:	DATE:
	SCALE: 1:1	SHEET 2 OF 2
D	DRAWING NUMBER	ISSUE

845-ENG-MASTER