Mounting Option
In-Line Card Guides

**Contact Detail** 

Wire Wrap .046x.013(1.17x0.33) - Tail LG=.708(17.98) .156 [3.96] Contact Spacing x .200 [5.08] Row Spacing

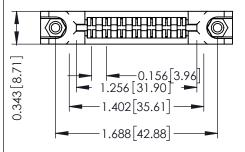
THIS IS A C.A.D. GENERATED DRAWING
DO NOT MAKE MANUAL REVISIONS TO MAS

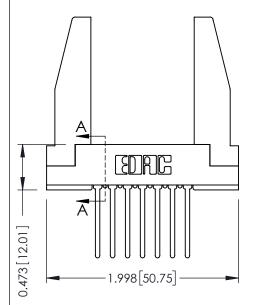
1330E NUMBER

ORIGINAL

307 ENG MASTER
DATE: AUG. 11/09

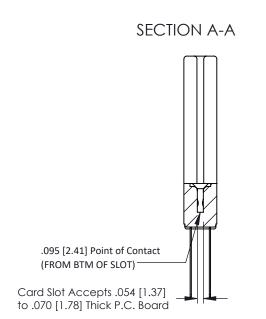
SHEET 1 OF 3





## **See Accompanying Pages for:**

- Contact Bend Details
- Mounting Options



J.LEE

307 Assembly

(	307 / 357 Card Edge Connector			ACAD REFEREI	
	Part Number: 357-014-540-278				J.I
FUIT NUMBEL 337-014-340-276			CHECKED:		
			THESE DRAWINGS AND SPECIFICATIONS ARE THE PROPERTY OF EDAC INC.,AND SHALL NOT BE REPRODUCED,OR COPIED OR USED AS THE BASIS FOR THE	SCALE:	NTS
		TORONTO, ONTARIO		DRAWING	NUM

YOUR CONNECTION TO QUALITY & SERVICE WITHOUT WRITTEN PERMISSION.



