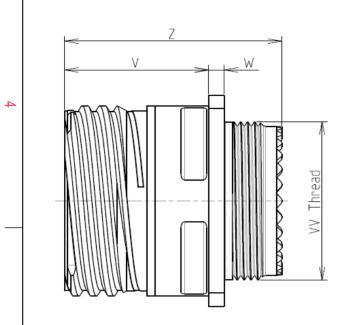
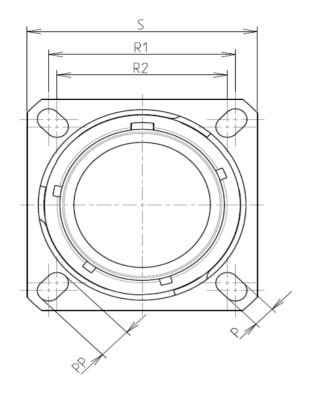
<b>エ</b>	G	<b>п</b>	m	0







LAYOUT SHOWN AS

Keying Shown as example

## CHARACTERISTICS

ယ

 $\sim$ 

-Mass

BASIC SERIES:

SHELL SIZE : 21

SHELL TYPE : Square Flange Receptacle

PLATING : Z = Black Zinc Nickel

Н

CONTACT TYPE : Standard Crimp Contact

-Standard : Based on MIL-DTL-38999 Series III

-Shell Material	: Aluminium			
-Shell Plating	: Black Zinc Nickel			
-Insulator	: Thermoplastic			
-Contacts	: Copper Alloy			
-Seals & Grommet	: Silicon Elastomer			
-Contact Plating	: Gold over copper Alloy 0.8µm minimum			
-Durability	: 500 Mating cycles			
-Delivered with Souriau contacts and Accessories				
-Temperature Range	: -65°C to +175°C			
-Salt Spray	: 500 hours			

: 64.36 g ± 10%

8D 0

G

21

Ζ

41

S

F

А

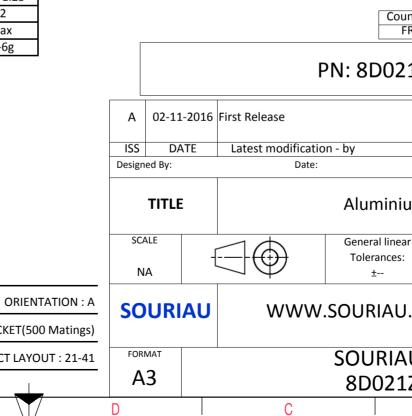
Connector dimension					
Dim	Nominal				
Р	3.25±0.2				
PP	4.93±0.2				
R1	31.75				
R2	29.36				
S	39.7±0.3				
V	20.07+0/-1.25				
W	2.1/3.2				
Z	31.5 Max				
VV THREAD	M31x1-6g				

CONTACT TYPE : SOCKET(500 Matings)

Е

CONTACT LAYOUT : 21-41

SOURIAU shall not be liable for due to a use of the Products the Specifications issued by either (professional recommend



σ	Þ				
		4			
AS EXAMPLE		3			
any non-conformi which does not co of the Parties or l adation, technical n untry Jurisc FR	omply with by a third party	2			
1Z41SA					
	MO	D N°			
	CUSTOMER DRAWING				
	m Receptacle 8D series				
ar :	NPRDS / PROJECT <b>859</b>				
J.COM	COM This document is the property of SOURIAU it must not be reproduced or communicated without permission				
U DRG N°		EET /2			
Z41SA-C	A	/			

