

DAISY-4X1-WW

~80° wide beam

SPECIFICATION:

Dimensions 182.0 x 40.0 mm

Height 20.2 mm

Fastening pin, screw, clips

ROHS compliant yes 1



MATERIALS:

Component	Туре	Material	Colour	Finish
C16584_DAISY-4X1-WW	Linear lens	PMMA	clear	
C18414_DAISY-4X1-SHD-MET-MATT	Shade	PC	metal	matt
C18412_DAISY-4X1-SHD2-MET	Shade	PC	metal	gloss
C18411_DAISY-4X1-SHD2-MET-MATT	Shade	PC	metal	matt
C18407_DAISY-4X1-SHD-MET	Shade	PC	metal	gloss
C17423_DAISY-4X1-SHD2-WHT-MATT	Shade	PC	white	matt
C17422_DAISY-4X1-SHD2-MATT	Shade	PC	black	matt
C16784_DAISY-4X1-SHD-WHT	Shade	PC	white	gloss
C16590_DAISY-4X1-SHD	Shade	PC	black	gloss

ORDERING INFORMATION:

Quantities for one set:

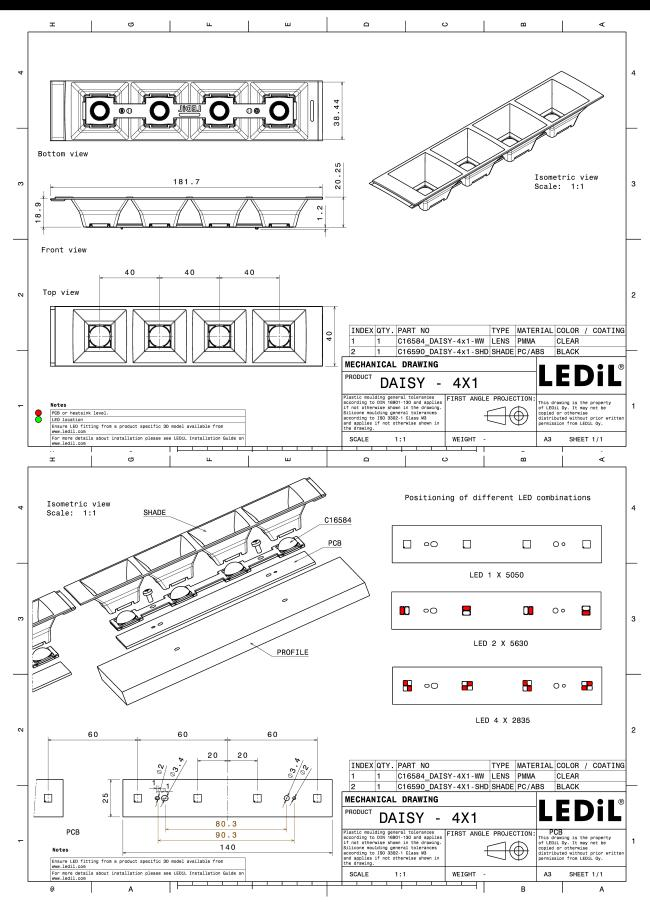
Linear lens 1
Shade 1



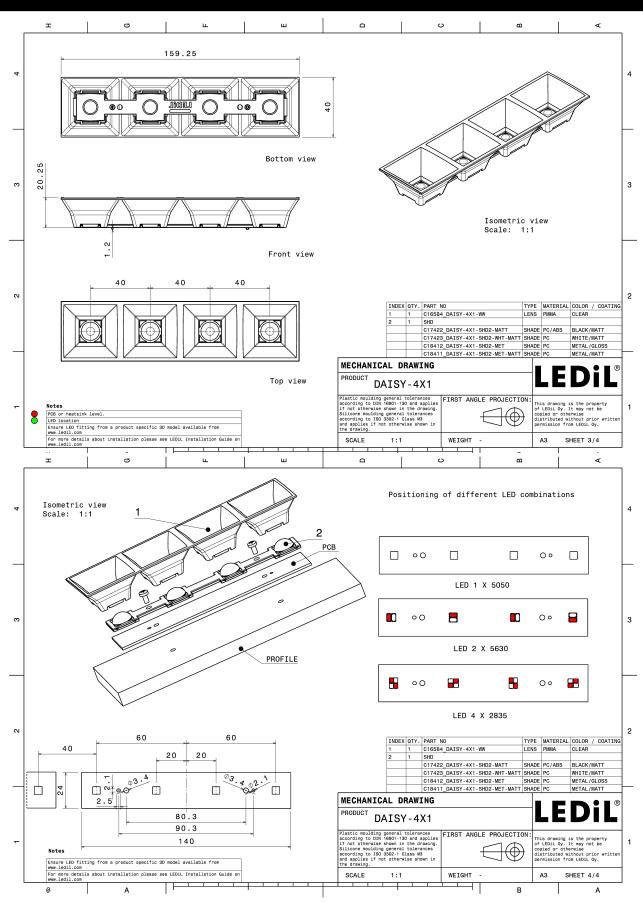
PRODUCT DATASHEET DAISY-4X1-WW

Component		Qty in box	MOQ	MPQ	Box weight (kg)
C16584_DAISY-4X1-WW » Box size: 480 x 280 x 300 mm	Linear lens	504	336	21	5.6
C18412_DAISY-4X1-SHD2-MET » Box size: 480 x 280 x 300 mm	Shade	168	336	42	
C17423_DAISY-4X1-SHD2-WHT-MATT » Box size: 480 x 280 x 300 mm	Shade	168	336	42	4.9
C18414_DAISY-4X1-SHD-MET-MATT » Box size: 480 x 280 x 300 mm	Shade	168	336	42	4.3
C16590_DAISY-4X1-SHD » Box size: 480 x 280 x 300 mm	Shade	168	336	42	4.9
C18407_DAISY-4X1-SHD-MET » Box size: 480 x 280 x 300 mm	Shade	168	336	42	4.3
C16784_DAISY-4X1-SHD-WHT » Box size: 480 x 280 x 300 mm	Shade	168	336	42	5.2
C18411_DAISY-4X1-SHD2-MET-MATT » Box size: 480 x 280 x 300 mm	Shade	168	336	42	4.7
C17422_DAISY-4X1-SHD2-MATT » Box size: 480 x 280 x 300 mm	Shade	168	336	42	4.7









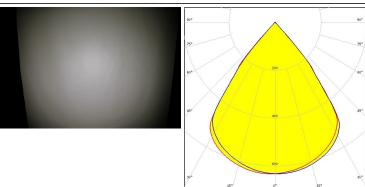
See also our general installation guide: www.ledil.com/installation_guide

AUDAX ELECTRONICS

LED LIGHT ENGINE DAISY 16 LEDs 156mm x 20mm

FWHM / FWTM 76.0° / 87.0°
Efficiency 86 %
Peak intensity 0.6 cd/lm
LEDs/each optic 4
Light colour White
Required components:

C17422_DAISY-4X1-SHD2-MATT

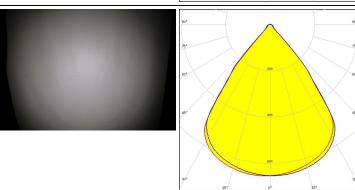


AUDAX III

LED LIGHT ENGINE DAISY 16 LEDs 156mm x 20mm

FWHM / FWTM 76.0° / 87.5°
Efficiency 95 %
Peak intensity 0.7 cd/lm
LEDs/each optic 4
Light colour White
Required components:

C17225_DAISY-7X1-SHD-WHT-MATT

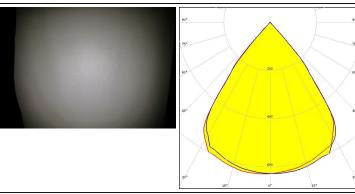


AUDAX III

LED LIGHT ENGINE DAISY 16 LEDs 156mm x 20mm

FWHM / FWTM 76.0° / 87.0°
Efficiency 87 %
Peak intensity 0.6 cd/lm
LEDs/each optic 4
Light colour White
Required components:

equired components: C16590_DAISY-4X1-SHD

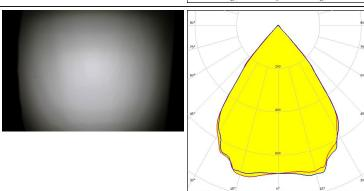


AUDAX IIII


LED LIGHT ENGINE DAISY 16 LEDs 156mm x 20mm

FWHM / FWTM 74.0° / 87.0°
Efficiency 96 %
Peak intensity 0.7 cd/lm
LEDs/each optic 4
Light colour White
Required components:

C17528_DAISY-4X1-SHD-MET







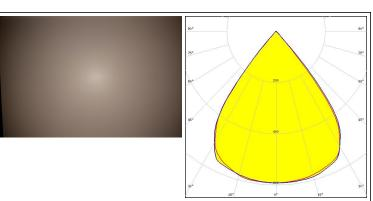


LinLED 156x28mm 2x200lm 827-865 2x2C 12V Opt G1

 $\mathsf{FWHM}\,/\,\mathsf{FWTM}$ 77.0° / 85.0° Efficiency 85 % Peak intensity 0.6 cd/lm LEDs/each optic

Light colour Tunable White

Required components: C16590_DAISY-4X1-SHD



LED LinLED 156x28mm 2x400lm 827-865 2x2C 12V Opt G1

FWHM / FWTM 74.5 + 75.5° / 87.5°

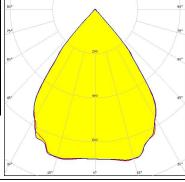
Efficiency 95 % Peak intensity 0.7 cd/lm LEDs/each optic 4

Tunable White Light colour

Required components:

C17528_DAISY-4X1-SHD-MET





LED LinLED 156x28mm 2x400lm 827-865 2x2C 12V Opt G1

 $\mathsf{FWHM}\,/\,\mathsf{FWTM}$ 76.5 + 77.0° / 88.5°

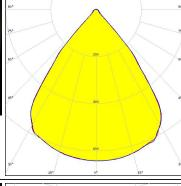
Efficiency 95 % Peak intensity 0.6 cd/lm LEDs/each optic

Light colour Tunable White

Required components:

C16784_DAISY-4X1-SHD-WHT





Your solutions

LinLED 156x28mm 2x400lm 827-865 2x2C 12V Opt G1

FWHM / FWTM 75.5° / 88.0 + 87.5°

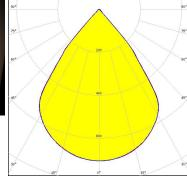
Efficiency 94 % Peak intensity 0.7 cd/lm LEDs/each optic

Tunable White Light colour

Required components:

C17535_DAISY-4X1-SHD2-MET-MATT







Your solution.

LED LinLED 156x28mm 2x400lm 827-865 2x2C 12V Opt G1

FWHM / FWTM 76.0 + 76.5° / 87.5°

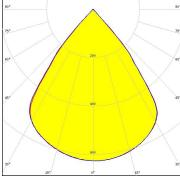
Efficiency 86 %
Peak intensity 0.6 cd/lm
LEDs/each optic 4

Light colour Tunable White

Required components:

C17422_DAISY-4X1-SHD2-MATT





MST

Your solutions

LED LinLED 156x28mm 2x400lm 827-865 2x2C 12V Opt G1

FWHM / FWTM 76.5 + 77.0° / 88.5°

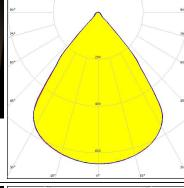
Efficiency 95 %
Peak intensity 0.6 cd/lm
LEDs/each optic 4

Light colour Tunable White

Required components:

C17423_DAISY-4X1-SHD2-WHT-MATT





M21

Your solution

LED LinLED 156x28mm 2x400lm 827-865 2x2C 12V Opt G1

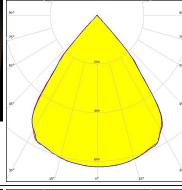
FWHM / FWTM $76.0 + 76.5^{\circ} / 87.5^{\circ}$

Efficiency 87 %
Peak intensity 0.6 cd/lm
LEDs/each optic 4

Light colour Tunable White

Required components: C16590_DAISY-4X1-SHD





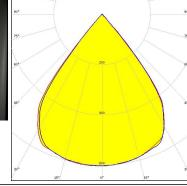
M21

Your solutions

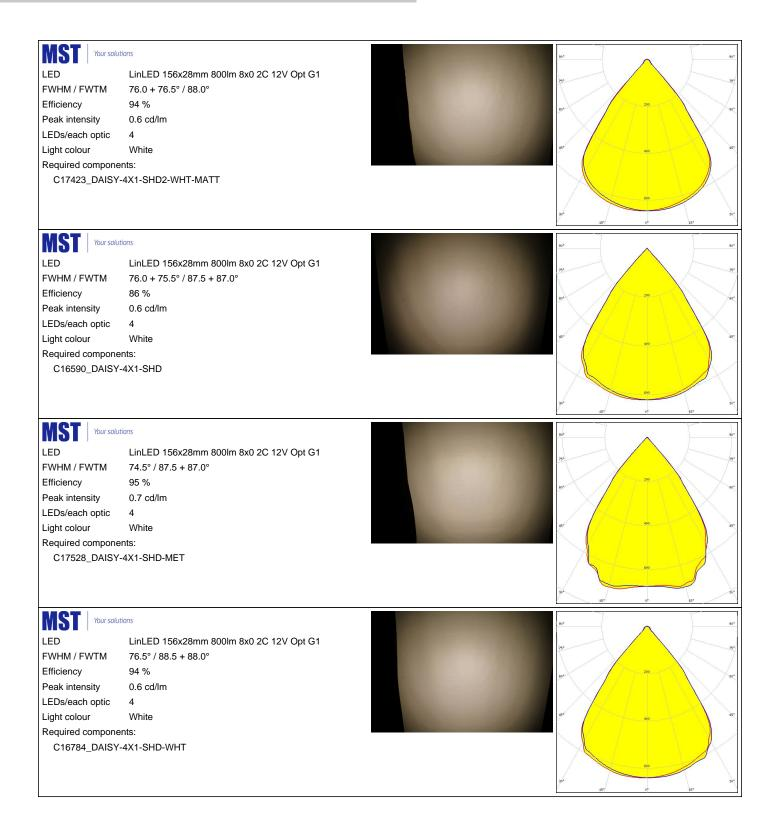
LED LinLED 156x28mm 400lm 8x0 2C 12V Opt G1

FWHM / FWTM 77.0° / 86.0°
Efficiency 87 %
Peak intensity 0.6 cd/lm
LEDs/each optic 2
Light colour White
Required components:
C16590_DAISY-4X1-SHD

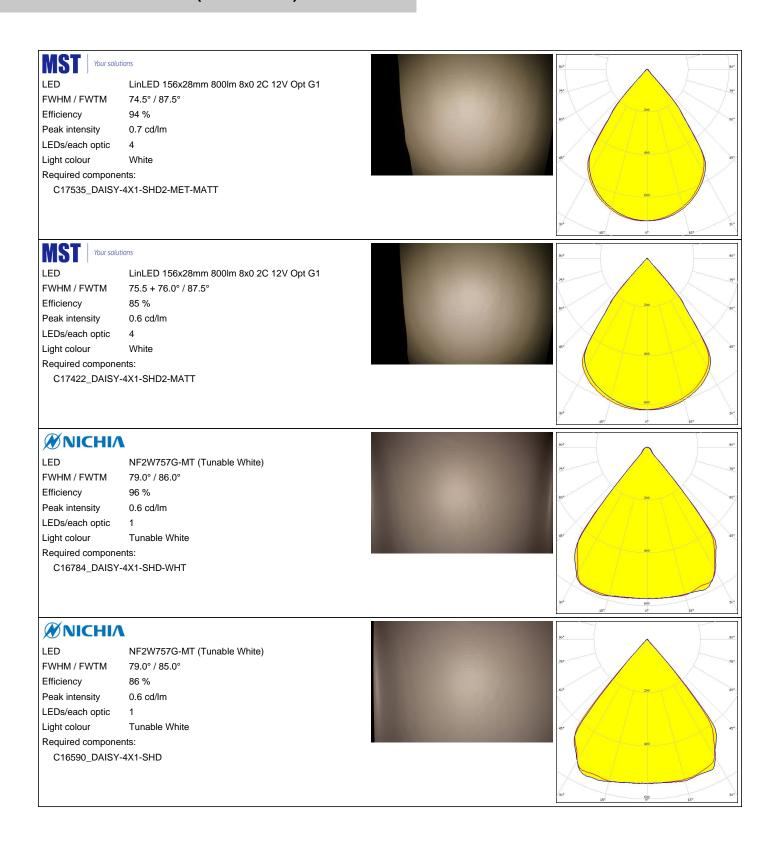








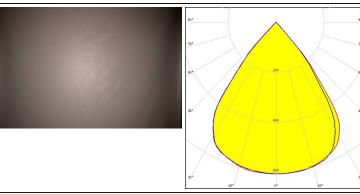






LED PL-LIN-1000 140x24mm $\mathsf{FWHM}\,/\,\mathsf{FWTM}$ 75.0° / 89.0° Efficiency 83 % Peak intensity 0.6 cd/lm LEDs/each optic Light colour White Required components: C17422_DAISY-4X1-SHD2-MATT **SAMSUNG** LED LM28xB Series FWHM / FWTM 77.0° / 87.0° Efficiency 94 % Peak intensity 0.6 cd/lm LEDs/each optic 2 White Light colour Required components: C16784_DAISY-4X1-SHD-WHT **SAMSUNG** LED

LED LM28xB Series
FWHM / FWTM 75.0° / 88.0°
Efficiency 84 %
Peak intensity 0.6 cd/lm
LEDs/each optic 4
Light colour White
Required components:

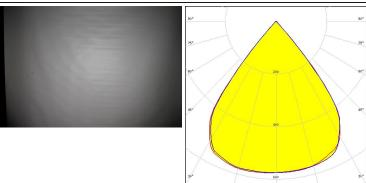


SAMSUNG


C16590_DAISY-4X1-SHD

LED LM28xB Series
FWHM / FWTM 78.0° / 86.0°
Efficiency 84 %
Peak intensity 0.6 cd/lm
LEDs/each optic 2
Light colour White
Required components:

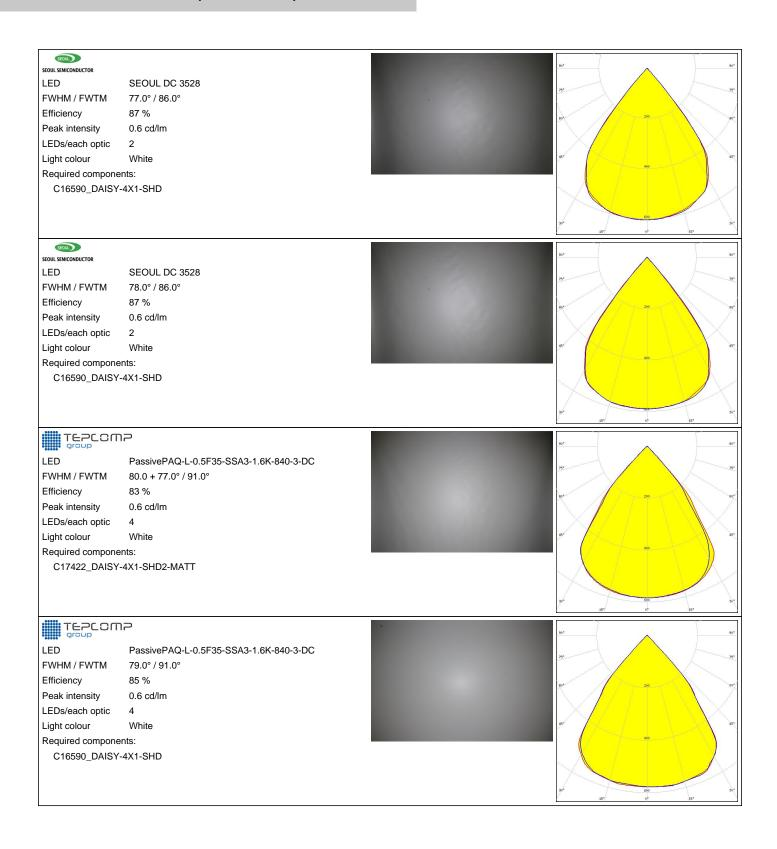
C16590_DAISY-4X1-SHD



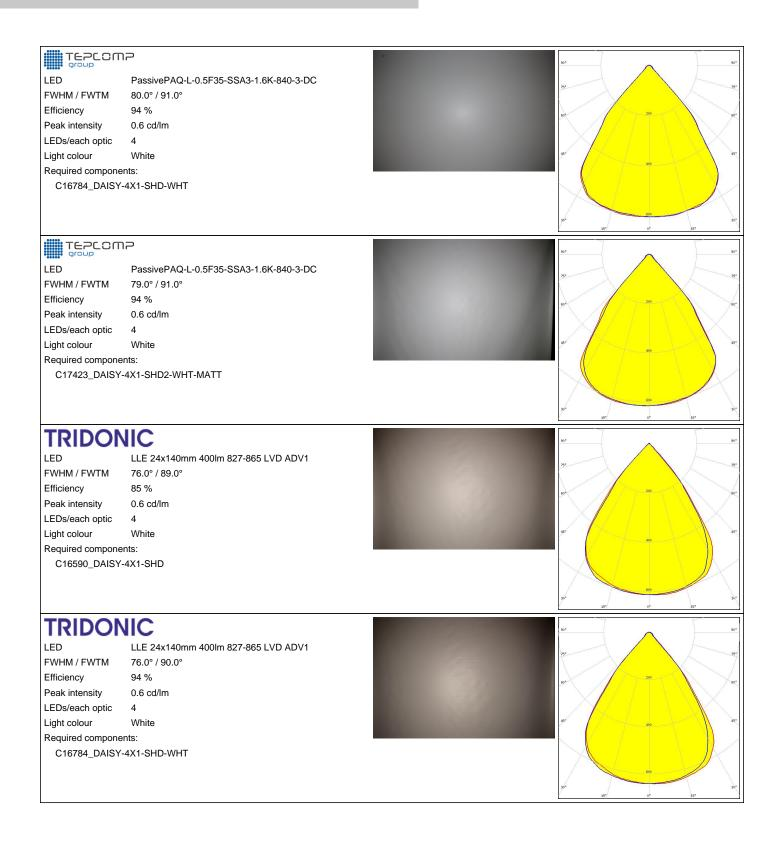














TRIDONIC LLE 24x140mm 400lm 8x0 LVD ADV1 $\mathsf{FWHM}\,/\,\mathsf{FWTM}$ 76.0° / 89.0° Efficiency 85 % Peak intensity 0.6 cd/lm LEDs/each optic Light colour White Required components: C16590_DAISY-4X1-SHD **TRIDONIC** LED LLE 24x140mm 400lm 8x0 LVD ADV1 FWHM / FWTM 77.0° / 90.0° Efficiency 94 % Peak intensity 0.6 cd/lm LEDs/each optic 4 White Light colour Required components: C16784_DAISY-4X1-SHD-WHT TRIDONIC LLE 24x280mm 750lm 8x0 LVD ADV1 FWHM / FWTM 76.0° / 90.0° Efficiency 94 % Peak intensity 0.6 cd/lm LEDs/each optic Light colour White Required components: C16784_DAISY-4X1-SHD-WHT **TRIDONIC** LLE 24x280mm 750lm 8x0 LVD ADV1 FWHM / FWTM 76.0° / 89.0° Efficiency 85 % Peak intensity 0.6 cd/lm LEDs/each optic 4 White Light colour Required components: C16590_DAISY-4X1-SHD

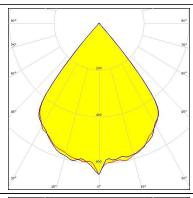


CREE - LED

LED J Series 2835 $\mathsf{FWHM}\,/\,\mathsf{FWTM}$ 78.0° / 85.0° Efficiency 83 % Peak intensity 0.6 cd/lm LEDs/each optic Light colour White

Required components:

C17422_DAISY-4X1-SHD2-MATT



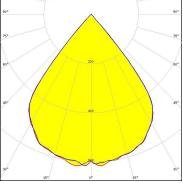
CREE + LED

LED J Series 5050 Round LES

FWHM / FWTM 78.0° / 86.0° Efficiency 84 % Peak intensity 0.6 cd/lm LEDs/each optic 1 White Light colour

Required components:

C17422_DAISY-4X1-SHD2-MATT

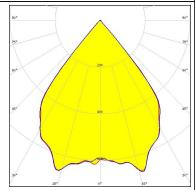


LUMILEDS

LED LUXEON 3535L $\mathsf{FWHM}\,/\,\mathsf{FWTM}$ 76.0° / 85.0° Efficiency 90 %

Peak intensity 0.7 cd/lm LEDs/each optic 1

Light colour White Required components: C16590_DAISY-4X1-SHD

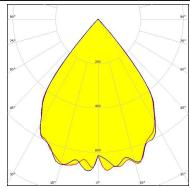


MUMILEDS

LED LUXEON 5050 Round LES

FWHM / FWTM 76.0° / 88.0° Efficiency 90 % Peak intensity 0.7 cd/lm LEDs/each optic White Light colour

Required components: C16590_DAISY-4X1-SHD





WNICHIA

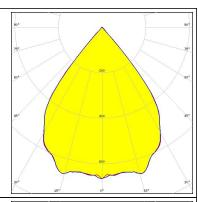
LED NF2W757G-MT (Tunable White)

FWHM / FWTM 76.0 + 78.0° / 86.0°

Efficiency 90 % Peak intensity 0.7 cd/lm LEDs/each optic

Light colour Tunable White

Required components: C16590_DAISY-4X1-SHD



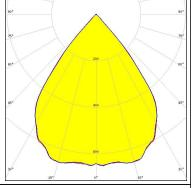
WNICHIA

LED NF2W757G-MT (Tunable White)

FWHM / FWTM 76.0° / 88.0° Efficiency 90 % Peak intensity 0.7 cd/lm LEDs/each optic 4

Tunable White Light colour

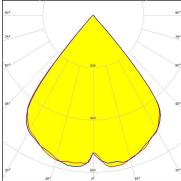
Required components: C16590_DAISY-4X1-SHD



OSRAM Opto Semiconductors

LED Duris E 2835 FWHM / FWTM 80.0° / 86.0° Efficiency 83 % Peak intensity 0.6 cd/lm LEDs/each optic 1 Light colour White

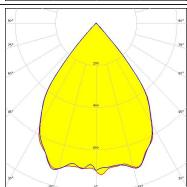
Required components: C16590_DAISY-4X1-SHD



OSRAM

LED **Duris E 2835** FWHM / FWTM 76.0° / 88.0° Efficiency 95 % Peak intensity 0.7 cd/lm LEDs/each optic 2 White Light colour Required components:

C16590_DAISY-4X1-SHD





OSRAM

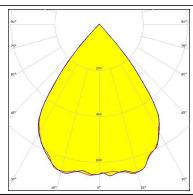
LED Duris E 2835 FWHM / FWTM 76.0° / 88.0°

Efficiency 89 % Peak intensity 0.7 cd/lm

LEDs/each optic White

Light colour Required components:

C16585_DAISY-28X1-SHD



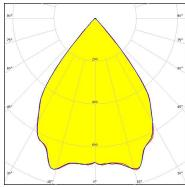
OSRAM

LED Duris S8 FWHM / FWTM 76.0° / 86.0° Efficiency 95 % Peak intensity 0.7 cd/lm

LEDs/each optic 1 White Light colour

Required components:

C16784_DAISY-4X1-SHD-WHT



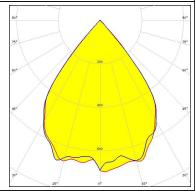
OSRAM Opto Semiconductors

LED Duris S8 FWHM / FWTM 76.0° / 88.0° Efficiency 90 %

Peak intensity 0.7 cd/lm LEDs/each optic 1

Light colour White Required components:

C16590_DAISY-4X1-SHD



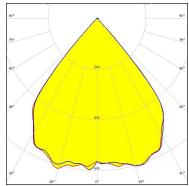
SAMSUNG

LH351B

FWHM / FWTM 79.0° / 88.0° Efficiency 90 % Peak intensity 0.6 cd/lm

LEDs/each optic White Light colour Required components:

C16590_DAISY-4X1-SHD





SAMSUNG

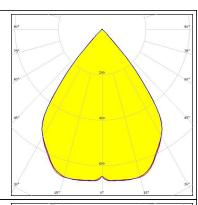
LM28xB Series $\mathsf{FWHM}\,/\,\mathsf{FWTM}$ 76.0° / 88.0°

Efficiency 90 % Peak intensity 0.7 cd/lm

LEDs/each optic Light colour White

Required components:

C17422_DAISY-4X1-SHD2-MATT



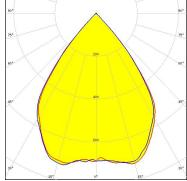
TRIDONIC

Required components:

LED LLE 24x140mm 400lm 8x0 LVD ADV1

FWHM / FWTM 75.0° / 88.0° Efficiency 94 % Peak intensity 0.7 cd/lm LEDs/each optic 1 White Light colour

C17423_DAISY-4X1-SHD2-WHT-MATT





PRODUCT DATASHEET DAISY-4X1-WW

GENERAL INFORMATION:

NOTE: The typical beam angle will be changed by different color, chip size and chip position tolerance. The typical total beam angle is the full angle measured where the luminous intensity is half of the peak value.

MATERIALS:

As part of our continuous research and improvement processes, and to ensure the best possible quality and availability of our products, LEDiL reserves the right to change material grades without notice.

PRODUCT DATA USER AGREEMENT AND DISCLAIMER:

The measured data in the provided downloadable LEDiL Product Datasheets and Mechanical 2D-Drawings is rounded and provided as reference for planning. LEDiL Oy's optical specifications have been verified by conducting performance testing of the products in accordance with the company's quality system. The reported data are averaged results of multiple measurements with typical variation. LEDiL Oy reserves the right to without prior notification make changes and improvements to its products.

LEDiL Oy assumes neither warranty, nor guarantee nor any other liability of any kind for the contents and correctness of the provided data. The provided data has been generated with highest diligence but the provided data may in reality not represent the complete possible variation range of all intrinsic parameters. Therefore, in certain cases a deviation from the provided data could occur.

LEDiL Oy reserves the right to undertake technical changes of its products without further notification which could lead to changes in the provided data. LEDiL Oy assumes no liability of any kind for the possible deviation from any provided data or any other damage resulting from the usage of the provided data.

The user agrees to this disclaimer and user agreement with the download or usage of the provided files.

LEDIL Oy

Joensuunkatu 13 FI-24240 SALO Finland

LEDiL Inc.

228 West Page Street Suite D Sycamore IL 60178 USA

Ledil Optics Technology (Shenzhen) Co., Ltd.

405, Block B Casic Motor Building Shenzhen 518057 P.R.CHINA

Local sales and technical support

www.ledil.com/ where_to_buy

Shipping locations

Salo, Finland Hong Kong, China

Distribution Partners

20/20

www.ledil.com/ where_to_buy