

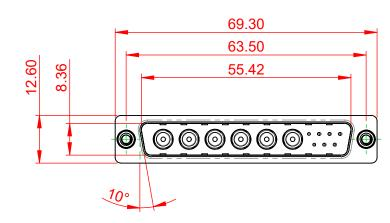
THIS IS A C.A.D. GENERATED DRAWING DO NOT MAKE MANUAL REVISIONS TO MASTER.

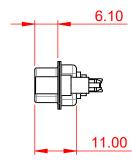
$\land \Box$	ļ
X I D	l
	ł
	l
	l
	l

**ISSUE NUMBER** ORIGINAL (1)

1

627-13W6224-1N6







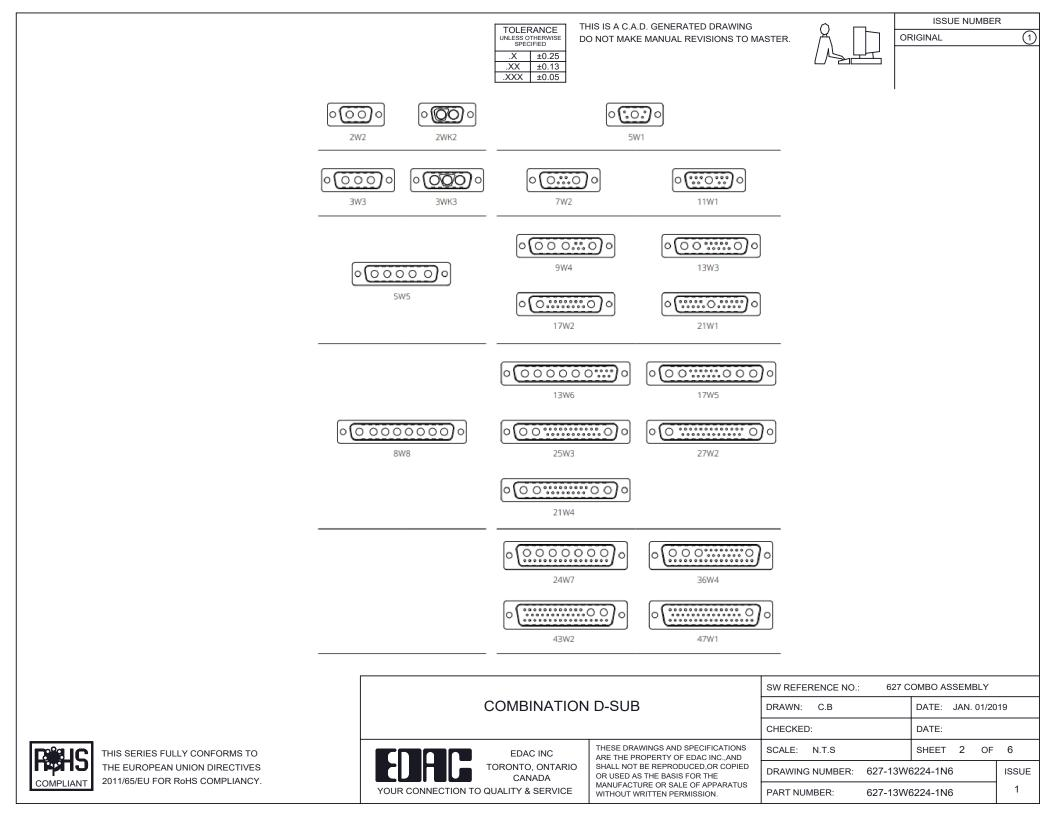
MANUFACTURE OR SALE OF APPARATUS

WITHOUT WRITTEN PERMISSION.


PART NUMBER:

2011/65/EU FOR RoHS COMPLIANCY. COMPLIANT





THIS IS A C.A.D. GENERATED DRAWING TOLERANCE UNLESS OTHERWISE SPECIFIED DO NOT MAKE MANUAL REVISIONS TO MASTER. .X ±0.25 .XX ±0.13 .XXX ±0.05





3W3 / 3WK3

3.30

5W1 Male/Female

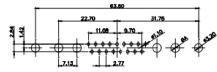
7W2 Male/Female





(1)

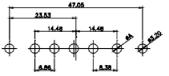
21W4 Male/Female



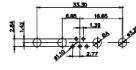
					, ere
	11	1W1 Male/Female	27W2 Male/Femal	e	
47.05 14.48 14		7W2 Male/Female	الم </th <th>-</th> <th></th>	-	
40A / 4.2				<u>*<del>\$\$</del>***</u> \$ ™	
		COMBO ASSEMBLY			
	COMBINATI	ON D-SUB	DRAWN: C.B	DATE: JAN. 01/20	)19
			CHECKED:	DATE:	
THIS SERIES FULLY CONFORMS TO		THESE DRAWINGS AND SPECIFICATIONS ARE THE PROPERTY OF EDAC INC., AND	SCALE: N.T.S	SHEET 3 OF	4
THE EUROPEAN UNION DIRECTIVES 2011/65/EU FOR RoHS COMPLIANCY.	TORONTO, ONTARI CANADA	OR USED AS THE BASIS FOR THE	DRAWING NUMBER: 627-13W	/6224-1N6	ISSUE
ZUTING/LUTION CONTLIANCT.		_ MANUFACTURE OR SALE OF APPARATUS			<b>1</b> ₄ ∣

5W5 Male

5W5 Female



8W8 Male



	THIS SE
<b>CR</b> ¢1	THE EU
COMPLIANT	2011/65

	SW REFERENCE NO.: 627 COMBO ASSEMBLY			
COMBINATION D-SUB		DRAWN: C.B	DATE: JAN. 01/20	)19
		CHECKED:	DATE:	
EDAC INC	THESE DRAWINGS AND SPECIFICATIONS ARE THE PROPERTY OF EDAC INC.,AND	SCALE: N.T.S	SHEET 3 OF	4
TORONTO, ONTARIO CANADA	SHALL NOT BE REPRODUCED, OR COPIED OR USED AS THE BASIS FOR THE	DRAWING NUMBER: 627-13W	/6224-1N6	ISSUE
YOUR CONNECTION TO QUALITY & SERVICE	MANUFACTURE OR SALE OF APPARATUS WITHOUT WRITTEN PERMISSION.	PART NUMBER: 627-13W	/6224-1N6	1

THIS IS A C.A.D. GENERATED DRAWING TOLERANCE UNLESS OTHERWISE SPECIFIED DO NOT MAKE MANUAL REVISIONS TO MASTER. .X ±0.25



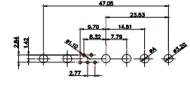




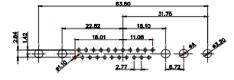
25W3 Male



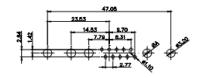




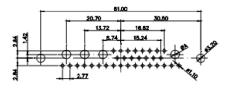




13W3 Male



36W4 Male



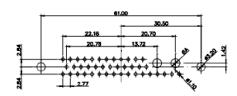




13W6 Male



43W2 Male





17W5 Female

.XX ±0.13 .XXX ±0.05

9W4 Female

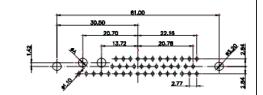
13W3 Female





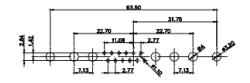
47W1 Female

36W4 Female



17W5 Male

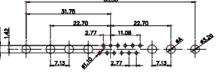
COMPLIANT

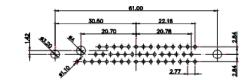




2.77







			SW REFERENCE NO.: 627 COMBO ASSEMBLY		
	COMBINATION	DRAWN: C.B	DATE: JAN. 01/20	19	
			CHECKED:	DATE:	
THIS SERIES FULLY CONFORMS TO THE EUROPEAN UNION DIRECTIVES 2011/65/EU FOR RoHS COMPLIANCY.	TORONTO, ONTARIO	THESE DRAWINGS AND SPECIFICATIONS ARE THE PROPERTY OF EDAC INC.,AND SHALL NOT BE REPRODUCED,OR COPIED OR USED AS THE BASIS FOR THE MANUFACTURE OR SALE OF APPARATUS WITHOUT WRITTEN PERMISSION.	SCALE: N.T.S	SHEET 4 OF	4
			DRAWING NUMBER: 627-13W6224-1N6		ISSUE
			PART NUMBER: 627-13W	6224-1N6	1