
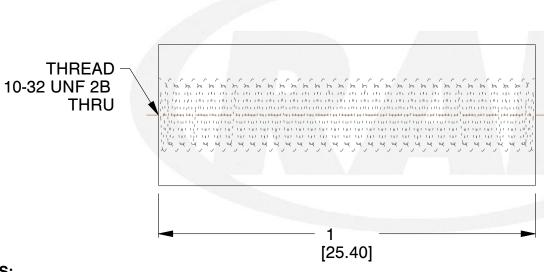
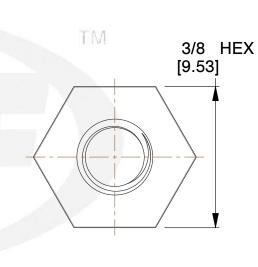
REV	CHANGE	DATE	DRN	СНК
	Drawn	01/31/16	SJ	Т







## **NOTES:**

1. Material : Steel

2. Finish:

3. ASME Y14.5M - 2009

4. All Drawing Dimensions are in Inches [mm]5. Unless otherwise specified; Edge Breaks, Radii or Countersinks 0.005-0.015



95 Silvermine Rd.,Seymour CT 06483 Tel: 203-888-2133,Fax: 203-888-9860

This Drawing is the Property of RAF. It contains confidential, proprietary information that is RAF property. Do not disclose to or duplicate for others except as authorized by RAF.

<b>TOLERANCES</b>					
ALL DIMENSIONS ARE INCHES	3				
(UNLESS OTHERWISE SPECIFIED)					
METALLIC					
LENGTHS =: 6 INCHES ± 0.0</td <td></td>					
ALL DIMENSIONS ARE INCHES (UNLESS OTHERWISE SPECIFIE METALLIC	D)				

LENGTH >: 6 INCHES ± 0.010 DIAMETERS: ± 0.005 NON-METALLIC LENGTH: ±0.010 DIAMETERS: ± 0.010

INTERNAL THREADS:
MINIMUM THREAD DEPTH

COMPONENT	STAND	STANDOFFS		
		SCALE		
		4.00		
3/8 HEX FEMALE STAN	NDOFFS	SHEET		
O/O TIE/CT ENVICE OTA	120110	1 of 1		