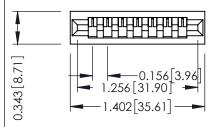
Mounting Option No Mounting Lugs **Contact Detail**

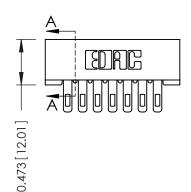
Wire Hole .087x.013(2.21x0.33) - Tail LG=.282(7.16) .156 [3.96] Contact Spacing x .200 [5.08] Row Spacing

THIS IS A C.A.D. GENERATED DRAWING DO NOT MAKE MANUAL REVISIONS TO MASTER.



ISSUE NUMBER 1 ORIGINAL





See Accompanying Pages for:

- **Contact Bend Details**
- **Mounting Options**

SECTION A-A

307 ENG MASTER

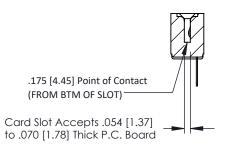
OF 3

ISSUE

DATE: AUG. 11/09

DATE:

SHEET 1



307 Assembly

	307 / 357 Card Edge Connector Part Number: 357-007-405-101			ACAD REFERENCE NO.
				DRAWN: J.LEE
Fan Nomber. 337-007-403-101			CHECKED:	
		EDAC INC	THESE DRAWINGS AND SPECIFICATIONS ARE THE PROPERTY OF EDAC INC.,AND SHALL NOT BE REPRODUCED, OR COPIED OR USED AS THE BASIS FOR THE	SCALE: NTS
		TORONTO, ONTARIO CANADA		DRAWING NUMBER
			MANUEL OT UDE OD ON E OF ADDADATUO	

YOUR CONNECTION TO QUALITY & SERVICE

MANUFACTURE OR SALE OF APPARATUS

WITHOUT WRITTEN PERMISSION.



