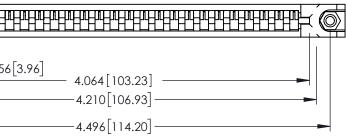
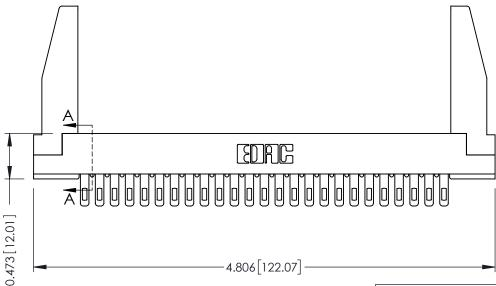
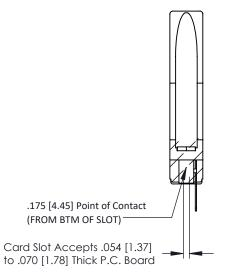
Mounting Option Contact Detail Wire Hole .087x.013(2.21x0.33) - Tail LG=.282(7.16) In-Line Card Guides .156 [3.96] Contact Spacing x .200 [5.08] Row Spacing 0.343 [8.71] **-**0.156[3.96] 4.064 [103.23] --4.210 [106.93] -4.496 [114.20] -





SECTION A-A



307 / 357 Card Edge Connector Part Number: 357-025-505-178

YOUR CONNECTION TO QUALITY & SERVICE

J.LEE DATE: AUG. 11/09 NTS SHEET 1 OF 3 307 Assembly

307 ENG MASTER

See Accompanying Pages for:

- **Contact Bend Details**
- **Mounting Options**



