

THIS IS A C.A.D. GENERATED DRAWING DO NOT MAKE MANUAL REVISIONS TO MASTER.

R	\Box
	\Box
	Ļŀ

627-17W5624-4ND

627-17W5624-4ND

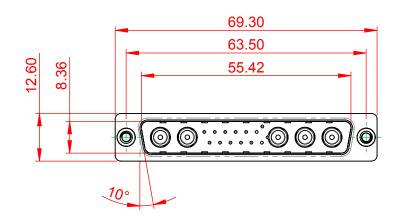
DRAWING NUMBER:

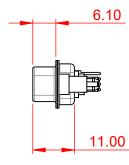
PART NUMBER:

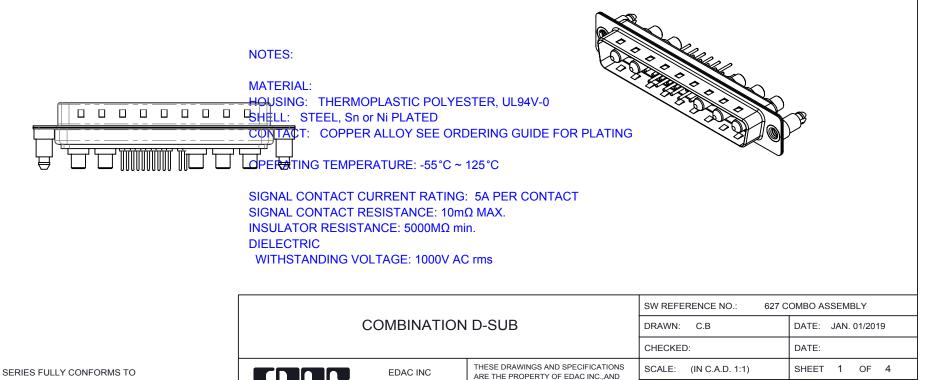
ISSUE

1

ISSUE NUMBER



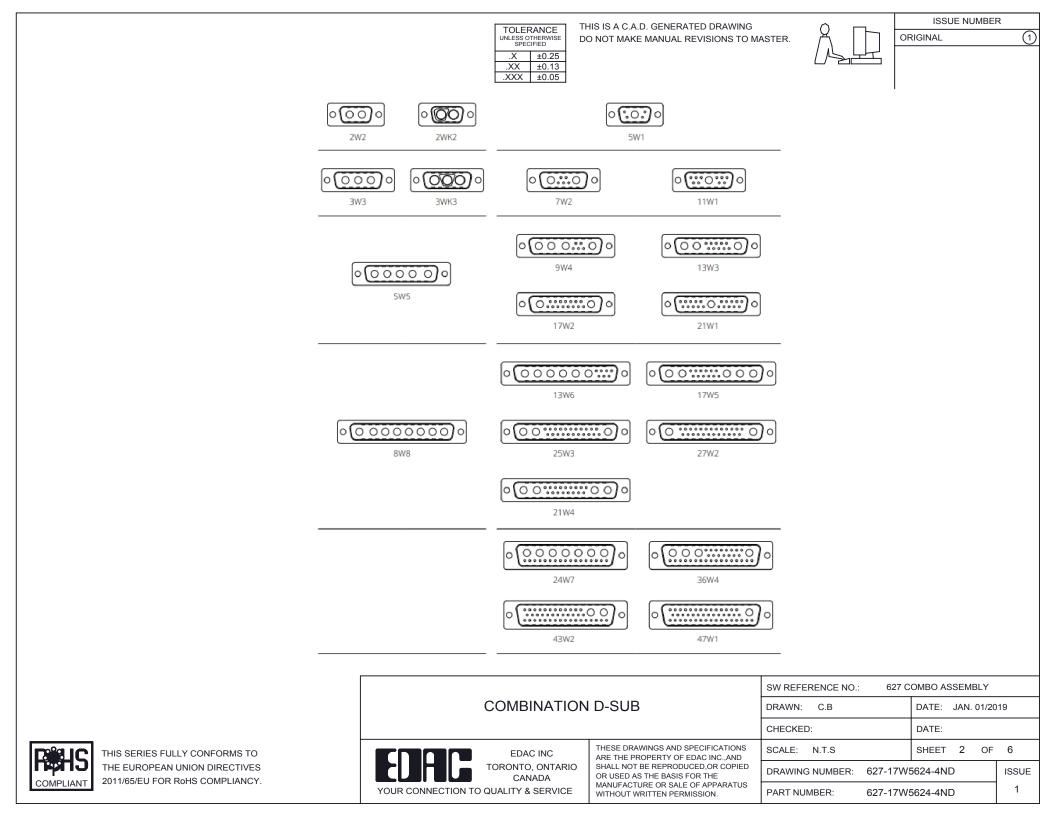






THIS SERIES FULLY CONFORMS TO THE EUROPEAN UNION DIRECTIVES 2011/65/EU FOR RoHS COMPLIANCY.

YOUR CONNECTION



THIS IS A C.A.D. GENERATED DRAWING TOLERANCE UNLESS OTHERWISE SPECIFIED DO NOT MAKE MANUAL REVISIONS TO MASTER. .X ±0.25 .XX ±0.13 .XXX ±0.05



2W2 / 2WK2

3W3 / 3WK3



7W2 Male/Female





(1)

21W4 Male/Female



27W2 Male/Female



21W1 Male/Female

16.6

1

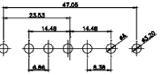
		I I WI Maleri el la le
8W	8 Female	
47.05 - 23.53 - 14.45 - 14.45 - 5.38 - 8.38 - 8.38 - 8.38 - 8.38		33.30 16.65 9.70
		17W2 Male/Female
CURRENT RATING / ϕ	A	
10A / 2.2		47.06 **
20A / 3.3		- 23.63 13.65
30A / 3.7		
40A / 4.2		
	COMBIN	ATION D-SUB
THIS SERIES FULLY CONFORMS TO		C THESE DRAWINGS AND SPECIFICATIONS ARE THE PROPERTY OF EDAC INC.,AND
THE EUROPEAN UNION DIRECTIVES		ITARIO SHALL NOT BE REPRODUCED, OR COPIED
2011/65/EU FOR RoHS COMPLIANCY.	YOUR CONNECTION TO QUALITY & SEI	MANUFACTURE OR SALE OF APPARATUS



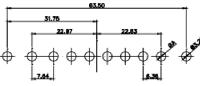
5W5 Male

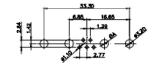
5W5 Female

COMPLIANT

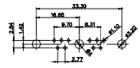


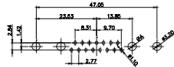
8W8 Male





11W1 Male/Female





627 COMBO ASSEMBLY SW REFERENCE NO .: DRAWN: C.B DATE: JAN. 01/2019 CHECKED: DATE: SCALE: N.T.S SHEET 3 OF 4 627-17W5624-4ND ISSUE DRAWING NUMBER:

627-17W5624-4ND

PART NUMBER:



 TOLERANCE
 THIS IS A C.A.D. GENERATED DRAWING

 UNLESS OTHERWISE
 DO NOT MAKE MANUAL REVISIONS TO MASTER.

 .X
 ±0.25



25W3 Female

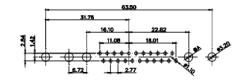
36W4 Female





25W3 Male

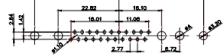




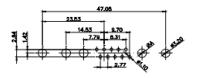
47.06 9.70 - 14.51 3 3 3 2 6 1 - 14.51







13W3 Male





51.00 20.70 13.72 16.82 5.74 19.24 5.74 19.24 5.74

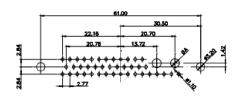


30.50 20.70 16.62 13.72 15.24 8.74 15.24 8.74 2.77 2.77 2.77 2.77

13W6 Male



43W2 Male

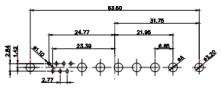




.XX ±0.13 .XXX ±0.05

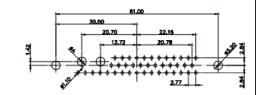
9W4 Female

13W3 Female





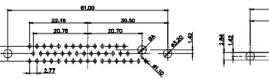
47W1 Female



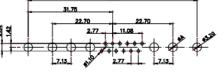
17W5 Male

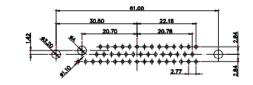


47W1 Male



17W5 Female





	COMBINATION D-SUB		SW REFERENCE NO.: 627 COMBO ASSEMBLY		
			DRAWN: C.B	DATE: JAN. 01/201	19
			CHECKED:	DATE:	
Y CONFORMS TO		THESE DRAWINGS AND SPECIFICATIONS ARE THE PROPERTY OF EDAC INC.,AND	SCALE: N.T.S	SHEET 4 OF	4
NION DIRECTIVES DHS COMPLIANCY. TO QUALITY & SERVICE	SHALL NOT BE REPRODUCED, OR COPIED OR USED AS THE BASIS FOR THE	DRAWING NUMBER: 627-17W5624-4ND		ISSUE	
	YOUR CONNECTION TO QUALITY & SERVICE	MANUFACTURE OR SALE OF APPARATUS WITHOUT WRITTEN PERMISSION.	PART NUMBER: 627-17W	5624-4ND	1



THIS SERIES FULLY CONFORMS TO THE EUROPEAN UNION DIRECTIVES 2011/65/EU FOR RoHS COMPLIANCY.