

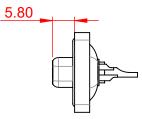
TOLERANCE UNLESS OTHERWISE SPECIFIED DO NOT MAKE MANUAL REVISIONS TO MASTER.

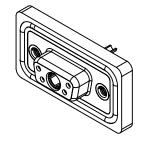


ISSUE NUMBER

ORIGINAL

(1)





NOTES:

MATERIAL:

.X ±0.25

.XX ±0.13 .XXX ±0.05

HOUSING: THERMOPLASTIC POLYESTER, UL94V-0 SHELL: STEEL, NICKEL PLATED CONTACT: COPPER ALLOY, GOLD FLASH PLATING

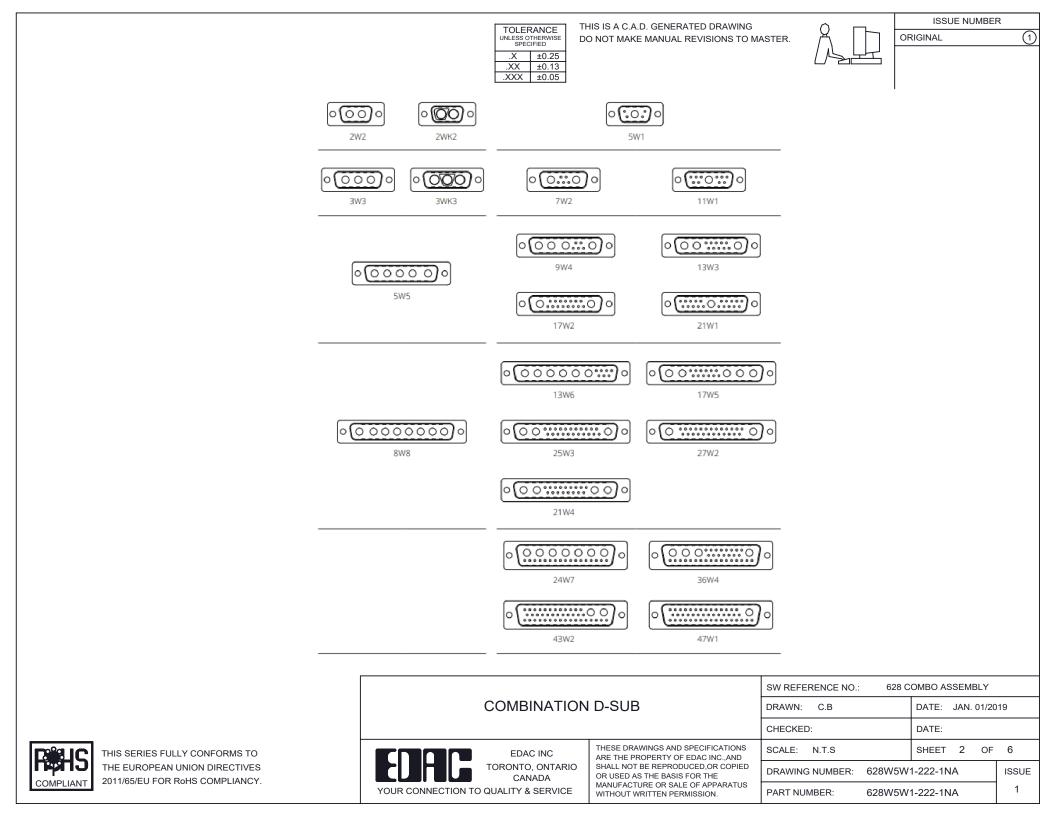
OPERATING TEMPERATURE: -55°C ~ 125°C

SIGNAL CONTACT CURRENT RATING: 5A PER CONTACT SIGNAL CONTACT RESISTANCE:  $10m\Omega$  MAX. INSULATOR RESISTANCE:  $5000M\Omega$  min. DIELECTRIC WITHSTANDING VOLTAGE: 1000V AC rms

| COMBINATION D-SUB  |  | SW REFERENCE NO.: 628 COMBO ASSEMBLY |                  |       |  |
|--|--|--------------------------------------|------------------|-------|--|
|  |  | DRAWN: C.B                           | DATE: JAN. 01/20 | 19    |  |
|  |  |                                      | DATE:            |       |  |
| EDAG INC<br>TORONTO, ONTARIO<br>CANADA<br>YOUR CONNECTION TO QUALITY & SERVICE | THESE DRAWINGS AND SPECIFICATIONS<br>ARE THE PROPERTY OF EDAC INC.,AND<br>SHALL NOT BE REPRODUCED,OR COPIED<br>OR USED AS THE BASIS FOR THE<br>MANUFACTURE OR SALE OF APPARATUS<br>WITHOUT WRITTEN PERMISSION. | SCALE: (IN C.A.D. 1:1)               | SHEET 1 OF       | 4     |  |
|  |  | DRAWING NUMBER: 628W5W               | 1-222-1NA        | ISSUE |  |
|  |  | PART NUMBER: 628W5W                  | 1-222-1NA        | 1     |  |



THIS SERIES FULLY CONFORMS TO THE EUROPEAN UNION DIRECTIVES 2011/65/EU FOR RoHS COMPLIANCY.



**ISSUE NUMBER** THIS IS A C.A.D. GENERATED DRAWING TOLERANCE UNLESS OTHERWISE SPECIFIED DO NOT MAKE MANUAL REVISIONS TO MASTER. .X ±0.25 .XX ±0.13 .XXX ±0.05





3W3 / 3WK3

5W1 Male/Female

7W2 Male/Female





 $\overline{(1)}$ 

21W4 Male/Female



27W2 Male/Female



21W1 Male/Female

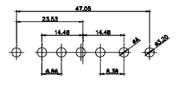
16.6

| COMBINATION D-SUB  |  | SW REFERENCE NO.: 628 COMBO ASSEMBLY |                  |       |  |
|--|--|--------------------------------------|------------------|-------|--|
|  |  | DRAWN: C.B                           | DATE: JAN. 01/20 | )19   |  |
|  |  | CHECKED:                             | DATE:            |       |  |
| EDAC INC<br>TORONTO, ONTARIO<br>CANADA<br>YOUR CONNECTION TO QUALITY & SERVICE | THESE DRAWINGS AND SPECIFICATIONS<br>ARE THE PROPERTY OF EDAC INC.,AND<br>SHALL NOT BE REPRODUCED,OR COPIED<br>OR USED AS THE BASIS FOR THE<br>MANUFACTURE OR SALE OF APPARATUS<br>WITHOUT WRITTEN PERMISSION. | SCALE: N.T.S                         | SHEET 3 OF       | 4     |  |
|  |  | DRAWING NUMBER: 628W5                | W1-222-1NA       | ISSUE |  |
|  |  | PART NUMBER: 628W5                   | W1-222-1NA       | 1     |  |

5W5 Male

5W5 Female

COMPLIANT

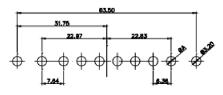


47.05

23.53

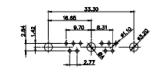
8W8 Male

8W8 Female





11W1 Male/Female

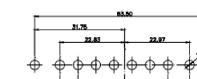


17W2 Male/Female

CURRENT RATING / ØA 10A / 2.2 20A / 3.3 30A / 3.7 40A / 4.2



THIS SERIES FULLY CONFORMS TO THE EUROPEAN UNION DIRECTIVES 2011/65/EU FOR RoHS COMPLIANCY.





THIS IS A C.A.D. GENERATED DRAWING TOLERANCE UNLESS OTHERWISE SPECIFIED DO NOT MAKE MANUAL REVISIONS TO MASTER. .X ±0.25







25W3 Male

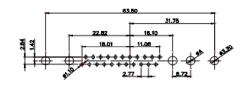








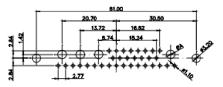
36W4 Female



13W3 Male











13W6 Male



43W2 Male





17W5 Female

.XX

±0.13 .XXX ±0.05

9W4 Female

13W3 Female



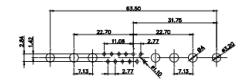


47W1 Female

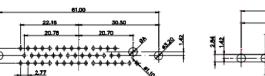


17W5 Male

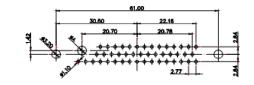
COMPLIANT











|   |  |  | SW REFERENCE NO.: 628 COMBO ASSEMBLY |            |       |
|---|--|--|--------------------------------------|------------|-------|
|   | COMBINATION  | DRAWN: C.B   | DATE: JAN. 01/20                     | 19         |       |
|   |  |  | CHECKED:                             | DATE:      |       |
| THIS SERIES FULLY CONFORMS TO<br>THE EUROPEAN UNION DIRECTIVES<br>2011/65/EU FOR RoHS COMPLIANCY. | EDAC INC<br>TORONTO, ONTARIO<br>CANADA<br>YOUR CONNECTION TO QUALITY & SERVICE | THESE DRAWINGS AND SPECIFICATIONS<br>ARE THE PROPERTY OF EDAC INC.,AND<br>SHALL NOT BE REPRODUCED,OR COPIED<br>OR USED AS THE BASIS FOR THE<br>MANUFACTURE OR SALE OF APPARATUS<br>WITHOUT WRITTEN PERMISSION. | SCALE: N.T.S                         | SHEET 4 OF | 4     |
|   |  |  | DRAWING NUMBER: 628W5W1-222-1NA      |            | ISSUE |
|   |  |  | PART NUMBER: 628W5W                  | 1-222-1NA  | 1     |