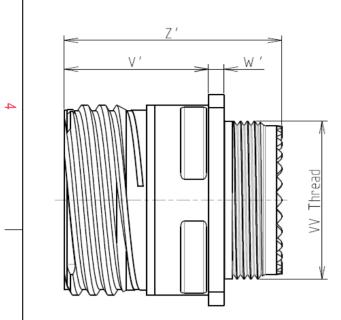

т	۵	н <b>п</b>	m	C C







LAYOUT SHOWN AS

Keying Shown as example

## CHARACTERISTICS

ယ

 $\sim$ 

-Mass

BASIC SERIES:

SHELL SIZE : 21

Н

SHELL TYPE : Square Flange Receptacle

CONTACT TYPE : Standard Crimp Contact

PLATING : J = Olive drab Cadmium

-Standard : Based on MIL-DTL-38999 Series III

1	-Shell Material	: Composite		
	-Shell Plating	: Olive drab Cadmium		
	-Insulator	: Thermoplastic		
	-Contacts	: Copper Alloy		
	-Seals & Grommet	: Silicon Elastomer		
	-Contact Plating	: Gold over copper Alloy 0.8µm minimum		
	-Durability	: 500 Mating cycles		
	-Delivered with Souriau contacts and Accessories			
	-Temperature Range	: -65°C to +175°C		
	-Salt Spray	: 2000 hours		

: 59.5 g ± 10%

8D 0

G

21

J

75

S

F

Е

Connector dimension					
Dim	Nominal				
Р	3.25±0.2				
РР	4.93±0.2				
R1	31.75				
R2	29.36				
S	39.7±0.3				
V	18.7+1.4/-0				
W'	2.1/4.35				
Ζ'	32 Max				
VV THREAD	M31x1-6g				


ORIENTATION : E

CONTACT LAYOUT : 21-75

CONTACT TYPE : SOCKET(500 Matings)

Е

SOURIAU shall not be liable for a due to a use of the Products the Specifications issued by either (professional recommend



any non-conformity or damage which does not comply with	4
any non-conformity or damage swhich does not comply with	4
any non-conformity or damage which does not comply with	_
any non-conformity or damage which does not comply with or of the Parties or by a third party	3
Adation, technical notice.)	2
MOD N°	_
This document is the property of	
J.COM it must not be reproduced or communicated without permission	1
it must not be reproduced or communicated without permission   VUDRG N° SHEET	1
it must not be reproduced or communicated without permission	1

