Mounting Option
.128 (3.25) Dia. Mounting Holes

Contact Detail

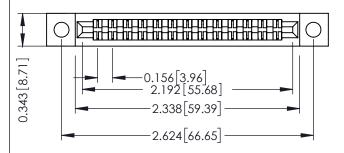
Extender Board Bend (Code 420 Contacts)
.156 [3.96] Contact Spacing x .200 [5.08] Row Spacing

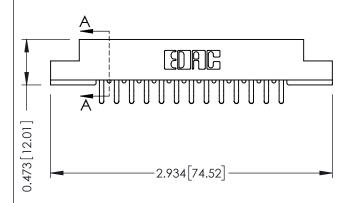
THIS IS A C.A.D. GENERATED DRAWING DO NOT MAKE MANUAL REVISIONS TO MAS

ER.

ISSUE NUMBER

ORIGINAL

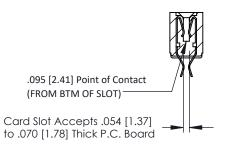




See Accompanying Pages for:

- Contact Bend Details
- Mounting Options

SECTION A-A



J.LEE

307 / 357 Card Edge Connector Part Number: 357-026-456-202			
	EDAC	INC	THESE DRAWINGS AND SP ARE THE PROPERTY OF E

EDAC INC
TORONTO, ONTARIO
CANADA

YOUR CONNECTION TO QUALITY & SERVICE

THESE DRAWINGS AND SPECIFICATIONS
ARE THE PROPERTY OF EDAC INC.,AND
SHALL NOT BE REPRODUCED,OR COPIE
OR USED AS THE BASIS FOR THE
MANUFACTURE OR SALE OF APPARATUS
WITHOUT WRITTEN PERMISSION

SCALE: NTS SHEET 1 OF 3

DRAWING NUMBER

307 Assembly 1 SSUE

307 ENG MASTER

DATE: AUG. 11/09



