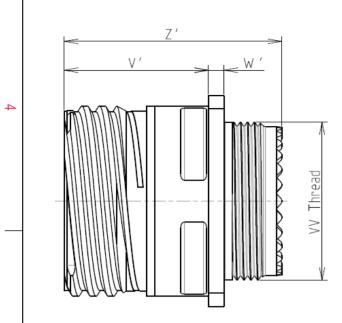
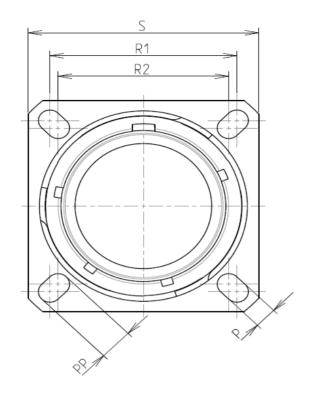
	0	I - TI	. m		
				_	







LAYOUT SHOWN AS

Keying Shown as example

CHARACTERISTICS

BASIC SERIES:

SHELL SIZE : 17

PLATING : M = Nickel

Н

SHELL TYPE : Square Flange Receptacle

CONTACT TYPE : Standard Crimp Contact

ω

-Standard : Based on MIL-DTL-38999 Series III

/	-Shell Material	: Composite			
	-Shell Plating	: Nickel			
	-Insulator	: Thermoplastic			
	-Contacts	: Copper Alloy			
	-Seals & Grommet	: Silicon Elastomer			
2	-Contact Plating	: Gold over copper Alloy 0.8µm minimum			
	-Durability	: 500 Mating cycles			
	-Delivered with Souriau contacts and Accessories				
	-Temperature Range	: -65°C to +200°C			
	-Salt Spray	: 2000 hours			
	-Mass	: 30.1 g ± 10%			

8D 0

G

17

Μ

08

S

F

D

Dim	Nominal
Р	3.25±0.2
PP	4.93±0.2
R1	26.97
R2	24.61
S	33.3±0.3
V'	19.5+1.4/-0
W'	2.1/3.65
Ζ'	32 Max
VV THREAD	M25x1-6g

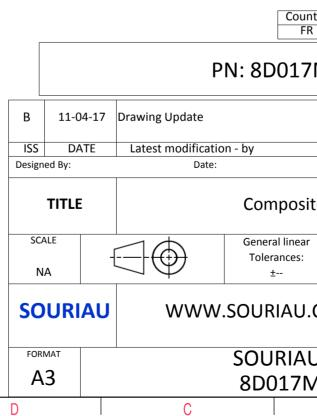
ORIENTATION : D

CONTACT LAYOUT : 17-08

CONTACT TYPE : SOCKET(500 Matings)

Е

SOURIAU shall not be liable for due to a use of the Products the Specifications issued by either (professional recommend



	σ		A		
	R				4
S EXA	AMPLE				3
whice er of t idatio	non-conformit ch does not co he Parties or b on, technical no Jurisd	mply with by a third part			2
		CUSTOME	R DRAWING	MOD N°	
ite	ite Receptacle 8D series				
ar			PROJECT		1
	This document is the property of				
I.CC	ואנ		t not be reproduc icated without pe		
	DRG N°			SHEET	
MO	08SD-C		٨	1/2	J
	В		A		

		G	г	m		0	
		Contact Layout				F	Panel Cutor
4	-х ($ \begin{array}{c} & \overset{+ Y}{\bigoplus} \\ & & \overset{+ Y}{\bigoplus} \\ & & & & & \\ & & & \\ & & & & & \\ & & & & \\ & & & & \\ & & & & \\ & & & & \\ & & & & & \\ & & $			Ter -	SQUARE FLANGE RECEPTACLE (TYPE 0) REAR MOUNTING	
	Conta position A B C C	Contacts (Insert arrangement 17-8) act Location X-axis Y-axis (mm) (mm) +.000 (0.00) +.236 (5.99) +.128 (3.25) +.096 (2.18) +.230 (5.84) 078 (1.98) +.094 (2.39) 216 (5.49)				Max. thickness panel for receptacle: Ty	_ØT ype 0: front mot
ω	size no. cor					Dim ØA ØAA R1 ØT	
						SOURIAU shall not be li due to a use of the P the Specifications issued (professional rec	Products wl by either o
N						PN: 8	Countr FR D017
_					B 11-04-1 ISS DATE Designed By:	.7 Drawing Update Latest modification - by Date:	
-					TITLE SCALE NA	Gene	eral linear lerances: ±
					SOURIA		
					FORMAT A3		URIAU 0017M
	Н	G	F	E	D	C	

