## IEC Appliance Inlet C8 with Line Switch 1-pole



CMF1 IEC connector C8 with line switch 1-pole **PCB** Mounting

С8



70° C

### **Description**

- Panel mount :
- Screw-on mounting on PCB, from top or bottom
- 2 Functions:
- Appliance Inlet Protection class II, Line Switch 1-pole
- For PCB mounting

#### See below:

## **Approvals and Compliances**

## **Characteristics**

- Easy mounting with center bolt and snapper or srewed on PCB or housing
- Electrical connection done on the PCB
- Bi-positioning of the switch from left or right side, Standard CMF with switch on right side
- With or without rear-side insulation cover
- Suitable for use in equipment according to IEC/UL 60950

### Other versions on request

- Line switch with other rocker marking
- Line switch on left of inlet

### References

Alternative: polarized version or protection class I CMF2, CMF5; CMF3, CMF6

# Weblinks

pdf data sheet, html datasheet, General Product Information, Distributor-Stock-Check, Accessories, Detailed request for product

Technical Data	
Ratings IEC	2.5 A / 250 VAC; 50 Hz
Ratings UL/CSA	2.5 A / 250 VAC; 60 Hz
	7A / 125 VAC; 60Hz
Dielectric Strength	> 2.3 kVAC between L-N
	> 2.8 kVAC between L/N-PE
	(1 min/50 Hz)
Allowable Operation Tempe-	-25 °C to 70 °C
rature	
IP-Protection	from front side IP40 acc. to IEC 60529
Insulation cover	Suitable for appliances with protection
	class II acc. to IEC 61140
Terminal	PCB 1.6 mm
Material: Housing	Thermoplastic, black, UL 94V-0

appliance inlet/-outlet	C8 acc. to IEC 60320-1,		
	UL 60320-1, CSA C22.2 no. 60320-1		
	(for cold conditions) pin-temperature 70		
	°C, 2.5 A, Protection Class II		
Line Switch	Rocker switch 1-pole, non-illuminated,		
	acc. to IEC 61058-1		
	Technical Details		

## **Approvals and Compliances**

Detailed information on product approvals, code requirements, usage instructions and detailed test conditions can be looked up in Details about

SCHURTER products are designed for use in industrial environments. They have approvals from independent testing bodies according to national and international standards. Products with specific characteristics and requirements such as required in the automotive sector according to IATF 16949, medical technology according to ISO 13485 or in the aerospace industry can be offered exclusively with customer-specific, individual agreements by SCHURTER.

# **Approvals**

The approval mark is used by the testing authorities to certify compliance with the safety requirements placed on electronic products. Approval Reference Type: CMF

Approval Logo	Certificates	Certification Body	Description
ĹŊE	VDE Approvals	VDE	VDE Certificate Number: 40018468
c <b>Al</b> °us	UL Approvals	UL	UL File Number: E96454
<b>(W)</b>	CCC Approvals	CCC	CCC Certificate Number: 2007010204227779
<b>(W</b> )	CCC Approvals	CCC	CCC Certificate Number: 2007010204227779

### **Product standards**

Product standards that are referenced

Organization	Design	Standard	Description
<u>IEC</u>	Designed according to	IEC 60320-1	Appliance couplers for household and similar general purposes
<u>IEC</u>	Designed according to	IEC 61058-1	Switches for appliances. Part 1. General requirements
(UL)	Designed according to	UL 60320-1	Standard for Attachment Plugs and Receptacles
GSA Group	Designed according to	CSA C22.2 no. 60320-1	General Use Receptacles, Attachment Plugs, and Similar Wiring Devices

# **Application standards**

Application standards where the product can be used

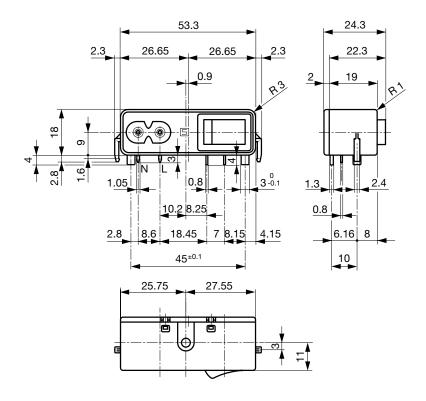
Organization	Design	Standard	Description
<u>IEC</u>	Designed for applications acc.	IEC/UL 60950	IEC 60950-1 includes the basic requirements for the safety of information technology equipment. $ \\$

## Compliances

The product complies with following Guide Lines

Identification	Details	Initiator	Description
C€	CE declaration of conformity	SCHURTER AG	The CE marking declares that the product complies with the applicable requirements laid down in the harmonisation of Community legislation on its affixing in accordance with EU Regulation 765/2008.
ROHS	RoHS	SCHURTER AG	Directive RoHS 2011/65/EU, Amendment (EU) 2015/836
<b>©</b>	China RoHS	SCHURTER AG	The law SJ / T 11363-2006 (China RoHS) has been in force since 1 March 2007. It is similar to the EU directive RoHS.
REACH	REACH	SCHURTER AG	On 1 June 2007, Regulation (EC) No 1907/2006 on the Registration, Evaluation, Authorization and Restriction of Chemicals 1 (abbreviated as "REACH") entered into force.

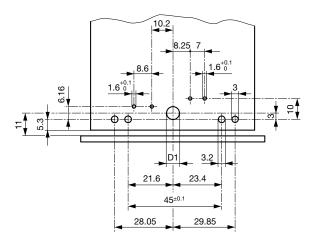
# Dimensions [mm]



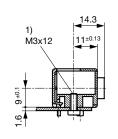
With insulation cover

The size of the mounting cut-out can be selected as required.

Drilling Diagram / CMF1 and CMF2

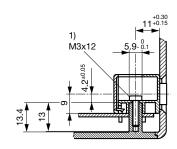


Fixation on PCB or housing from below



1) self tapping screw

Fixation on PCB or housing from above



1) self tapping screw

# D1 = 6.2 mm mounting from above

D1 = 3.6 mm mounting from below

# **All Variants**

Connectors	Mounting side	Cover	Ground terminal	Ground terminal direction	Order Number
C8	from below	with cover		-	CMF1.1131.12
C8	from below	without cover		-	CMF1.1031.12
C8	from top	with cover		-	CMF1.1111.12
C8	from top	without cover		-	CMF1.1011.12

Most Popular.

Availability for all products can be searched real-time:https://www.schurter.com/en/Stock-Check/Stock-Check-SCHURTER

Packaging unit 50 Pcs