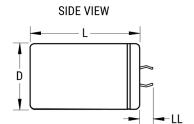


ELG, Aluminum Electrolytic, 120 uF, 20%, 500 VDC, -25/+105°C

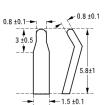


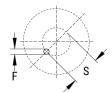


PCB LAYOUT

TERMINAL

TERMINAL DETAIL





Click here for the 3D model.

| Dimensions | |
|------------|----------------|
| D | 30mm +1mm |
| L | 30mm +2mm |
| S | 10mm +/-0.5mm |
| LL | 5.8mm +/-1mm |
| F | 1.5mm +/-0.1mm |

Packaging Specifications Packaging Bulk, Bag Packaging Quantity 200

| General Information | |
|---------------------|--------------------------------|
| Series | ELG |
| Dielectric | Aluminum Electrolytic |
| Description | Snap-In, Aluminum Electrolytic |
| RoHS | Yes |
| Lead | 2 Pin |
| AEC-Q200 | No |

| Specifications | | |
|-------------------------|--------------------------|--|
| Capacitance | 120 uF | |
| Capacitance Tolerance | 20% | |
| Voltage DC | 500 VDC, 550 VDC (Surge) | |
| Temperature Range | -25/+105°C | |
| Rated Temperature | 105°C | |
| Life | 2000 Hrs | |
| Dissipation Factor | 25% 120Hz 20C | |
| Ripple Current | 0.91 Amps (120Hz 105C) | |
| Leakage Current | 1.2 mA (5min 20°C) | |
| Impedance Ratio at -25C | 8 | |

Statements of suitability for certain applications are based on our knowledge of typical operating conditions for such applications, but are not intended to constitute - and we specifically disclaim - any warranty concerning suitability for a specific customer application or use. This Information is intended for use only by customers who have the requisite experience and capability to determine the correct products for their application. Any technical advice inferred from this Information or otherwise provided by us with reference to the use of our products is given gratis, and we assume no obligation or liability for the advice given or results obtained.