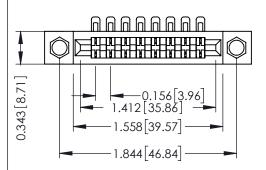
Mounting Option
.156 (3.96) Dia. Mounting Holes

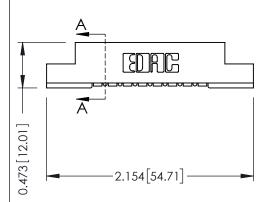
Contact Detail

90 Degree Bend (Code 401 Contacts) .156 [3.96] Contact Spacing x .200 [5.08] Row Spacing THIS IS A C.A.D. GENERATED DRAWING DO NOT MAKE MANUAL REVISIONS TO MASTER.



ORIGINAL (1)





See Accompanying Pages for:

- Contact Bend Details
- Mounting Options

SECTION A-A

307 ENG MASTER

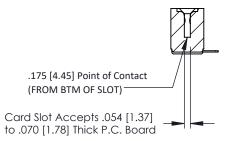
OF 3

ISSUE

DATE: AUG. 11/09

DATE:

SHEET 1



ACAD REFERENCE NO.

NTS

DRAWING NUMBER

J.LEE

307 Assembly

DRAWN:

SCALE:

CHECKED:

307 / 357 Card Edge Connector		L
Part Number: 357-008-454-104		L
337-000-434-1		
EDAC INC	THESE DRAWINGS AND SPECIFICATIONS	
TORONTO, ONTARIO	SHALL NOT BE REPRODUCED, OR COPIED	Γ
CANADA	OR USED AS THE BASIS FOR THE MANUFACTURE OR SALE OF APPARATUS	
	357-008-454-1 EDAC INC TORONTO, ONTARIO	357-008-454-104 EDAC INC TORONTO, ONTARIO CANADA THESE DRAWINGS AND SPECIFICATIONS ARE THE PROPERTY OF EDAC INC., AND SHALL NOT BE REPRODUCED, OR COPIED OR USED AS THE BASIS FOR THE

WITHOUT WRITTEN PERMISSION.

YOUR CONNECTION TO QUALITY & SERVICE



