Mounting Option .128 (3.25) Dia. Mounting Holes **Contact Detail**

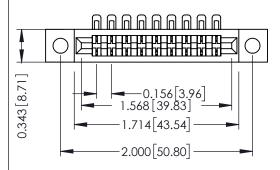
90 Degree Bend (Code 401 Contacts)

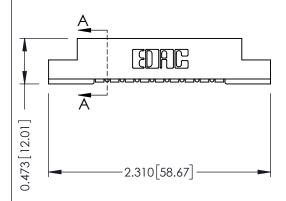
.156 [3.96] Contact Spacing x .200 [5.08] Row Spacing

THIS IS A C.A.D. GENERATED DRAWING DO NOT MAKE MANUAL REVISIONS TO MASTER.



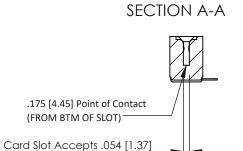
ISSUE NUMBER ORIGINAL





See Accompanying Pages for:

- **Contact Bend Details**
- **Mounting Options**



to .070 [1.78] Thick P.C. Board

307 / 357 Card Edge Connector Part Number: 357-009-454-102

EDAC INC TORONTO, ONTARIO CANADA YOUR CONNECTION TO QUALITY & SERVICE

THESE DRAWINGS AND SPECIFICATIONS ARE THE PROPERTY OF EDAC INC.,AND SHALL NOT BE REPRODUCED, OR COPIED OR USED AS THE BASIS FOR THE MANUFACTURE OR SALE OF APPARATUS WITHOUT WRITTEN PERMISSION.

ACAD REFERENCE NO. 307 ENG MASTER DRAWN: J.LEE DATE: AUG. 11/09 CHECKED: DATE: OF 3 SCALE: SHEET DRAWING NUMBER **ISSUE** 307 Assembly



