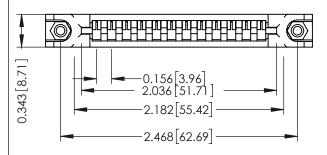
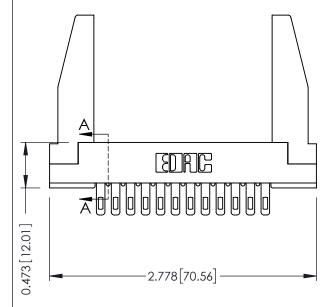
Mounting Option In-Line Card Guides **Contact Detail**

Wire Hole .087x.013(2.21x0.33) - Tail LG=.282(7.16) .156 [3.96] Contact Spacing x .200 [5.08] Row Spacing

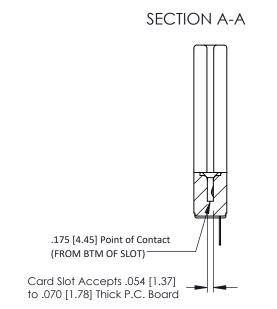






See Accompanying Pages for:

- **Contact Bend Details**
- **Mounting Options**



ACAD REFERENCE NO.

307 / 357 Card Edge Connector Part Number: 357-012-505-178				
		EDAC INC TORONTO, ONTARIO	THESE DRAWINGS AND SPECIFICATION: ARE THE PROPERTY OF EDAC INC.,AN SHALL NOT BE REPRODUCED,OR COP OR USED AS THE BASIS FOR THE	

YOUR CONNECTION TO QUALITY & SERVICE WITHOUT WRITTEN PERMISSION.

DRAWN: J.LEE	DATE: AU	G. 11/09
CHECKED:	DATE:	
SCALE: NTS	SHEET	1 OF 3
DRAWING NUMBER		ISSUE
307 Assembly		1
	CHECKED: SCALE: NTS DRAWING NUMBER	CHECKED: DATE: SCALE: NTS SHEET DRAWING NUMBER

307 ENG MASTER



