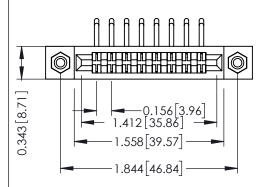
Mounting Option
#4-40 Unified Threaded Inserts

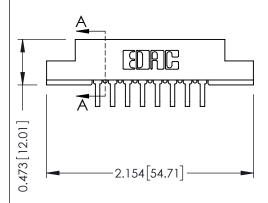
Contact Detail

90 Degree Bend (Code 522 and 540 Contacts) .156 [3.96] Contact Spacing x .200 [5.08] Row Spacing THIS IS A C.A.D. GENERATED DRAWING DO NOT MAKE MANUAL REVISIONS TO MAS

ORIGINAL

R





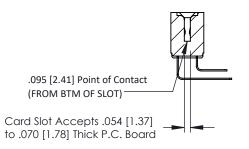
See Accompanying Pages for:

- Contact Bend Details
- Mounting Options

SECTION A-A

307 ENG MASTER
DATE: AUG. 11/09

SHEET 1 OF 3



J.LEE

307 Assembly

NTS

307 / 357 Card Edge Connector Part Number: 357-016-559-208			A(
			DF
			С
	EDAC INC	THESE DRAWINGS AND SPECIFICATIONS ARE THE PROPERTY OF EDAC INCAND	S
	TORONTO, ONTARIO CANADA	SHALL NOT BE REPRODUCED, OR COPIE OR USED AS THE BASIS FOR APPARATUS	DF

YOUR CONNECTION TO QUALITY & SERVICE WITHOUT WRITTEN PERMISSION.



