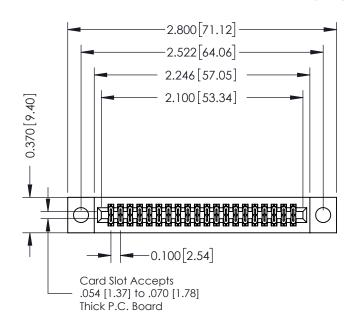
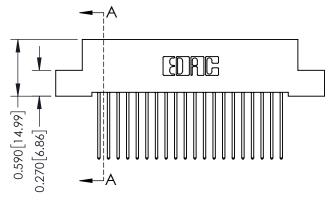
## **Mounting Option**

04-.156 (3.96) Dia. Mounting Holes

## **Contact Detail**

542-Wire Wrap .025 Sq.(0.64 Sq.) - Tail LG=.655(16.64) .100 [2.54] Contact Spacing x .200 [5.08] Row Spacing





## 342 / 392 Card Edge Connector Part Number: 392-040-542-204

YOUR CONNECTION TO QUALITY & SERVICE

	OTTEOTILE.		D711 E.			
	SCALE:	NTS	SHEET	1 OF 3		
)	DRAWING	NUMBER		ISSUE		
	3	42 Assembly		1		

J.LEE

**SECTION A-A** 

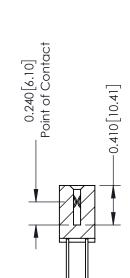
DATE

342 ENG MASTER

DATE: OCT. 06/09

<ul> <li>Contact Bend Details</li> </ul>	See A	Accompanying Pages for:
	•	<b>Contact Bend Details</b>

**Mounting Options** 



THIS IS A C.A.D. GENERATED DRAWING DO NOT MAKE MANUAL REVISIONS TO MASTER. ISSUE NUMBER

ORIGINAL

1



342 / 392 Series Card Edge Connector Contact Bend Detail			ACAD REFERENCE NO. 342 ENG MASTER			
			J.LEE	DATE: OCT. 06/09		
Confider bend beidii		CHECKED:		DATE:		
EDAC INC			NTS	SHEET :	2 OF 3	
TORONTO, ONTARIO	January January Be Kerkobooeb,ok oon k	DRAWING	NUMBER		ISSUE	
YOUR CONNECTION TO QUALITY & SERVICE	MANUFACTURE OR SALE OF APPARATUS	3	42 Assembly		1	

THIS IS A C.A.D. GENERATED DRAWING DO NOT MAKE MANUAL REVISIONS TO MASTER



ISSUE NUMBER

ORIGINAL

1



342 / 392 Card Edge Conne	ACAD REFERENCE NO. 342 ENG MASTER			
Mounting Options	DRAWN: J.LEE	DATE: <b>OCT. 06/09</b>		
Moorning Ophons		CHECKED:	DATE:	
EDAC INC			SHEET :	3 OF 3
TORONTO, ONTARIO	OR USED AS THE BASIS FOR THE MANUFACTURE OR SALE OF APPARATUS	DRAWING NUMBER	•	ISSUE
YOUR CONNECTION TO QUALITY & SERVICE		342 Assembly		1