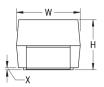


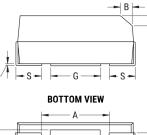
## T493X337K010CH632A

T493 Space, Tantalum, MnO2 Tantalum, Space, 330 uF, 10%, 10 VDC, SMD, MnO2, Molded, Aerospace, C (0.01%/1000 Hrs), 100 mOhms, 7343, Height Max = 4.3mm

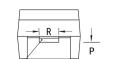
CATHODE (-) END VIEW

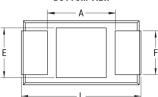


ANODE (+) END VIEW



SIDE VIEW





| Termination cutout |  |
|--------------------|--|
| at KEMET's option, |  |
| either end         |  |

Click here for the 3D model.

| Dimensions |                 |
|------------|-----------------|
| Footprint  | 7343            |
| L          | 7.3mm +/-0.3mm  |
| W          | 4.3mm +/-0.3mm  |
| Н          | 4mm +/-0.3mm    |
| Т          | 0.13mm REF      |
| S          | 1.3mm +/-0.3mm  |
| F          | 2.4mm +/-0.1mm  |
| А          | 3.8mm MIN       |
| В          | 0.5mm +/-0.15mm |
| E          | 3.5mm REF       |
| G          | 3.5mm REF       |
| Р          | 1.7mm REF       |
| R          | 1mm REF         |
| Х          | 0.1mm +/-0.1mm  |
|            |                 |

т

| Packaging Specifications |            |
|--------------------------|------------|
| Packaging                | T&R, 178mm |
| Packaging Quantity       | 500        |

| General Informatio  | n  |
|---------------------|--|
| Series              | T493 Space   |
| Dielectric          | MnO2 Tantalum  |
| Style               | SMD Chip   |
| Description         | SMD, MnO2, Molded, Aerospace   |
| Features            | Aerospace  |
| RoHS                | No   |
| Prop 65             | A WARNING: Cancer and reproductive harm - http://www.p65warnings.ca.gov. |
| SCIP Number         | 1dd2e1b8-26dd-4d52-927c-6f9d519011aa                                     |
| Termination         | Solder Coated  |
| AEC-Q200            | No   |
| Component<br>Weight | 654.04 mg  |

| Specifications             |  |
|----------------------------|--|
| Capacitance                | 330 uF   |
| Capacitance<br>Tolerance   | 10%  |
| Voltage DC                 | 10 VDC (85C), 6.7 VDC (125C)   |
| Temperature<br>Range       | -55/+125°C   |
| Rated<br>Temperature       | 85°C   |
| <b>Dissipation Factor</b>  | 10% 120Hz 25C  |
| Failure Rate               | C (0.01%/1000 Hrs)   |
| Resistance                 | 0.1 Ohms (100kHz 25C)  |
| Ripple Current             | 1285 mA (rms, 100kHz 25C)  |
| Leakage Current            | 33 uA (5min 25°C)  |
| Testing and<br>Reliability | 10 Cycles Surge Testing At -55C And +85C After<br>Weibull; Additinoal Testing Option A |

Statements of suitability for certain applications are based on our knowledge of typical operating conditions for such applications, but are not intended to constitute - and we specifically disclaim - any warranty concerning suitability for a specific customer application or use. This Information is intended for use only by customers who have the requisite experience and capability to determine the correct products for their application. Any technical advice inferred from this Information or otherwise provided by us with reference to the use of our products is given gratis, and we assume no obligation or liability for the advice given or results obtained.