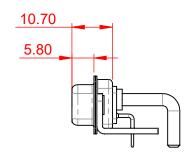




THIS IS A C.A.D. GENERATED DRAWING DO NOT MAKE MANUAL REVISIONS TO MASTER.



ISSUE NUMBER ORIGINAL



NOTES:

MATERIAL:

**HOUSING:** THERMOPLASTIC POLYESTER, UL94V-0

SHELL: STEEL, NICKEL PLATED

**CONTACT:** COPPER ALLOY, 30µ GOLD PLATED

**OPERATING TEMPERATURE:** -55°C ~ 125°C

POWER/CO-AX CONTACT RATING: 30A (CURRENT)

(IF PRESENT)

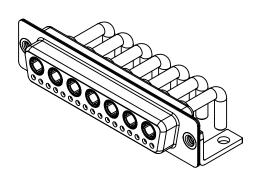
SIGNAL CONTACT CURRENT RATING: 5A PER CONTACT

SIGNAL CONTACT RESISTANCE:  $10m\Omega$  MAX.

**INSULATOR RESISTANCE:**  $5000M\Omega$  min.

**DIELECTRIC** 

WITHSTANDING VOLTAGE: 1000V AC rms



## **COMBINATION D-SUB**



EDAC INC TORONTO, ONTARIO CANADA

THESE DRAWINGS AND SPECIFICATIONS ARE THE PROPERTY OF EDAC INC., AND SHALL NOT BE REPRODUCED, OR COPIED OR USED AS THE BASIS FOR THE MANUFACTURE OR SALE OF APPARATUS WITHOUT WRITTEN PERMISSION.

|   | SW REFERENCE NO.: 630 C         | IO.: 630 COMBO ASSEMBLY |  |  |  |
|---|---------------------------------|-------------------------|--|--|--|
|   | DRAWN: C.B                      | DATE: JAN. 01/2019      |  |  |  |
|   | CHECKED:                        | DATE:                   |  |  |  |
|   | SCALE: (IN C.A.D. 1:1)          | SHEET 1 OF 2            |  |  |  |
| ĺ | DRAWING NUMBER: 630-24W7650-3N4 |                         |  |  |  |

630-24W7650-3N4

PART NUMBER:

THIS SERIES FULLY CONFORMS TO THE EUROPEAN UNION DIRECTIVES 2011/65/EU FOR RoHS COMPLIANCY.

20.33

TOLERANCE UNLESS OTHERWISE SPECIFIED

.X ±0.25 .XX ±0.13 .XXX ±0.05

THIS IS A C.A.D. GENERATED DRAWING DO NOT MAKE MANUAL REVISIONS TO MASTER.



ISSUE NUMBER (1) **ORIGINAL** 

00 2W2





5W1

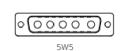
00000 3W3







11W1







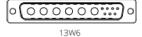
13W3





17W2

21W1





17W5








00\*\*\*\*\*\*\*00

21W4











47W1

## **COMBINATION D-SUB**



THESE DRAWINGS AND SPECIFICATIONS ARE THE PROPERTY OF EDAC INC..AND SHALL NOT BE REPRODUCED, OR COPIED OR USED AS THE BASIS FOR THE MANUFACTURE OR SALE OF APPARATUS WITHOUT WRITTEN PERMISSION.

|   | DRAWN: C.B                      |  | DATE: JAN. 01/2019 |   |       |   |
|---|---------------------------------|--|--------------------|---|-------|---|
|   | CHECKED:                        |  | DATE:              |   |       |   |
|   | SCALE: N.T.S                    |  | SHEET              | 2 | OF    | 2 |
| ) | DRAWING NUMBER: 630-24W7650-3N4 |  | 1                  |   | ISSUE |   |
| 6 | PART NUMBER: 630-24W7           |  | 7650-3N4           | 1 |       | 1 |

630 COMBO ASSEMBLY

SW REFERENCE NO.: