

PRODUCT DATASHEET FA10662_LXP-REC

LXP-REC

~35° x 25° rectangular beam optimized for CREE XP-E. 14.7 mm high assembly with installation tape.

TECHNICAL SPECIFICATIONS:

Dimensions Ø 21.6 mm Height 14.7 mm

Fastening tape
Colour black

Box size

Box weight 11.8 kg

Quantity in Box 2304 pcs

ROHS compliant yes

(1)

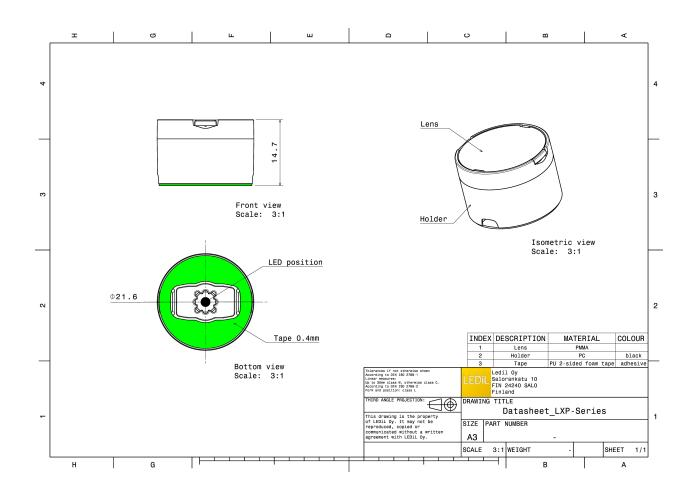


MATERIAL SPECIFICATIONS:

Component	Туре	Material	Colour
LR1-REC	Single lens	PMMA	clear
LXP-LH1-TAPE-BLK	Holder	PC	black
LEILA-TAPE	Tape	PU tape	black



PRODUCT DATASHEET FA10662_LXP-REC



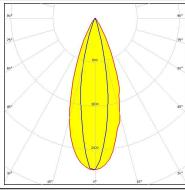
PRODUCT DATASHEET FA10662_LXP-REC

PHOTOMETRIC DATA (MEASURED):

CREE 💠

LED XP-E
FWHM 40.0 + 22.0°
Efficiency 82 %
Peak intensity 2.200 cd/lm
LEDs/each optic 1
Light colour White





CREE \$

Required components:

LED XP-G
FWHM 38.0 + 23.0°
Efficiency 84 %
Peak intensity cd/lm
LEDs/each optic 1
Light colour White
Required components:

CREE 💠


 LED
 XP-L HI

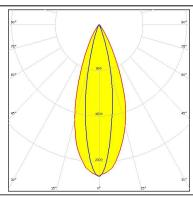
 FWHM
 39.0 + 21.0°

 Efficiency
 82 %

 Peak intensity
 2.700 cd/lm

LEDs/each optic 1 Light colour White Required components:







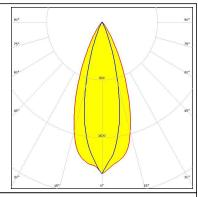
PRODUCT DATASHEET FA10662_LXP-REC

PHOTOMETRIC DATA (SIMULATED):



 $\begin{array}{lll} \text{LED} & \text{LUXEON V2} \\ \text{FWHM} & 42.0 + 27.0^{\circ} \\ \text{Efficiency} & 85 \% \\ \text{Peak intensity} & 2.100 \text{ cd/lm} \\ \end{array}$

LEDs/each optic 1
Light colour White
Required components:



SEOUL SEMICONDUCTOR

LED Z5

FWHM 38.0 + 23.0°

Efficiency %
Peak intensity cd/lm

LEDs/each optic 1 Light colour White Required components:



PRODUCT DATASHEET FA10662_LXP-REC

GENERAL INFORMATION:

NOTE: The typical beam angle will be changed by different color, chip size and chip position tolerance. The typical total beam angle is the full angle measured where the luminous intensity is half of the peak value.

MATERIALS:

As part of our continuous research and improvement processes, and to ensure the best possible quality and availability of our products, LEDiL reserves the right to change material grades without notice.

PRODUCT DATA USER AGREEMENT AND DISCLAIMER:

The measured data in the provided downloadable LEDiL Product Datasheets and Mechanical 2D-Drawings is rounded and provided as reference for planning. LEDiL Oy's optical specifications have been verified by conducting performance testing of the products in accordance with the company's quality system. The reported data are averaged results of multiple measurements with typical variation. LEDiL Oy reserves the right to without prior notification make changes and improvements to its products.

LEDiL Oy assumes neither warranty, nor guarantee nor any other liability of any kind for the contents and correctness of the provided data. The provided data has been generated with highest diligence but the provided data may in reality not represent the complete possible variation range of all intrinsic parameters. Therefore, in certain cases a deviation from the provided data could occur.

LEDiL Oy reserves the right to undertake technical changes of its products without further notification which could lead to changes in the provided data. LEDiL Oy assumes no liability of any kind for the possible deviation from any provided data or any other damage resulting from the usage of the provided data.

The user agrees to this disclaimer and user agreement with the download or usage of the provided files.

LEDIL Oy

Joensuunkatu 13 FI-24240 SALO Finland

LEDIL Inc.

228 West Page Street Suite D Sycamore IL 60178 USA

Local sales and technical support

www.ledil.com/ where_to_buy

Shipping locations

Salo, Finland Hong Kong, China

Distribution Partners

www.ledil.com/ where_to_buy