Push-in fittings NPQM

FESTO



Key features

Application



Choosing the right fitting is effortless. Festo offers the right solution for every connection. 1000 types of standard and function fittings, Festo offers a secure solution for every connection.

Applications	Fitting	Tubing	Description
Standard	QS	PEN	Suitable for a wide range of tasks and attractively priced. Flexible with highly resistant materials, easy to install with optimised bending radii. High level of abrasion resistance in dynamic applications.
	QS	PUN	Maximum flexibility in standard applications with an extremely wide range of options for combining the different types.
	QS	PAN	Meets all requirements, even for standard applications with increased pressure and temperature ranges.
High pressures	NPQM	PAN-MF	Meets DIN standard 73378: ideal for use in mobile pneumatics. Suitable for increased temperature ranges combined with high pressure ranges.
	NPQH	PAN-R	High performance in pressure ranges up to 20 bar, for example in applications with the pressure booster DPA.
Resistant to chemicals and hydrolysis, food-safe	NPQP	PLN	Resistant to cleaning agents, FDA-compliant and economical. Can be used instead of the combination with stainless steel fittings.
	NPKA	PUN-H	Hydrolysis-resistant and suitable for water applications. Combination suitable for use in clean rooms, FDA compliant and corrosion resistant, made of 100% polymer. Very easy to install with the "one click principle".
	NPQH	PFAN/PTFEN	For high temperatures up to 150 °C. Food-safe, FDA-compliant and resistant to cleaning agents.
	NPCK	PFAN/PTFEN	Easy to clean with the union nut's edge-free design. Maximum resistance to corrosion (CRC 4) and FDA-compliant. Suitable for a wide range of media.
	CRQS	PFAN/PTFEN	Maximum resistance to corrosion (CRC 4) and to aggressive acids and alkalis.
Resistant to chemicals and hydrolysis	NPQR	PFAN/PTFEN	Optimised design, fewer edges where dirt can collect – all at an attractive price. For high temperatures up to 150 °C. Pressure range up to 16 bar. Highest level of corrosion resistance (CRC 4).
Antistatic	NPQM	PUN-CM	Antistatic tubing plus solid metal fitting: maximum protection for electrical and electronic components.
Flame-retardant	NPQM	PUN-V0	Very safe in areas where there is a risk of fire with its flame-retardant properties. The tubing has been tested to DIN 5510-2.
Resistant to welding spatter	NPQH	PUN-VO-C	Ideal for applications involving welding spatter. Reliable with a tubing wall thickness of 2 mm for all diameters.
	OS-V0	PAN-VO	Safe even in the close vicinity of welding spatter with the double-walled tubing with special fitting.

Key features

Push-in fittings product range

QSM, mini series



Datasheets at Internet: qsm

Miniature push-in fittings for maximum component density in confined spaces. For pneumatic applications with a temperature range up to 80 °C and a pressure range up to 14 bar. Tubing O.D. of 2, 3, 4 and 6 mm with connecting threads M3, M5, M6, M7, R1/8 and G1/8.

QS, standard series



Datasheets at Internet: qs

Wide selection of push-in fittings for pneumatic applications with a temperature range up to 80 °C and a pressure range up to 14 bar. Tubing O.D. of 4, 6, 8, 10, 12, 16 and

Tubing O.D. of 4, 6, 8, 10, 12, 16 and 22 mm with connecting threads R1/8 ... R1/2 and G1/8 ... G3/4.

CRQS, stainless steel



Datasheets at Internet: crqs

Stainless steel push-in fitting. High corrosion resistance (CRC4) and chemical resistance with approval for use in the food and packaging industry. For pneumatic applications with a temperature range up to 120 °C and a pressure range up to 10 bar.
Tubing O.D. of 4, 6, 8, 10, 12 and 16 mm with connecting threads M5 and R1/8 ... R1/2.

QS-V0, resistant to welding spatter



Datasheets at Internet: qs-v0

Flame-retardant push-in fitting for use in all areas where there is a risk of fire, for example welding systems in the automotive industry, and in the construction industry. For pneumatic applications with a temperature range up to 60 °C and a pressure range up to 10 bar.

Tubing O.D. of 4, 6, 8, 10 and 12 mm with connecting threads R1/8 ... R1/2 and G1/8 ... G1/2.

NPQH



Datasheets at Internet: npqh

All metal push-in fitting made of chemically nickel-plated brass. High corrosion resistance CRC 3 and chemical resistance. For pneumatic applications with a temperature range up to 150 °C and a pressure range up to 20 bar. Tubing O.D. of 4, 6, 8, 10, 12 and 14 mm with connecting threads M5, M7 and G1/8 ... G1/2.

NPQM



Datasheets at Internet: npqm

Attractively priced metal push-in fitting for pneumatic applications with a temperature range up to 70 °C and a pressure range up to 16 bar.
Tubing O.D. of 3, 4, 6, 8, 10, 12 and 14 mm with connecting threads M5, M7 and G1/8 ... G1/2.

NPQP



Datasheets at Internet: npqp

Polypropylene fitting for use in applications with extreme media influences. For pneumatic applications with a temperature range up to 60 °C and a pressure range up to 10 bar.

Tubing O.D. of 4, 6, 8, 10 and 12 mm with connecting threads R1/8 ... R1/2.

NPQR, stainless steel



Datasheets at Internet: npqr

Stainless steel push-in fitting. Maximum corrosion resistance CRC 4 and chemical resistance. For pneumatic applications with a temperature range up to 150 °C and a pressure range up to 16 bar.

Tubing O.D. of 4, 6, 8, 10 and 12 mm with connecting threads M5, M7 and $G1/8 \dots G1/2$.

Key features

Functional push-in fittings product range

QSK, push-in fitting, self-sealing

Datasheets at Internet: qsk

Push-in fitting that blocks the air flow after the tubing is disconnected. For pneumatic applications with a temperature range up to 60 °C and a pressure range up to 14 bar.

Tubing O.D. of 4, 6, 8, 10 and 12 mm with connecting threads M5, R1/8 ... R1/2 and G1/8 ... G1/2.

QSR, push-in fitting, rotatable



Datasheets at Internet: qsr

Push-in fitting with swivel connection, rotatable by 360°. The ball bearing enables rotating movements in the application up to max. 500 rpm. For pneumatic applications with a temperature range up to 60 °C and a pressure range up to 14 bar.

Tubing O.D. of 4, 6, 8, 10 and 12 mm with connecting threads M5, R1/8 ... R1/2 and G1/8 ... G1/2.

Quick connectors product range

NPCK

Datasheets at Internet: npck



Stainless steel fitting for use in areas subject to intensive cleaning. Highest level of corrosion resistance (CRC 4). For pneumatic applications with a temperature range up to 120 °C and a pressure range up to 12 bar. Tubing O.D. of 4, 6, 8 and 10 mm with connecting threads M5 and G1/8 ... G3/8.

Click fittings product range



Datasheets at Internet: npka

Plastic fitting for easy installation with one hand. Hydrolysis-resistant, FDA-compliant and easy to clean. For pneumatic applications with a temperature range up to 60 °C and a pressure range up to 10 bar. Tubing O.D. of 6 mm with connecting

thread G1/8.

Technical data

General technical data	
Size	Standard
Design	Push-pull principle
Type of seal on screwed trunnion	Sealing ring
Nominal tightening torque [Nm]	1 ±20% for M5 male thread
	3 ±20% for M7 male thread
	6 ±20% with G1/8 male thread
	7.5 ±20% with G1/4 male thread
	9 ±20% with G3/8 male thread
	9 ±20% with G1/2 male thread

Operating and environmental conditions	
Operating pressure for entire [bar]	-0.95 +16
temperature range	
Operating medium	Compressed air to ISO 8573-1:2010 [7:-:-]
Note on the operating/	Lubricated operation possible
pilot medium	
Ambient temperature [°C]	-20+70
Corrosion resistance class CRC ¹⁾	1

¹⁾ Corrosion resistance class CRC 1 to Festo standard FN 940070

Low corrosion stress. Dry indoor application or transport and storage protection. Also applies to parts behind coverings, in the non-visible interior area, or parts that are covered in the application (e.g. drive trunnions).

Materials			
Туре	NPQM	NPQM-H	NPQM-LK/LH/LFK
Housing	Nickel-plated brass		
Nut	-	Nickel-plated brass	-
Hollow bolt	-	-	Nickel-plated brass
Tubing seal	NBR		
Note on materials	RoHS-compliant		

Tube mounting/dismounting

Mounting

The prerequisite for ensuring that the inside seal is securely held and protected against damage is that the tube is cut into straight lengths and deburred.

- Insert tubing as far as the stop.
 It is important to ensure that the tubing is inserted into the inner seal.
 Depending on the tolerance between the tubing and the seal, the contact of the tubing with the seal may be wrongly interpreted as the stop.
- 2) Check that the tubing connection is secure by pulling gently on the tube.



When using a push-in sleeve as a quick coupling plug, the only way to guarantee an optimal and secure connection is by using products from the same series. In other words, a push-in sleeve NPQM may only be used with a push-in connector NPQM. The groove of the push-in sleeve must engage securely in the counterpart.

Dismounting

- 1) The tubing can be detached easily by pressing and holding down the releasing ring. Remove the tubing carefully from the fitting.
- 2) Before re-using the tubing, remove the damaged part by cutting it off.

Product range overview

Design	Version	Туре	Connection I)1				Connection D2		→ Page			
			M thread	R thread	G thread	Tubing O.D.	Push-in sleeve Ø	Tubing O.D.	Push-in sleeve Ø				
traight shape	Push-in fitting –	Male thread with	n internal/externa	al hexagon									
		NPQM-D	-	-	G1/8	-	-	4, 6, 8	-	9			
					G1/4			6, 8, 10, 12					
					G3/8			8, 10, 12, 14					
					G1/2			10, 12, 14					
	Duch in fitting	female thread wi	ith ovtornal hov										
	Pusii-iii littilig -	NPQM-D	-	-	G1/8	_	-	4, 6, 8	-	10			
					G1/4			6, 8, 10					
	Push-in fitting –	Male thread with											
		NPQM-DK	M5	_	-	_	_	4, 6	_	10			
			M7					4, 6					
	Push-in connect	or											
		NPQM-D	-	-	-	4	_	4	_	11			
						6		6					
						8		8					
						10		10					
						12		12					
						14		14					
	Push-in connector with push-in sleeve												
	T don't in connect	NPQM-D	-	T_	_	4	1_		6,8	11			
		Q 5				6			4, 8, 10, 12, 14	1 * *			
						8	_		6, 10, 12, 14	1			
	0					10	_		6, 10, 12, 14	-			
						12			14	-			
						12			14				
	Push-in sleeve												
		NPQM-D	-	-	-	-	4		4	12			
							6		6				
	0						8		8				
							10		10]			
							12		12	1			
							14		14	1			
	Push-in bulkhea												
		NPQM-H	-	-	-	4		_	_	12			
						6							
						8							
						10							
						12							

Product range overview

Design	Version	Туре	Connection	D1				Connection D2		→ Page			
			M thread	R thread	G thread	Tubing O.D.	Push-in	Tubing O.D.	Push-in sleeve				
							sleeve Ø		Ø				
shape	Push-in L-fitting	g – male thread wi											
		NPQM-L	M5		-		-	4, 6	_	13			
			-		G1/8			4, 6, 8					
					G1/4			6, 8, 10, 12	_				
					G3/8			8, 10, 12, 14	_				
					G1/2			10, 12, 14					
	Push-in L-fitting	g – male thread wi	th internal hex										
		NPQM-LK	M5	_	_	_	-	3, 4	_	14			
			-		G1/8			4, 6, 8					
					G1/4			6, 8, 10					
					G3/8			10					
	Push-in L-fitting	g – male thread wi	th external hex										
	Q	NPQM-LH	M5	-	-	-	-	4, 6	_	15			
			-		G1/8			4, 6, 8					
					G1/4			6,8					
					G3/8			8, 10, 12					
	2x multiple dist	2x multiple distributor - male thread with internal hex											
		NPQM-LFK	-	-	G1/8	-	_	4, 6, 8	-	16			
					G1/4			6, 8					
	Push-in L-conne					T .		T.		1.			
		NPQM-L	-	-	-	4		4	_ -	17			
						6 8	_	8	_				
						10	_	10	_				
						12	-	12	-				
						14	-	14	-				
	D 1 : :					1 = .	1	1-7	1				
	Push-in L-conne	ector with push-in	sleeve		1	Ι,	1		1,	147			
		NPQM-L	-	-	-	6	-	-	6	17			
							-			-			
	ı J						-			-			
						10			8				

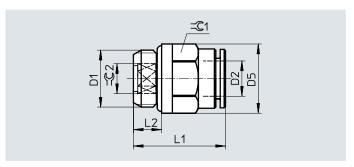
Product range overview

Design	Version	Туре	Connection	D1				Connection D2		→ Page					
			M thread	R thread	G thread	Tubing O.D.	Push-in sleeve Ø	Tubing O.D.	Push-in sleeve Ø						
-shape	Push-in T-fitting	– male thread wit	h external hex												
		NPQM-T	-	-	G1/8 G1/4 G3/8 G1/2		-	4, 6, 8 6, 8, 10 8, 10, 12 12		18					
		Push-in T-connector													
		tor NPQM-T NPQM-T tor with push-in s	- Sleeve -	-	-	4 6 8 10 12 14	-	4 6 8 10 12 14	4 6 8 10	19					
Y-shape	Push-in Y-connec	rtor													
т-эпаре	rusii-iii r-connec	NPQM-Y	-	-	-	4 6 8 10 12		4 6 8 10 12	-	20					
		NPQM-Y Reducing	-	-	-	6 8 10		4 6 8	-	20					

Push-in fitting NPQM-D

Male thread with internal/external hexagon





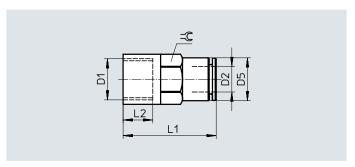
Dimensions a	nd ordering d	ata									
Connection	Nominal width	Tubing O.D.	D5 Ø	L1	L2	= ©1	=© 2	Weight/ piece	Part no.	Туре	PU ¹⁾
D1	[mm]	D2						[g]			
G thread with	sealing ring										
G1/8	3.0	4	13.0	16.5	5.0	9	3	6.1	558661	NPQM-D-G18-Q4-P10	10
	4.0	6	13.5	19.5	5.0	12	4	9.0	558662	NPQM-D-G18-Q6-P10	10
	6.0	8	13.0	23.5	5.0	13	6	11.4	558663	NPQM-D-G18-Q8-P10	10
G1/4	4.0	6	16.0	19.5	6.5	12	4	12.7	558664	NPQM-D-G14-Q6-P10	10
	6.0	8	16.0	21.5	6.5	14	6	13.6	558665	NPQM-D-G14-Q8-P10	10
	8.0	10	16.0	27.5	6.5	15	8	17.4	558666	NPQM-D-G14-Q10-P10	10
	8.0	12	16.0	28.5	6.5	19	8	26.2	558667	NPQM-D-G14-Q12-P10	10
G3/8	6.0	8	20.0	21.0	7.0	14	6	20.1	558668	NPQM-D-G38-Q8-P10	10
	8.0	10	20.0	25.0	7.0	16	8	22.6	558669	NPQM-D-G38-Q10-P10	10
	10.0	12	20.0	28.5	7.0	19	10	28.9	558670	NPQM-D-G38-Q12-P10	10
	10.0	14	20.0	32.0	7.0	22	10	37.5	570450	NPQM-D-G38-Q14-P10	1
G1/2	8.0	10	25.0	25.5	8.5	16	8	34.5	558671	NPQM-D-G12-Q10-P10	10
	10.0	12	25.0	26.5	8.5	19	10	36.1	558672	NPQM-D-G12-Q12-P10	10
	12.0	14	25.0	32.0	8.5	22	12	42.4	570451	NPQM-D-G12-Q14-P10	1

¹⁾ Packaging unit

Push-in fitting NPQM-D

Female thread with external hex





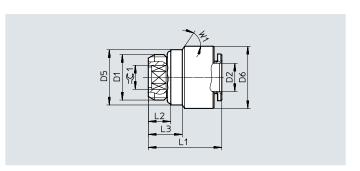
Dimensions a	nd ordering da	ata								
Connection	Nominal	Tubing O.D.	D5	L1	L2	=©	Weight/	Part no.	Туре	PU ¹⁾
	width		Ø				piece			
D1	[mm]	D2					[g]			
G thread										
G1/8	3.0	4	9.0	23.5	7.5	9	10.0	558674	NPQM-D-G18F-Q4-P10	10
	5.0	6	12.0	26.0	7.5	12	15.1	558675	NPQM-D-G18F-Q6-P10	10
	7.0	8	14.0	26.0	7.5	14	17.5	558676	NPQM-D-G18F-Q8-P10	10
G1/4	5.0	6	12.0	30.0	11.0	12	18.5	558678	NPQM-D-G14F-Q6-P10	10
	7.0	8	14.0	30.0	11.0	14	20.2	558679	NPQM-D-G14F-Q8-P10	10
	9.0	10	16.0	32.0	11.0	16	24.4	558680	NPQM-D-G14F-Q10-P10	10

¹⁾ Packaging unit

Push-in fitting NPQM-DK

Male thread with internal hex



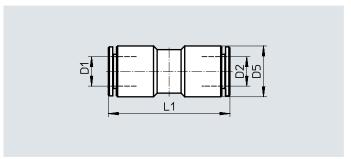


Dimensions ar	ıd ordering da	ıta									
Connection	Nominal width	Tubing O.D.	D5	D6	L1	L2	=©	Weight/	Part no.	Туре	PU ¹⁾
D1	[mm]	D2	Ø	Ø				piece [g]			
Metric thread	with sealing r	ing									
M5	2.5	4	8.0	9.0	19.0	4.0	2.5	4.6	558657	NPQM-DK-M5-Q4-P10	10
	2.5	6	8.0	12.0	22.0	4.0	2.5	8.6	558658	NPQM-DK-M5-Q6-P10	10
M7	3.0	4	9.0	9.0	20.0	5.0	3.0	-	558659	NPQM-DK-M7-Q4-P10	10
	3.0	6	9.0	12.0	23.0	5.0	3.0	-	558660	NPQM-DK-M7-Q6-P10	10

¹⁾ Packaging unit

Push-in connector NPQM-D





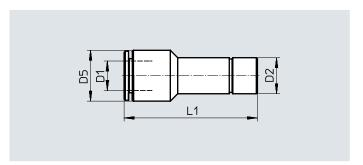
Dimensions ar	nd ordering da	ıta						
Tubing O.D.	Nominal	Tubing O.D.	D5	L1	Weight/	Part no.	Туре	PU ¹⁾
	width		Ø		piece			
D1	[mm]	D2			[g]			
4	3.0	4	9.0	28.0	6.8	558760	NPQM-D-Q4-E-P10	10
6	5.0	6	12.0	33.5	15.0	558761	NPQM-D-Q6-E-P10	10
8	7.0	8	14.0	34.0	18.0	558762	NPQM-D-Q8-E-P10	10
10	9.0	10	16.0	38.5	22.5	558763	NPQM-D-Q10-E-P10	10
12	11.0	12	19.0	41.0	36.6	558764	NPQM-D-Q12-E-P10	10
14	13.0	14	22.0	47.0	47.4	570452	NPQM-D-Q14-E-P10	1

¹⁾ Packaging unit

Push-in connector NPQM-D

with push-in sleeve



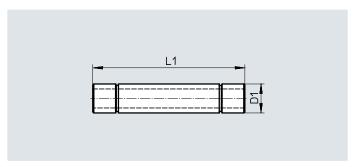


Dimensions a	nd ordering d	ata						
Tubing O.D.	Nominal	Push-in sleeve	D5	L1	Weight/	Part no.	Туре	PU ¹⁾
	width	Ø	Ø		piece			
D1	[mm]	D2			[g]			
4	3.0	6	9.0	33.5	7.0	558765	NPQM-D-Q4-S6-P10	10
	3.5	8	9.0	33.5	10.0	558766	NPQM-D-Q4-S8-P10	10
6	2.5	4	12.0	35.5	10.0	558767	NPQM-D-Q6-S4-P10	10
	5.0	8	12.0	35.0	11.5	558768	NPQM-D-Q6-S8-P10	10
	5.5	10	12.0	36.5	15.5	558769	NPQM-D-Q6-S10-P10	10
	5.5	12	12.0	35.5	22.2	558770	NPQM-D-Q6-S12-P10	10
	5.0	14	14.0	37.5	25.0	570457	NPQM-D-Q6-S14-P10	1
8	4.0	6	14.0	39.5	13.5	558771	NPQM-D-Q8-S6-P10	10
	7.0	10	14.0	37.0	15.0	558772	NPQM-D-Q8-S10-P10	10
	7.0	12	14.0	39.0	23.0	558773	NPQM-D-Q8-S12-P10	10
	7.0	14	14.0	38.5	31.5	570458	NPQM-D-Q8-S14-P10	1
10	9.0	12	16.0	42.0	20.0	558774	NPQM-D-Q10-S12-P10	10
	9.0	14	16.0	42.0	29.5	570456	NPQM-D-Q10-S14-P10	1
12	11.0	14	19	43.0	24	570459	NPQM-D-Q12-S14-P10	1

¹⁾ Packaging unit

Push-in sleeve NPQM-D



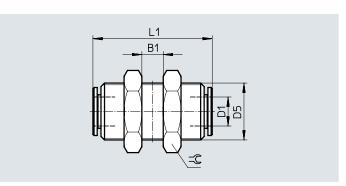


Dimensions and	l ordering da	ta				
Push-in sleeve	Nominal	L1	Weight/	Part no.	Туре	PU ¹⁾
Ø	width		piece			
D1	[mm]		[g]			
4	2.0	35.0	2.8	558811	NPQM-D-S4-E-P10	10
6	4.0	40.0	5.5	558812	NPQM-D-S6-E-P10	10
8	6.0	42.0	7.5	558813	NPQM-D-S8-E-P10	10
10	8.0	50.0	11.0	558814	NPQM-D-S10-E-P10	10
12	10.0	53.0	14.0	558815	NPQM-D-S12-E-P10	10
14	12.0	54.0	18.5	570455	NPQM-D-S14-E-P10	1

¹⁾ Packaging unit

Push-in bulkhead connector NPQM-H



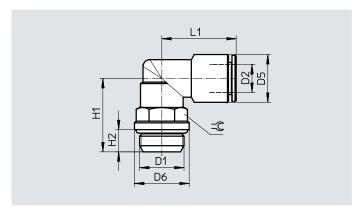


Dimensions an	d ordering data	1							
Tubing O.D.	Nominal width [mm]	D5	B1	L1	- '\$	Weight/ piece [g]	Part no.	Туре	PU ¹⁾
4	3.0	M12x1	11.0	28.0	16	23.5	558806	NPQM-H-Q4-E-P10	10
6	5.0	M14x1	16.0	34.0	18	33.0	558807	NPQM-H-Q6-E-P10	10
8	7.0	M16x1	17.0	34.0	20	39.5	558808	NPQM-H-Q8-E-P10	10
10	9.0	M18x1	19.0	39.0	22	51.5	558809	NPQM-H-Q10-E-P10	10
12	11.0	M20x1	20.0	41.0	24	60.0	558810	NPQM-H-Q12-E-P10	10

¹⁾ Packaging unit

Push-in L-fitting NPQM-LMale thread with external hex



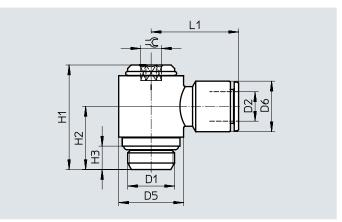


Dimensions a	and ordering d	ata										
Connection D1	Nominal width [mm]	Tubing O.D.	D5 Ø	D6 Ø	H1	H2	L1	₽	Weight/ piece [g]	Part no.	Туре	PU ¹⁾
Metric thread	with sealing	ring										
M5	3.0	4	9.0	8.0	14.0	4.0	17.5	9	8.8	558704	NPQM-L-M5-Q4-P10	10
	3.5	6	12.0	8.0	14.0	4.0	20.5	9	11.9	558705	NPQM-L-M5-Q6-P10	10
G thread with	sealing ring											
G1/8	3.0	4	9.0	13.0	18.0	5.0	19.5	13	15.7	558708	NPQM-L-G18-Q4-P10	10
	5.0	6	12.0	13.0	18.0	5.0	22.0	13	18.5	558709	NPQM-L-G18-Q6-P10	10
	5.5	8	14.0	13.0	18.0	5.0	22.5	13	22.0	558710	NPQM-L-G18-Q8-P10	10
G1/4	5.0	6	12.0	16.0	21.5	6.5	22.0	13	21.8	558711	NPQM-L-G14-Q6-P10	10
	5.5	8	14.0	16.0	21.5	6.5	22.5	13	25.3	558712	NPQM-L-G14-Q8-P10	10
	8.5	10	16.0	16.0	22.0	6.5	26.0	16	34.0	558713	NPQM-L-G14-Q10-P10	10
	11.0	12	19.0	16.0	25.5	6.5	28.5	20	58.5	558714	NPQM-L-G14-Q12-P10	10
G3/8	6.0	8	14.0	20.0	25.5	7.0	23.0	16	37.7	558715	NPQM-L-G38-Q8-P10	10
	8.5	10	16.0	20.0	25.5	7.0	26.0	16	39.2	558716	NPQM-L-G38-Q10-P10	10
	11.0	12	19.0	20.0	26.0	7.0	28.5	20	56.1	558717	NPQM-L-G38-Q12-P10	10
	12.0	14	22.0	20.0	26.0	7.0	31.0	20	61.6	570460	NPQM-L-G38-Q14-P10	1
G1/2	8.5	10	16.0	25.0	27.5	8.5	26.0	16	43.2	558718	NPQM-L-G12-Q10-P10	10
	11.0	12	19.0	25.0	30.5	8.5	28.5	20	65.1	558719	NPQM-L-G12-Q12-P10	10
	12.0	14	22.0	25.0	30.5	8.5	31.0	20	69.9	570461	NPQM-L-G12-Q14-P10	1

¹⁾ Packaging unit

Push-in L-fitting NPQM-LKMale thread with internal hex





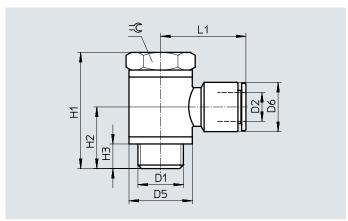
Dimensions a	and ordering d	lata											
Connection	Nominal	Tubing O.D.	D5	D6	H1	H2	Н3	L1	= ©	Weight/	Part no.	Туре	PU ¹⁾
	width		Ø	Ø						piece			
D1	[mm]	D2								[g]			
Metric thread	l with sealing	ring											
M5	2.5	3	7.0	6.8	15.0	9.5	4.0	14.1	2	8.1	558816	NPQM-LK-M5-Q3-P10	10
	2.5	4	10.0	9.0	19.0	11.0	4.0	18.5	3	10.1	558817	NPQM-LK-M5-Q4-P10	10
G thread with	sealing ring												
G1/8	3.0	4	14.0	9.0	25.5	15.0	5.0	20.5	4	22.2	558818	NPQM-LK-G18-Q4-P10	10
	5.0	6	14.0	12.0	25.5	15.0	5.0	22.5	4	24.4	558819	NPQM-LK-G18-Q6-P10	10
	6.0	8	14.0	14.0	25.5	15.0	5.0	23.5	4	25.7	558820	NPQM-LK-G18-Q8-P10	10
G1/4	5.0	6	18.0	12.0	29.0	17.5	6.5	24.0	5	39.3	558821	NPQM-LK-G14-Q6-P10	10
	6.5	8	18.0	14.0	29.0	17.5	6.5	24.5	5	39.1	558822	NPQM-LK-G14-Q8-P10	10
	8.5	10	18.0	16.0	29.0	17.5	6.5	27.0	5	43.6	558823	NPQM-LK-G14-Q10-P10	10
G3/8	8.5	10	22.0	16.0	32.5	19.5	7.0	29.0	6	62.2	558825	NPQM-LK-G38-Q10-P10	10

¹⁾ Packaging unit

Push-in L-fitting NPQM-LH

Male thread with external hex



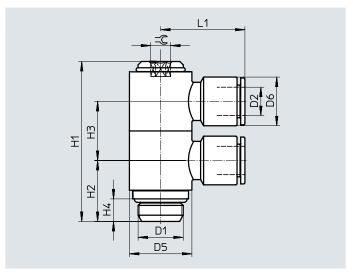


Dimensions a	nd ordering d	ata											
Connection	Nominal	Tubing O.D.	D5	D6	H1	H2	Н3	L1	=@	Weight/	Part no.	Туре	PU ¹⁾
	width		Ø	Ø						piece			
D1	[mm]	D2								[g]			
Metric thread	with sealing	ring											
M5	3.0	4	10.0	9.0	18.5	10.0	4.0	18.5	8	-	558827	NPQM-LH-M5-Q4-P10	10
	3.5	6	10.0	12.0	18.5	10.0	4.0	21.5	8	-	558828	NPQM-LH-M5-Q6-P10	10
G thread with	sealing ring												
G1/8	3.0	4	14.0	9.0	27.0	14.0	5.0	20.5	14	-	558829	NPQM-LH-G18-Q4-P10	10
	5.0	6	14.0	12.0	27.0	14.0	5.0	22.5	14	-	558830	NPQM-LH-G18-Q6-P10	10
	6.5	8	14.0	14.0	27.0	14.0	5.0	23.5	14	-	558831	NPQM-LH-G18-Q8-P10	10
G1/4	5.0	6	18.0	12.0	31.5	16.5	6.5	24.0	17	-	558832	NPQM-LH-G14-Q6-P10	10
	6.5	8	18.0	14.0	31.5	16.5	6.5	24.5	17	-	558833	NPQM-LH-G14-Q8-P10	10
G3/8	7.0	8	22.0	14.0	36.0	18.5	7.0	26.5	20	-	558834	NPQM-LH-G38-Q8-P10	10
	8.5	10	22.0	16.0	36.0	18.5	7.0	29.0	20	-	558835	NPQM-LH-G38-Q10-P10	10
	10.5	12	22.0	19.0	36.0	18.5	7.0	29.5	20	-	558836	NPQM-LH-G38-Q12-P10	10

¹⁾ Packaging unit

Multiple distributor NPQM-LFK Male thread with internal hex



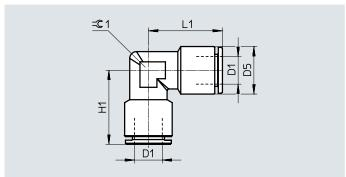


Dimensions a	nd ordering d	ata												
Connection	Nominal	Tubing O.D.	D5	D6	H1	H2	Н3	H4	L1	=@	Weight/	Part no.	Туре	PU ¹⁾
	width		Ø	Ø							piece			
D1	[mm]	D2									[g]			
G1/8	4.0	4	14.0	9.0	40.5	15.0	15.0	5.0	20.5	4	40.0	558837	NPQM-LFK-G18-Q4-P10	10
	4.0	6	14.0	12.0	40.5	15.0	15.0	5.0	22.5	4	46.0	558838	NPQM-LFK-G18-Q6-P10	10
	4.0	8	14.0	14.0	40.5	15.0	15.0	5.0	23.5	4	50.0	558839	NPQM-LFK-G18-Q8-P10	10
G1/4	5.5	6	18.0	12.0	46.0	17.5	17.0	6.5	24.0	5	69.5	558840	NPQM-LFK-G14-Q6-P10	10
	5.5	8	18.0	14.0	46.0	17.5	17.0	6.5	24.5	5	69.5	558841	NPQM-LFK-G14-Q8-P10	10

¹⁾ Packaging unit

Push-in L-connector NPQM-L





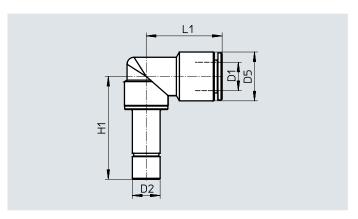
Dimensions ar	nd ordering da	ta							
Tubing O.D.	Nominal	D5	H1	L1	= © 1	Weight/piece	Part no.	Туре	PU ¹⁾
	width	Ø							
D1	[mm]					[g]			
4	3.0	9.0	17.5	17.5	8	9.0	558776	NPQM-L-Q4-E-P10	10
6	5.0	12.0	20.5	20.5	10	16.5	558777	NPQM-L-Q6-E-P10	10
8	7.0	14.0	22.5	22.5	12	22.0	558778	NPQM-L-Q8-E-P10	10
10	9.0	16.0	25.0	25.0	14	29.5	558779	NPQM-L-Q10-E-P10	10
12	11.0	19.0	26.5	26.5	18	48.5	558780	NPQM-L-Q12-E-P10	10
14	12.0	22.0	31.5	31.5	18	58.0	570453	NPQM-L-Q14-E-P10	1

¹⁾ Packaging unit

Push-in L-connector NPQM-L

with push-in sleeve





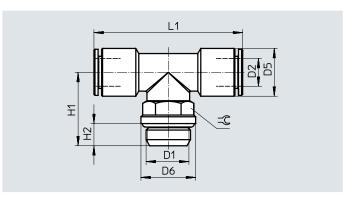
Dimensions and	d ordering d	ata							
Tubing O.D.	Nominal	Push-in	D5	H1	L1	Weight/piece	Part no.	Туре	PU ¹⁾
	width	sleeve Ø	Ø						
D1	[mm]	D2				[g]			
4	3.0	4	9.0	25.5	19.5	14.0	558781	NPQM-L-Q4-S4-P10	10
6	5.0	6	12.0	29.5	22.0	17.0	558782	NPQM-L-Q6-S6-P10	10
10	1 2	1				-7.14			
8	5.5	8	14.0	29.5	22.5	20.5	558783	NPQM-L-Q8-S8-P10	10

¹⁾ Packaging unit

Push-in T-fitting NPQM-T

Male thread with external hex



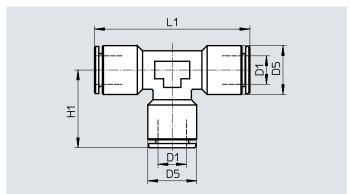


Dimensions a	and ordering d	ata										
Connection	Nominal	Tubing O.D.	D5	D6	H1	H2	L1	=©	Weight/piece	Part no.	Type	PU ¹⁾
	width		Ø	Ø								
D1	[mm]	D2							[g]			
G thread with	sealing ring											
G1/8	3.0	4	9.0	13.0	18.0	5.0	39.0	13.0	20.2	558736	NPQM-T-G18-Q4-P10	10
	5.0	6	12.0	13.0	18.0	5.0	44.0	13.0	25.2	558737	NPQM-T-G18-Q6-P10	10
	5.5	8	14.0	13.0	18.0	5.0	45.0	13.0	30.7	558738	NPQM-T-G18-Q8-P10	10
G1/4	5.0	6	12.0	16.0	21.5	6.5	44.0	13.0	29.1	558739	NPQM-T-G14-Q6-P10	10
	5.5	8	14.0	16.0	21.5	6.5	45.0	13.0	33.6	558740	NPQM-T-G14-Q8-P10	10
	8.5	10	16.0	16.0	22.0	6.5	52.0	16.0	44.4	558741	NPQM-T-G14-Q10-P10	10
G3/8	6.0	8	14.0	20.0	25.5	7.0	46.0	16.0	46.4	558743	NPQM-T-G38-Q8-P10	10
	8.5	10	16.0	20.0	25.5	7.0	52.0	16.0	49.7	558744	NPQM-T-G38-Q10-P10	10
	11.0	12	19.0	20.0	26.0	7.0	57.0	20.0	75.3	558745	NPQM-T-G38-Q12-P10	10
G1/2	11.0	12	19.0	25.0	30.5	8.5	57.0	20.0	82.0	558747	NPQM-T-G12-Q12-P10	10

¹⁾ Packaging unit

Push-in T-connector NPQM-T



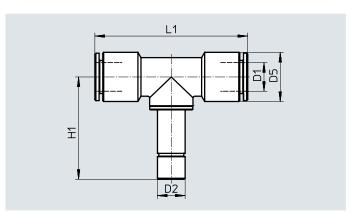


Dimensions a	nd ordering da	ıta						
Tubing O.D.	Nominal width	D5 Ø	H1	L1	Weight/piece	Part no.	Туре	PU ¹⁾
D1	[mm]				[g]			
4	3.0	9.0	17.5	35.0	12.5	558786	NPQM-T-Q4-E-P10	10
6	5.0	12.0	20.0	40.0	22.5	558787	NPQM-T-Q6-E-P10	10
8	7.0	14.0	21.0	42.0	28.4	558788	NPQM-T-Q8-E-P10	10
10	9.0	16.0	24.5	49.0	39.2	558789	NPQM-T-Q10-E-P10	10
12	11.0	19.0	26.0	52.0	61.3	558790	NPQM-T-Q12-E-P10	10
14	12.0	22.0	30.5	61.0	77.1	570454	NPQM-T-Q14-E-P10	1

¹⁾ Packaging unit

Push-in T-connector NPQM-T with push-in sleeve



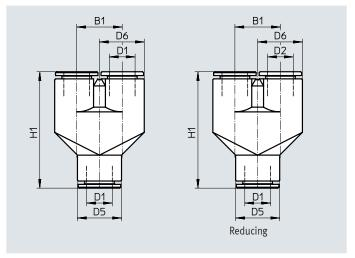


Dimensions an	d ordering d	ata							
Tubing O.D.	Nominal	Push-in	D5	H1	L1	Weight/piece	Part no.	Туре	PU ¹⁾
	width	sleeve Ø	Ø						
D1	[mm]	D2				[g]			
	_	_				_			
4	3.0	4	9.0	25.5	39.0	18.5	558791	NPQM-T-Q4-S4-P10	10
6	5.0	6	9.0 12.0	25.5 29.5	39.0 44.0	18.5 24.5	558791 558792	NPQM-T-Q4-S4-P10 NPQM-T-Q6-S6-P10	10
6 8	+	6 8						<u> </u>	

¹⁾ Packaging unit

Push-in Y-connector NPQM-Y





Dimensions a	ınd ordering d	ata								
Tubing O.D.	Nominal	Tubing O.D.	D5	D6	B1	H1	Weight/piece	Part no.	Туре	PU ¹⁾
	width		Ø	Ø						
D1	[mm]	D2					[g]			
4	3.5	-	9.0	9.25	9.5	29.5	13.5	558798	NPQM-Y-Q4-E-P10	10
6	5.5	-	12.0	12.25	12.5	36.0	32.0	558799	NPQM-Y-Q6-E-P10	10
8	7.5	-	14.0	14.25	14.5	37.5	42.5	558800	NPQM-Y-Q8-E-P10	10
10	9.5	-	16.0	16.25	16.5	44.5	-	558801	NPQM-Y-Q10-E-P10	10
12	11.5	-	19.0	19.25	19.5	49.0	-	558802	NPQM-Y-Q12-E-P10	10
Reducing										
6	3.5	4	12.0	12.25	12.5	36.0	-	558803	NPQM-Y-Q6-Q4-P10	10
8	5.5	6	14.0	14.25	14.5	38.5	-	558804	NPQM-Y-Q8-Q6-P10	10
10	7.5	8	16.0	16.25	16.5	44.0	-	558805	NPQM-Y-Q10-Q8-P10	10

¹⁾ Packaging unit

Festo - Your Partner in Automation





1 Festo Inc.

5300 Explorer Drive Mississauga, ON L4W 5G4 Canada

Festo Customer Interaction Center

Tel: 1877 463 3786 Fax: 1877 393 3786



2 Festo Pneumatic

Av. Ceylán 3, Col. Tequesquináhuac 54020 Tlalnepantla, Estado de México

Multinational Contact Center

01 800 337 8669



3 Festo Corporation

1377 Motor Parkway Suite 310 Islandia, NY 11749



Regional Service Center

7777 Columbia Road Mason, OH 45040

Festo Customer Interaction Center

1 800 993 3786 1 800 963 3786 customer.service.us@festo.com

Connect with us









