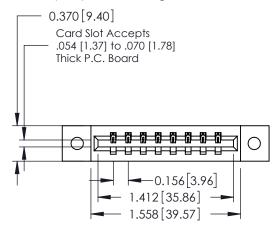
Mounting Option

02-.128 (3.25) Dia. Mounting Holes



Contact Detail

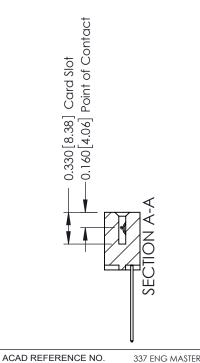
541-Wire Wrap .025 Sq.(0.64 Sq.) - Tail LG=.750(19.05) .156 [3.96] Contact Spacing x .200 [5.08] Row Spacing

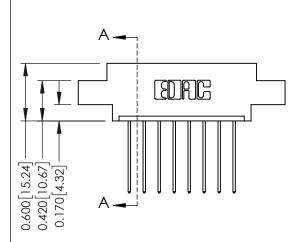
THIS IS A C.A.D. GENERATED DRAWING DO NOT MAKE MANUAL REVISIONS TO MASTER.



ISSUE NUMBER

ORIGINAL





See Accompanying Pages for:

- **Contact Bend Details**
- **Mounting Options**

337 / 387 Series Card Edge Connector Part Number: 387-008-541-602



EDAC INC TORONTO, ONTARIO CANADA

THESE DRAWINGS AND SPECIFICATIONS ARE THE PROPERTY OF EDAC INC.,AND SHALL NOT BE REPRODUCED, OR COPIED OR USED AS THE BASIS FOR THE MANUFACTURE OR SALE OF APPARATUS WITHOUT WRITTEN PERMISSION.

DRAWN: J.LEE	DATE: OCT. 06/09		
CHECKED:	DATE:		
SCALE: NTS	SHEET 1	OF 3	
DRAWING NUMBER		ISSUE	
337 Assembly		1	



ISSUE NUMBER

ORIGINAL

1



337 / 387 Series Card Edge	ACAD REFERENCE NO.	337 ENG	G MASTER	
Contact Bend Detail		DRAWN: J.LEE	DATE: OC	T. 06/09
		CHECKED: DATE:		
EDAC INC TORONTO, ONTARIO CANADA YOUR CONNECTION TO QUALITY & SERVICE	THESE DRAWINGS AND SPECIFICATIONS ARE THE PROPERTY OF EDAC INC.,AND SHALL NOT BE REPRODUCED,OR COPIED OR USED AS THE BASIS FOR THE MANUFACTURE OR SALE OF APPARATUS WITHOUT WRITTEN PERMISSION.	SCALE: NTS	SHEET	2 OF 3
		DRAWING NUMBER		ISSUE
		337 Assembly		1

