

| TOLERANCE UNLESS OTHERWISE SPECIFIED | | |
|--------------------------------------------|-------|--|
| .X | ±0.25 | |
| .XX | ±0.13 | |
| .XXX | ±0.05 | |

THIS IS A C.A.D. GENERATED DRAWING DO NOT MAKE MANUAL REVISIONS TO MASTER.



ISSUE NUMBER ORIGINAL



NOTES:

MATERIAL:

HOUSING: THERMOPLASTIC POLYESTER, UL94V-0

SHELL: STEEL, Sn or Ni PLATED

CONTACT: COPPER ALLOY SEE ORDERING GUIDE FOR PLATING

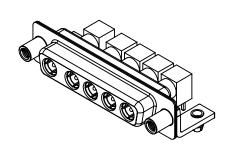
OPERATING TEMPERATURE: -55°C ~ 125°C

SIGNAL CONTACT CURRENT RATING: 5A PER CONTACT

SIGNAL CONTACT RESISTANCE: 10mΩ MAX. INSULATOR RESISTANCE: $5000M\Omega$ min.

DIELECTRIC

WITHSTANDING VOLTAGE: 1000V AC rms



COMBINATION D-SUB



EDAC INC TORONTO, ONTARIO CANADA

THESE DRAWINGS AND SPECIFICATIONS ARE THE PROPERTY OF EDAC INC..AND SHALL NOT BE REPRODUCED, OR COPIED OR USED AS THE BASIS FOR THE MANUFACTURE OR SALE OF APPARATUS WITHOUT WRITTEN PERMISSION.

| SW REFERENCE NO.: 630 C | OMBO ASSEMBLY |
|--------------------------|--------------------|
| DRAWN: C.B | DATE: JAN. 01/2019 |
| CHECKED: | DATE: |
| SCALE: (IN C.A.D. 1:1) | SHEET 1 OF 4 |
| DRAWING NUMBER: 630-5W5- | .640-5TD ISSUE |

630-5W5-640-5TD

PART NUMBER:



THIS SERIES FULLY CONFORMS TO THE EUROPEAN UNION DIRECTIVES 2011/65/EU FOR RoHS COMPLIANCY.

TOLERANCE UNLESS OTHERWISE SPECIFIED

.X ±0.25 .XX ±0.13 .XXX ±0.05

THIS IS A C.A.D. GENERATED DRAWING DO NOT MAKE MANUAL REVISIONS TO MASTER.



ISSUE NUMBER (1) **ORIGINAL**

(<u>00</u>) 2W2

(OO) 0 2WK2

o(::0: 5W1

00000

3W3







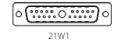
00000

5W5

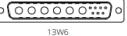






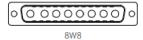


17W2





17W5



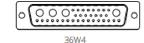





0000000

21W4





24W7





43W2

47W1

COMBINATION D-SUB



EDAC INC TORONTO, ONTARIO CANADA

THESE DRAWINGS AND SPECIFICATIONS ARE THE PROPERTY OF EDAC INC..AND SHALL NOT BE REPRODUCED,OR COPIED OR USED AS THE BASIS FOR THE MANUFACTURE OR SALE OF APPARATUS WITHOUT WRITTEN PERMISSION.

| | SW REFERENCE NO.: 630 COMBO ASSEMBLY | | | | | | |
|---|--------------------------------------|--|---------|------|-------|-------|---|
| | DRAWN: C.B | | DATE: | JAN. | 01/20 | 19 | |
| | CHECKED: | | DATE: | | | | |
| | SCALE: N.T.S | | SHEET | 2 | OF | 6 | |
|) | DRAWING NUMBER: 630-5W5- | | 640-5TD |) | | ISSUI | E |

630-5W5-640-5TD

PART NUMBER:

TOLERANCE UNLESS OTHERWISE SPECIFIED .X ±0.25 .XX ±0.13

.XXX ±0.05

THIS IS A C.A.D. GENERATED DRAWING DO NOT MAKE MANUAL REVISIONS TO MASTER.



ISSUE NUMBER ORIGINAL

2W2 / 2WK2

3W3 / 3WK3

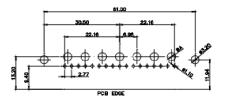
5W1 Male/Female

24W7 Male/Female







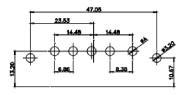


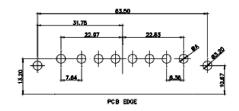
5W5 Male

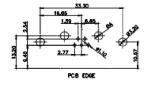
8W8 Male

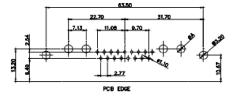
7W2 Male/Female

21W4 Male/Female







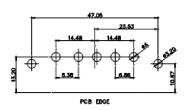


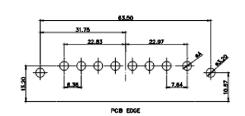
5W5 Female

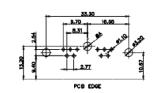
8W8 Female

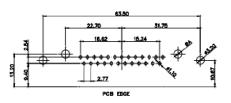
11W1 Male/Female

27W2 Male/Female









17W2 Male/Female

21W1 Male/Female

PART NUMBER:

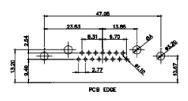


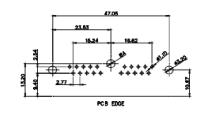
10A / 2.2

20A / 3.3

30A / 3.7

40A / 4.2





COMBINATION D-SUB

YOUR CONNECTION TO QUALITY & SERVICE

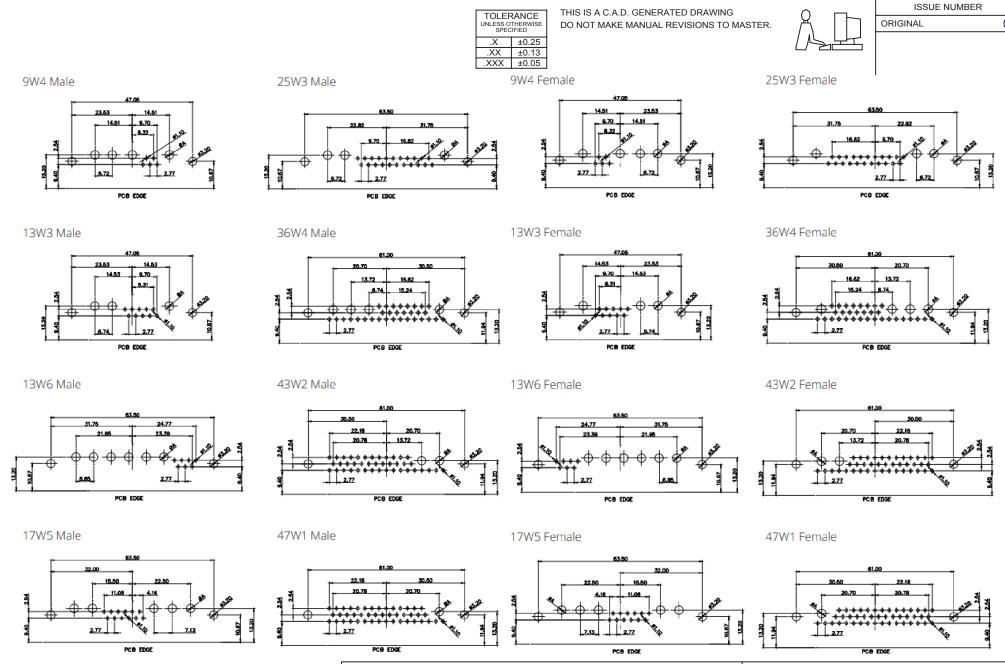
EDAC INC TORONTO, ONTARIO CANADA

THESE DRAWINGS AND SPECIFICATIONS ARE THE PROPERTY OF EDAC INC..AND SHALL NOT BE REPRODUCED,OR COPIED OR USED AS THE BASIS FOR THE MANUFACTURE OR SALE OF APPARATUS WITHOUT WRITTEN PERMISSION.

| SW REFERENCE NO.: 630 C | | COMBO ASSEMBLY | | | | |
|---------------------------|--|----------------|------|-------|------|----|
| DRAWN: C.B | | DATE: | JAN. | 01/20 | 19 | |
| CHECKED: | | DATE: | | | | |
| SCALE: N.T.S | | SHEET | 3 | OF | 4 | |
| DRAWING NUMBER: 630-5W5-6 | | 640-5TD | | | ISSU | ΙE |

630-5W5-640-5TD

THIS SERIES FULLY CONFORMS TO THE EUROPEAN UNION DIRECTIVES 2011/65/EU FOR RoHS COMPLIANCY.





THIS SERIES FULLY CONFORMS TO THE EUROPEAN UNION DIRECTIVES 2011/65/EU FOR RoHS COMPLIANCY.

COMBINATION D-SUB



EDAC INC TORONTO, ONTARIO CANADA

THESE DRAWINGS AND SPECIFICATIONS ARE THE PROPERTY OF EDAC INC.,AND SHALL NOT BE REPRODUCED,OR COPIED OR USED AS THE BASIS FOR THE MANUFACTURE OR SALE OF APPARATUS WITHOUT WRITTEN PERMISSION.

| SW REFERENCE NO.: 630 C | COMBO ASSEMBLY | | | |
|------------------------------------|--------------------|--|--|--|
| DRAWN: C.B | DATE: JAN. 01/2019 | | | |
| CHECKED: | DATE: | | | |
| SCALE: N.T.S | SHEET 4 OF 4 | | | |
| DRAWNING AND ADER COO FINE CAO FTD | | | | |

DRAWING NUMBER: 630-5W5-640-5TD **ISSUE** PART NUMBER: 630-5W5-640-5TD