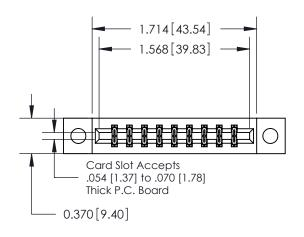
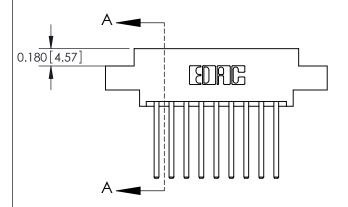
## **Mounting Option**

04-.156 (3.96) Dia. Mounting Holes

## **Contact Detail**

544-Wire Wrap .050x.025(1.27x0.64) - Tail LG=.750(19.05) .156 [3.96] Contact Spacing x .200 [5.08] Row Spacing





**See Accompanying Pages for:** 

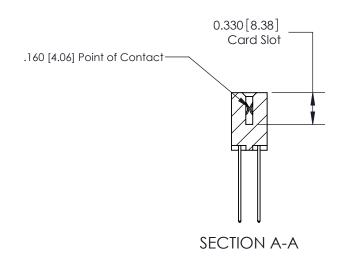
**Contact Bend Details** 

THIS IS A C.A.D. GENERATED DRAWING DO NOT MAKE MANUAL REVISIONS TO MASTER.



ISSUE NUMBER ORIGINAL

1



837/887 Series High Temp Card Edge Connector
Part Number: 887-018-544-804

YOUR CONNECTION TO QUALITY & SERVICE

**EDAC INC** TORONTO, ONTARIO CANADA

THESE DRAWINGS AND SPECIFICATIONS ARE THE PROPERTY OF EDAC INC., AND SHALL NOT BE REPRODUCED, OR COPIED OR USED AS THE BASIS FOR THE MANUFACTURE OR SALE OF APPARATUS WITHOUT WRITTEN PERMISSION.

ACAD REFERENCE NO.	837 ENG MASTER		
DRAWN: J.LEE	DATE: OCT. 06/09		
CHECKED:	DATE:		
SCALE: NTS	SHEET 1 OF 2		
DRAWING NUMBER	ISSUE		
837 Assembly	1		



ISSUE NUMBER

ORIGINAL

1



	837/887 Series High Temp Card Edge Connector		ACAD REFERENCE	NO. 837 EN	837 ENG MASTER	
Contact Bend Detail		DRAWN: J.LEE	DATE: OC	DATE: OCT. 06/09		
	Contact bend Detail		CHECKED:	DATE:		
	EDAC INC THESE DRAWINGS AND SPECIFICATIONS	SCALE: NTS	SHEET	2 <b>OF</b> 2		
	TORONTO, ONTARIO	OR USED AS THE BASIS FOR THE MANUFACTURE OR SALE OF APPARATUS	DRAWING NUMBER		ISSUE	
	YOUR CONNECTION TO QUALITY & SERVICE		837 Asser	nbly	1	