

• Ideal for Low-power 315.5 MHz Transmitters

- Very Low Series Resistance
- Quartz Stability
- Surface-Mount Ceramic Case
- Complies with Directive 2002/95/EC (RoHS)



The RO3208A is a true one-port, surface-acoustic-wave (SAW) resonator in a surface-mount, ceramic case. It provides reliable, fundamental-mode, quartz frequency stabilization of fixed-frequency transmitters operating at 315.5 MHz. This SAW is designed specifically for remote-control and wireless security transmitters.

Absolute Maximum Ratings

Rating	Value	Units
CW RF Power Dissipation (See: Typical Test Circuit)	+0	dBm
DC voltage Between Terminals (Observe ESD Precautions)	±30	VDC
Case Temperature	-40 to +85	°C
Soldering Temperature (10 seconds / 5 cycles max.)	260	°C

RO3208A

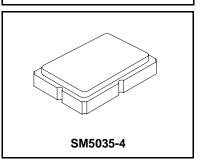
This component was always

date of manufacture.

RoHS compliant from the first

AEC-Q200

315.5 MHz SAW Resonator



Electrical Characteristics

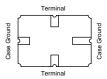
Characteristic		Sym	Notes	Minimum	Typical	Maximum	Units
Center Frequency (+25 °C)	Absolute Frequency	f _C		315.425		315.575	MHz
	Tolerance from 315.5 MHz	Δf_{C}				±75	kHz
Insertion Loss		IL			1.6	2.4	dB
Quality Factor	Unloaded Q	Q _U			8000		
	50 Ω Loaded Q	Q_L			1300		
Temperature Stability	Turnover Temperature	T _O		10	25	40	°C
	Turnover Frequency	f _O			f _C		
	Frequency Temperature Coefficient	FTC			0.032		ppm/°C ²
Frequency Aging	Absolute Value during the First Year	f _A			≤10		ppm/yr
DC Insulation Resistance bet	ween Any Two Terminals			1.0			MΩ
RF Equivalent RLC Model	Motional Resistance	R_{M}			19.4		Ω
	Motional Inductance	L _M			78.4		μH
	Motional Capacitance	C _M			3.3		fF
	Shunt Static Capacitance	Co			5.0		pF
Test Fixture Shunt Inductance	e	L _{TEST}			64.2		nΗ
Lid Symbolization (in addition to Lot and/or Date Codes)				893	, <u>YWWS</u>	•	•

CAUTION: Electrostatic Sensitive Device. Observe precautions for handling. NOTES:

- 1. The design, manufacturing process, and specifications of this device are subject to change.
- 2. US or International patents may apply.

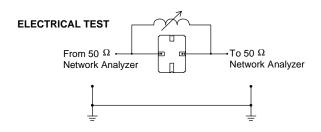
Electrical Connections

The SAW resonator is bidirectional and may be installed with either orientation. The two terminals are interchangeable and unnumbered. The callout NC indicates no internal connection. The NC pads assist with mechanical positioning and stability. External grounding of the NC pads is recommended to help reduce parasitic capacitance in the circuit.

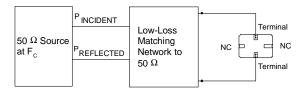


Typical Test Circuit

The test circuit inductor, L_{TEST} , is tuned to resonate with the static capacitance, C_{O} , at F_{C} .



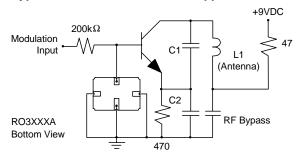
POWER TEST



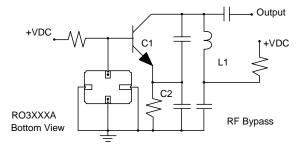
CW RF Power Dissipation = PINCIDENT - P REFLECTED

Typical Application Circuits

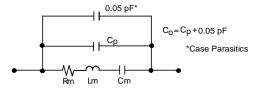
Typical Low-Power Transmitter Application



Typical Local Oscillator Applications

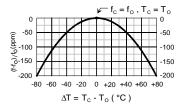


Equivalent LC Model



Temperature Characteristics

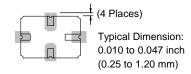
The curve shown on the right accounts for resonator contribution only and does not include LC component temperature contributions.



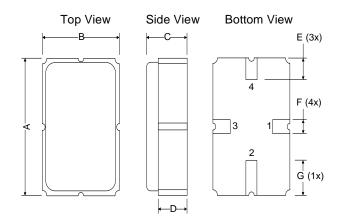
Typical Circuit Board Land Pattern

The circuit board land pattern shown below is one possible

design. The optimum land pattern is dependent on the circuit board assembly process which varies by manufacturer. The distance between adjacent land edges should be at a maximum to minimize parasitic capacitance. Trace lengths from terminal lands to other components should be short and wide to minimize parasitic series inductances.



Case Design



Dimension	Millimeters			Inches			
s	Min	Nom	Max	Min	Nom	Max	
А	4.87	5.00	5.13	0.191	0.196	0.201	
В	3.37	3.50	3.63	0.132	0.137	0.142	
С	1.45	1.53	1.60	0.057	0.060	0.062	
D	1.35	1.43	1.50	0.040	0.057	0.059	
E	0.67	0.80	0.93	0.026	0.031	0.036	
F	0.37	0.50	0.63	0.014	0.019	0.024	
G	1.07	1.20	1.33	0.042	0.047	0.052	

Recommended Reflow Profile

- 1. Preheating shall be fixed at 150~180°C for 60~90 seconds.
- 2. Ascending time to preheating temperature 150°C shall be 30 seconds min.
- 3. Heating shall be fixed at 220°C for 50~80 seconds and at 260°C +0/-5°C peak (10 seconds).
- 4. Time: 5 times maximum.

