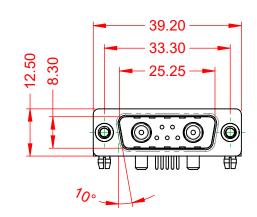
TOLERANCE UNLESS OTHERWISE SPECIFIED DO NOT MAKE MANUAL REVISIONS TO MASTER.

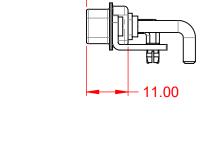
6.10



ISSUE NUMBER	
ORIGINAL	

(1)





NOTES:

MATERIAL: HOUSING: SHELL: CONTACT:

THERMOPLASTIC POLYESTER, UL94V-0 STEEL, TIN PLATED COPPER ALLOY, GOLD FLASH PLATED

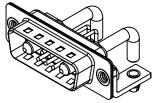
OPERATING TEMPERATURE: -5 POWER/CO-AX CONTACT RATING: 30

.X±0.25.XX±0.13.XXX±0.05

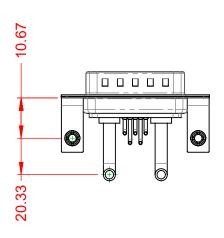
 $\begin{array}{ll} (\text{IF PRESENT}) \\ \text{SIGNAL CONTACT CURRENT RATING:} & 5A \text{ PER CONTACT} \\ \text{SIGNAL CONTACT RESISTANCE:} & 10 \text{m}\Omega \text{ MAX.} \end{array}$

INSULATOR RESISTANCE: DIELECTRIC WITHSTANDING VOLTAGE: -55°C ~ 125°C
IG: 30A (CURRENT)
ATING: 5A PER CONTACT
10mΩ MAX.
5000MΩ min.

1000V AC rms



			SW REFERENCE NO.: 629 COMBO ASSEMBLY		
	COMBINAT	DRAWN: C.B	DATE: JAN. 01/20	19	
			CHECKED:	DATE:	
	EDAC INC	THESE DRAWINGS AND SPECIFICATIONS ARE THE PROPERTY OF EDAC INC.,AND	SCALE: (IN C.A.D. 1:1)	SHEET 1 OF	2
	TORONTO, ONTA CANADA	OR USED AS THE BASIS FOR THE	DRAWING NUMBER: 629-7W2	-250-3TB	ISSUE
	YOUR CONNECTION TO QUALITY & SERVI	CE MANUFACTURE OR SALE OF APPARATUS WITHOUT WRITTEN PERMISSION.	PART NUMBER: 629-7W2	-250-3TB	1



COMPLIANT THIS SERIES THE EUROPH 2011/65/EU F

