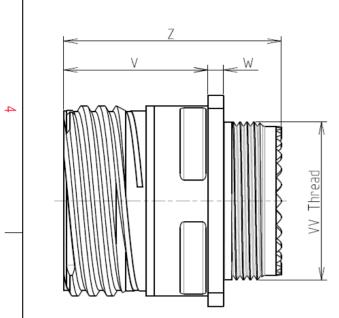
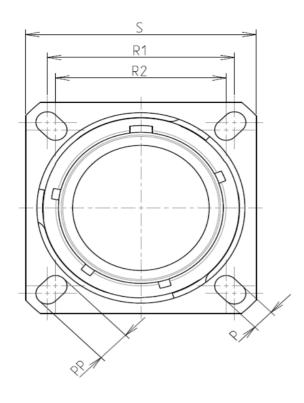
Ŧ	Q	нт. П	m	D	C C







LAYOUT SHOWN AS

Keying Shown as example

CHARACTERISTICS

-Salt Spray

BASIC SERIES:

SHELL SIZE : 15

SHELL TYPE : Square Flange Receptacle

PLATING : K = Passivated

Н

CONTACT TYPE : Standard Crimp Contact

-Mass

ω

 \sim

-Standard : Based on MIL-DTL-38999 Series III

-Shell Material : Stainless Steel -Shell Plating : Passivated -Insulator : Thermoplastic -Contacts : Copper Alloy : Silicon Elastomer -Seals & Grommet -Contact Plating : Gold over copper Alloy 0.8µm minimum -Durability : 500 Mating cycles -Delivered with Souriau contacts and Accessories : -65°C to +200°C -Temperature Range

: 500 hours

: 46.16 g ± 10%

8D 0

G

15

Κ

97

Ρ

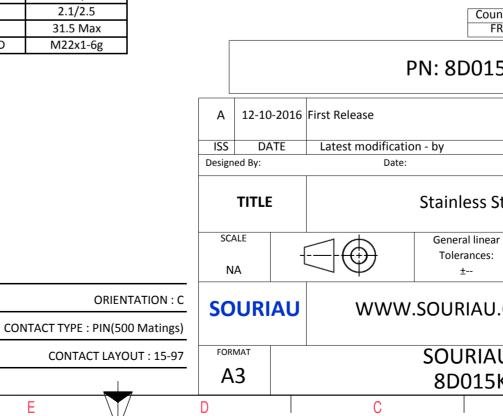
F

С

Connector dimension		
Dim	Nominal	
Р	3.25±0.2	
PP	4.39±0.2	
R1	24.61	
R2	23.01	
S	31±0.3	
V	20.83+0/-1.25	
W	2.1/2.5	
Z	31.5 Max	
VV THREAD	M22x1-6g	

Е

SOURIAU shall not be liable for due to a use of the Products the Specifications issued by either (professional recomment



	Φ		А		
					4
S EXA	AMPLE				3
s which er of t indation untry FR	non-conformit ch does not co che Parties or b on, technical n Jurisd	mply with by a third par	ty trol List		2
		CUSTOME	R DRAWING	MOD N°	
Steel Receptacle 8D series					
ar :			/ PROJECT 359		1
J.CC	.COM This document is the property of SOURIAU it must not be reproduced or communicated without permission				
	DRG N° 7PC-C			SHEET	
פאי	<u> </u>		A	_, _	J
	-	•			

	工	۵	וד	m		0
		Contact Layout				Panel Cutout
4		$\begin{array}{c} & & & & \\ & & & \\ & & & \\ & &$			Λ	SQUARE FLANGE RECEPTACLE (TYPE 0) REAR MOUNTING
	Contact position ID Locat (mm) A +065 (1.65) B +.178 (4.52) C +.230 (5.64) D +.178 (4.52) E +.065 (1.65) F 089 (2.26)	Y-axis position X-axis Y-axis (mm) ID (mm) (mm) +.234 (5.94) G 207 (5.26) 095 (2.41) +.178 (4.52) H 234 (5.94) +.005 (1.65) 023 (0.58) J 178 (4.52) +.178 (4.52) 178 (4.52) K 065 (1.65) +.234 (5.94) 234 (5.94) L 047 (1.19) +.081 (2.06) 235 (5.97) M +.047 (1.19) 081 (2.06)			بر م	
	Shell Arrangement Nu size no. cc 15 -97	Imber of Size Service Contact Supersedes ontacts contacts rating location <u>4 16 1 C.G.L.M All others</u> MS20052-97	_			Dim ØA
ى ت						ØAA R1 ØT
	-					
						SOURIAU shall not be liable for any due to a use of the Products whi the Specifications issued by either of (professional recommendati
N						Country FR
					A 12-10-20	PN: 8D015K
					ISS DATE Designed By:	Latest modification - by Date:
					TITLE	Stainless Ste
<u> </u>					SCALE NA	General linear Tolerances: ±
					SOURIA	J WWW.SOURIAU.C
				_	FORMAT A3	SOURIAU 8D015K9
	Н	G	F	E	D	C

