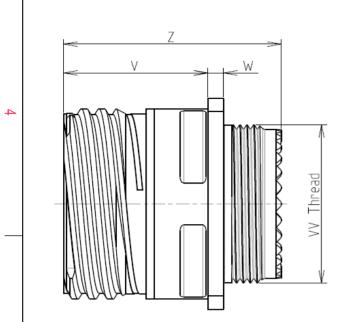
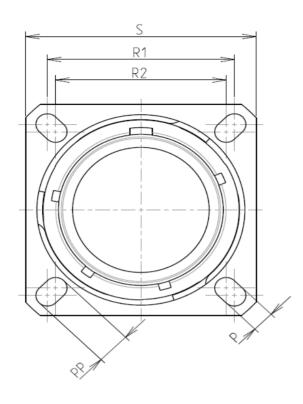

Ŧ	G	П	m	D	O







LAYOUT SHOWN AS

Keying Shown as example

CHARACTERISTICS

-Mass

BASIC SERIES:

SHELL SIZE : 19

PLATING : S = Nickel

Н

SHELL TYPE : Square Flange Receptacle

CONTACT TYPE : Standard Crimp Contact

ယ

-Standard : Based on MIL-DTL-38999 Series III

	-Shell Material	: Stainless Steel		
	-Shell Plating	: Nickel		
	-Insulator	: Thermoplastic		
	-Contacts	: Copper Alloy		
	-Seals & Grommet	: Silicon Elastomer		
N	-Contact Plating	: Gold over copper Alloy 0.8µm minimum		
	-Durability	: 500 Mating cycles		
	-Delivered with Souriau contacts and Accessories			
	-Temperature Range	 -65°C to +200°C 		
	-Salt Spray	: 500 hours		

: 81.28 g ± 10%

8D 0

G

19

S

11

S

F

D

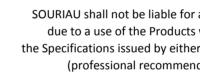
Connector dimension				
Dim	Nominal			
Р	3.25±0.2			
PP	4.93±0.2			
R1	29.36			
R2	26.97			
S	36.5±0.3			
V	20.83+0/-1.25			
W	2.1/2.5			
Z	31.5 Max			
VV THREAD	M28x1-6g			


ORIENTATION : D

CONTACT LAYOUT : 19-11

CONTACT TYPE : SOCKET(500 Matings)

Е





	ω		A		_	
					4	
S EXA	AMPLE				3	
s which er of t indation untry R	non-conformit ch does not co che Parties or b on, technical n Jurisd	mply with by a third part			2	
					-	
		CUSTOMER	RDRAWING	MOD N°		
Steel Receptacle 8D series						
ar			PROJECT			
			59 ument is the prop	perty of	1	
	.COM This document is the property of SOURIAU it must not be reproduced or communicated without permission					
	DRG N°			SHEET		
951	1SD-C			1/2	J	
	В		А			

