	A Product Line c Diodes Incorporate	if d	PERICOM		
SPECIFICATI	ON FOR	? A	PPROVAL		
CUSTOMER					
NOMINAL FREQUENCY		26.000000 MHz			
PRODUCT TYPE	TYPE FL 3.2	TYPE FL 3.2x2.5 SEAM SEALED CRYSTAL			
SPEC. NO. (P/N)		FL2600096			
CUSTOMER P/N					
ISSUE DATE		February 9, 2018			
VERSION		D			
APPROVED	PREPARED		QA		
Brenda	kelly		Dong Jang		
Diodes Incorporated No.2, Ziqiang 5th Rd., Zhongli Industr Zhongli Dist., Taoyuan City 32063, Ta TEL: 886-3-451-8888 FAX: 886-3-461-3865 https://www.diodes.com		*HF-H	ee S Compliant łalogen Free CH Compliant		

FL2600096

VER. D 9-Feb-18

VERSION HISTORY

Version No.	Version Date	Description	Notes	
А	May.19,2009	Initial Release		
В	Jul.7,2010	Changed Logo		
С	Jun.22,2011	Updated Suggested IR Reflow Profile & Format		
D	Feb.9,2018	Updated logo		



FL2600096

VER. D 9-Feb-18

ELECTRICAL SPECIFICATIONS

Item	Symbol	Specifications	Units	Notes
Nominal Frequency	Fn	26.000000	MHz	
Mode of Oscillation	MO	AT Cut-Fundamental		
Calibration Load Capacitance	CL	12	pF	
Calibration Tolerance	FL	±10	ppm	at 25℃±3℃
Operating Temperature Range	TR	-40 to +85	C	
Frequency Stability (Frequency Deviation over the Operating Temperature Range)	F/T	±20	ppm	Reference to the Frequency at 25°
Operating Drive Level		10	μW	
Maximum Drive Level		100	μW	
Equivalent Series Resistance	ESR	60	Ω	Max
Shunt Capacitance	C0	5	pF	Max
Aging at 25℃		±3	ppm	Max, 1st year
Storage Temperature		-55 to +125	C	
Insulation Resistance		500	MΩ	Min

* This product doesn't include harmful substance that stipulated by SONY SS-00259 Level 1 and S-AT2-001 Level 1 standard. RoHS Compliant (Pb - Free).



FL2600096

VER. D 9-Feb-18

Time

60~120 Sec 60~150 Sec

10 Sec

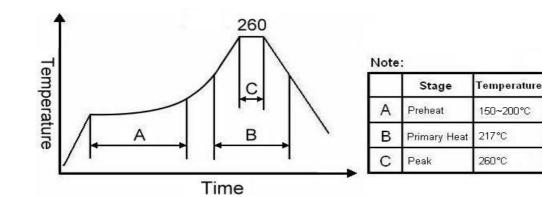
RELIABILITY SPECIFICATIONS

MECHANICAL AND ENVIRONMENTAL RATINGS:

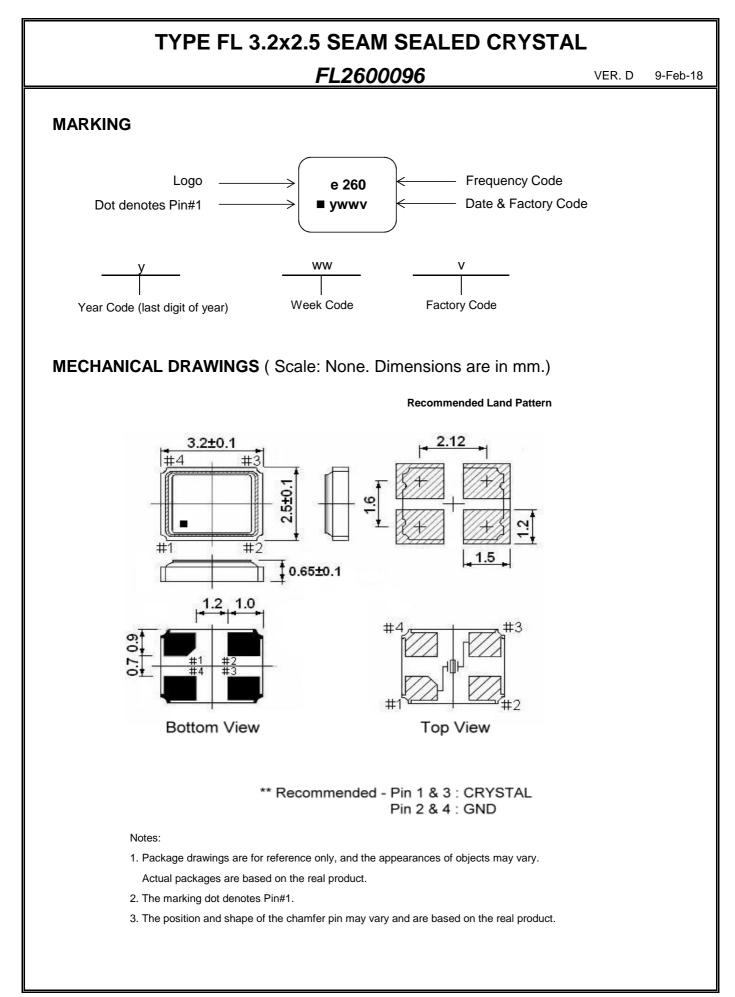
- a) FINE LEAK TEST: JESD22-A109 (Condition 1A)
- b) GROSS LEAK TEST: JESD22-A109 (Condition C)
- c) MOISTURE RESISTANCE: JESD22-A113
- d) SHOCK: JESD22-B104 (Condition B)
- e) SOLDERABILITY : (RoHS version): J-STD-002
- f) VIBRATION: JESD22-B103
- g) SOLVENT RESISTANCE: JESD22-B107
- h) RESISTANCE TO SOLDERING HEAT (RoHS version): J-STD-020D Table 5.2 Pb free devices (3 cycles max)

SUGGESTED IR REFLOW PROFILE

*As per IPC-JEDEC J-STD-020D





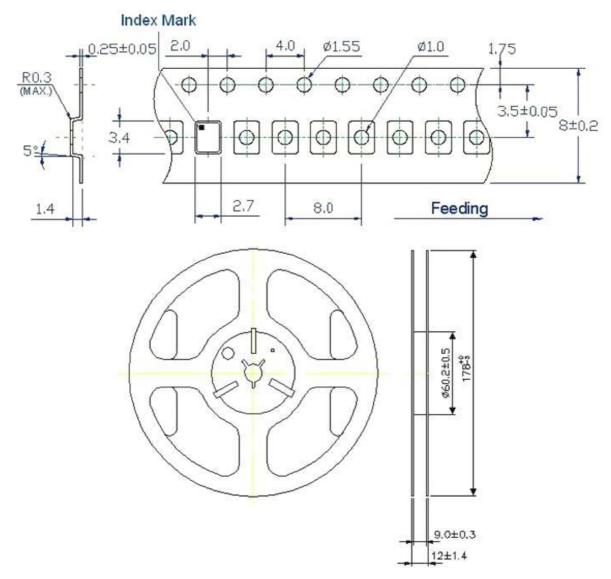




FL2600096

VER. D 9-Feb-18

Tape & Reel



- 1. 230mm minimum leafer which consist of carrier and/or tape followed by a minimum of 160mm of empty carrier tape sealed with cover tape.
- 2. 160mm minimum trailer of empty carrier tape sealed with cover tape.



