



SPDT Terminated Ramses SMA2.9 40GHz Latching Self-cut-off 28Vdc
Positive common Diodes Internal loads Pins terminals

PAGE 1/2 ISSUE 09-03-21 SERIE : SPDT ZC PART NUMBER : R585853210

#### **RF CHARACTERISTICS**

Frequency range : 0 - 40 GHz Impedance : 50 Ohms

Frequency (GHz)	DC - 6	6 - 12.4	12.4 - 18	18 - 26.5	26.5 - 40
VSWR max	1.30	1.40	1.50	1.70	1.90
Insertion loss max	0.30 dB	0.40 dB	0.50 dB	0.70 dB	0.80 dB
Isolation min	70 dB	60 dB	60 dB	55 dB	50 dB
Average power (*)	80 W	60 W	50 W	20 W	10 W

#### **ELECTRICAL CHARACTERISTICS**

Actuator : LATCHING
Nominal current \*\* : 160 mA

Actuator voltage (Vcc) : 28V (24 to 30V) / POSITIVE COMMON Terminals : solder pins (250°C max. / 30 sec.)

Self cut-off time : 40 ms < CT < 120 ms

# MECHANICAL CHARACTERISTICS

Connectors : SMA 2.9 female per MIL-C 39012

Life : 2 million cycles

## ENVIRONMENTAL CHARACTERISTICS

Operating temperature range : -40°C to +85°C
Storage temperature range : -55°C to +85°C

(\* Average power at 25°C per RF Path)

(\*\* At 25° C ±10%)

(\*\*\* Nominal voltage; 25° C)



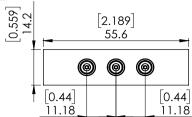
# **Technical Data Sheet**

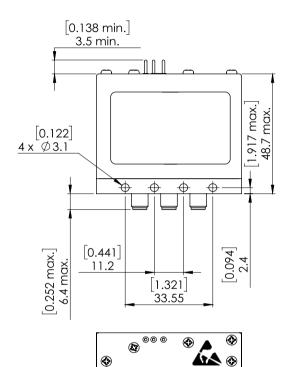


SPDT Terminated Ramses SMA2.9 40GHz Latching Self-cut-off 28Vdc
Positive common Diodes Internal loads Pins terminals

PAGE 2/2 ISSUE 09-03-21 SERIE : SPDT ZC PART NUMBER : R585853210

### **DRAWING**





LABEL

-2 -1 -6 0 - 40 GHz
Un : 28V

RADIALL®
R585853210
Lot : \_\_\_\_\_

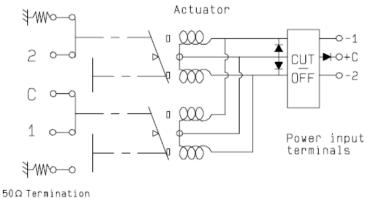
2 C 1

General tolerances: ±0,5 mm [0,02 in]

### SCHEMATIC DIAGRAM

RF input





Voltage	RF Continuity		
+C -1	C↔1 / 2↔50Ω		
+C -2	C↔2 / 1↔50Ω		