


Test and Measurement Performance Report

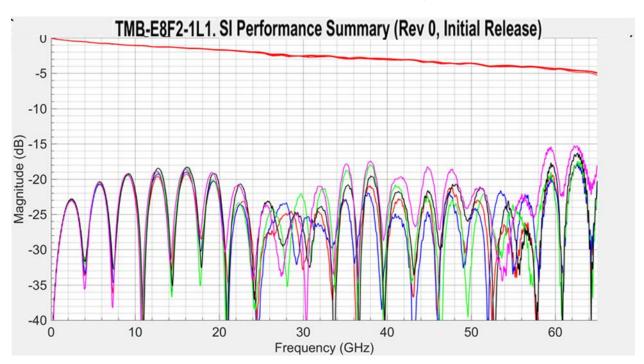
Part Number TMB-E8F2-1L1

(1.85mm Edge Launch Solderless Precision Connector)

Distribution: Internal & External Use



SI Performance Summary (Attenuation & Reflections, Single-Ended)



* 10 connectors are shown, measured in pairs. (5 measurements) For further details regarding testing setup, configurations please see the rest of the report.

REVISION:	ECN INFORMATION: EC No: N/A DATE: 07/ 10 / 2020	1.85mm Edge Precision Co CARLISLE IT CON	nnector (TMB-E8F		SHEET No. 1 of 10
DOCUMENT NUMBER:		SI ENGINEER:	DESIGN ENGINEER	ENGINEERING	MANAGER
RSI-TMB-E8F2-1L1_02		R.Stavoli	P. Volkov E.Soubh		ıbh
			TEMF	LATE FILENAME: SPM[SIZE_A](V.1).DOC




1.0 TEST SETUP AND DUT

Equipment, fixtures, and methods

Test method: All data measured from test PCB shown below and a N5227A PNA Network Analyzer

- Calibration was performed up to the 1.
 85mm adapters using calibration kit:
 85058B
- Data was swept from 10 MHz to 67GHz for 6700 points
- Data averaging was turned off.
- Data is not dembedded and includes the board trace/transition and two RF edge launch precision connectors



Assembly Description

- T&M PN: TMB-E8F2-1L1
- Carlisle DUT PCB: Edge
 Launch Precision Connector
 Test Board (Rev A)
- Industry Leading Supplier
 Edge Launch PCB
- Port 1: 1.85mm edge mount
- Port 2: 1.85mm edge mount



Testing Samples:

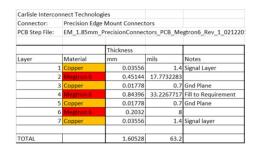
- 10 Samples
- 5 Channels
- 5 THRU Measurements (5 Channels = 10 samples) -> -Single-Ended

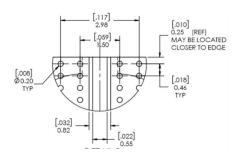
REVISION:	ECN INFORMATION: EC No: N/A DATE: 07/10 / 2020	1.85mm Edge Launch, Solderless Precision Connector (TMB-E8F2-1L1) CARLISLE IT CONFIDENTIAL			SHEET No. 2 of 10
DOCUMENT NUMBER:		SI ENGINEER:	DESIGN ENGINEER	ENGINEERING	<u>MANAGER</u>
RSI-TMB-E8F2-1L1_02		R.Stavoli	P. Volkov	E.Soubh	
	•		TEME	I ATE EII ENIAME: SOMI	SIZE AVV 1) DOC

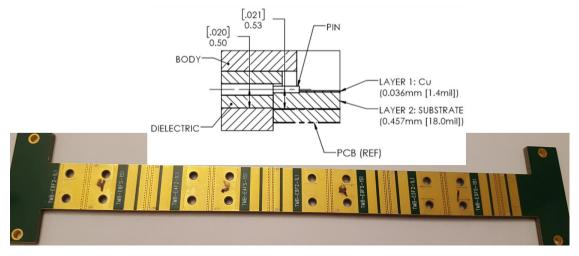


2.0 BOARD DETAILS & STACKUP

- <u>Carlisle Edge Launch Precision Connector Test Board</u>
 - o Revision A, Coplanar Waveguide
 - o Copper (traces, pads, ground) not all the way to the edge of the board
- Dielectric Material: Megtron6 (Dk.3.41, Df 0.004 @ 12Ghz)
 - Thickness: 0.457mm / 18 mil







- Industry Leading Supplier Edge Launch Test Board
 - Microstrip
- Dielectric Material: Rodgers 4003 (Dk. 3.38, Df 0.0027 @ 10Ghz)
 - Thickness: 0.2032mm / 8 mil

REVISION:	ECN INFORMATION: EC No: N/A DATE: 07/ 10 / 2020	1.85mm Edge Precision Co CARLISLE IT CON	3 of 10		
DOCUMENT NUMBER:		SI ENGINEER:	DESIGN ENGINEER ENGINEERING		G MANAGER
RSI-TMB-E8F2-1L1_02		R.Stavoli	P. Volkov E.Soubh		ubh
			TEMPLATE FILENAME: SPM[SIZE_A](V.1).L		n[SIZE_A](V.1).DOC



3.0 MEASUREMENT SET-UP

Measurements are not dembedded and include the two 1.85mm edge launch precision connectors, and the PCB (transition, traces)


Port 1:

TMB-E8F2-1L1 1.85mm Edge Launch Solderless Precision Connector # 1 A

Edge Launch Test Board

Port 2:

TMB-E8F2-1L1 1.85mm Edge Launch Solderless Precision Connector # 1 B

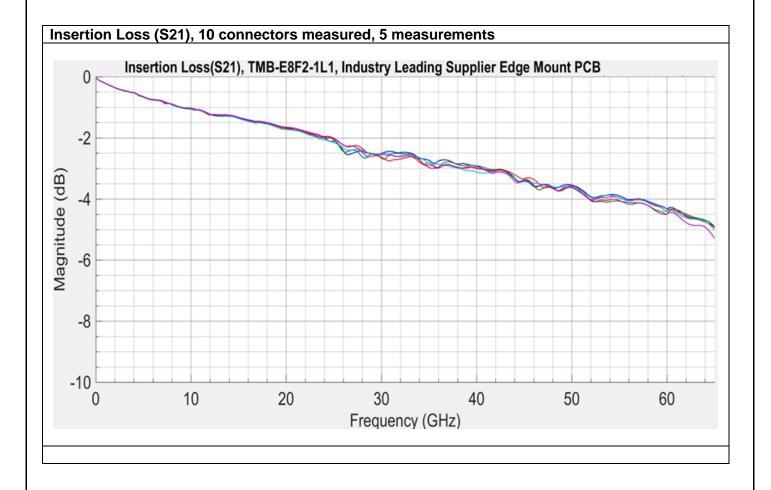




REVISION:	ECN INFORMATION: EC No: N/A DATE: 07/ 10 / 2020	1.85mm Edge Precision Co CARLISLE IT CON	nnector (TMB-E8F	ess F2-1L1)	<u>SHEET No.</u> 4 of 10
DOCUMENT NUMBER:		SI ENGINEER:	<u>DESIGN ENGINEER</u>	ENGINEERING	<u>G MANAGER</u>
RSI-TMB-E8F2-1L1_02		R.Stavoli	P. Volkov E.Sou		ubh
			TEMF	LATE FILENAME: SPM	I[SIZE_A](V.1).DOC

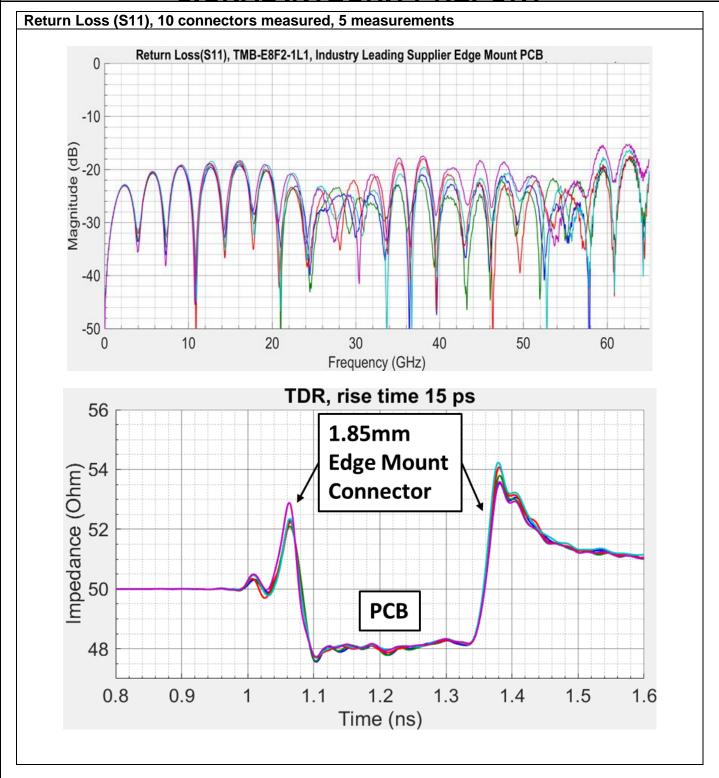


4.0 SIGNAL INTEGRITY RESULTS (INDUSTRY LEADING SUPPLIER PCB ,8MIL DIELECTRIC THICKNESS)



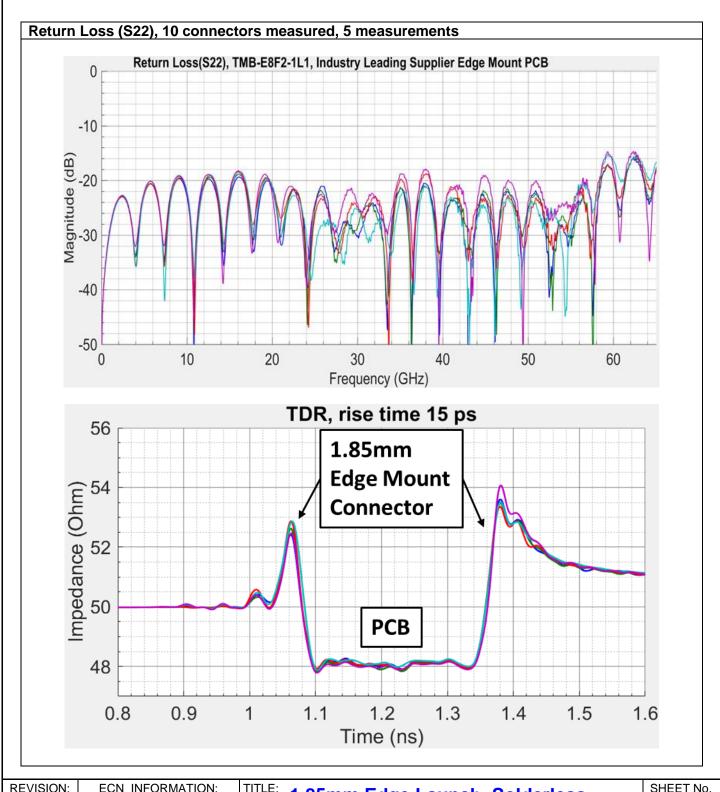
REVISION:	ECN INFORMATION: EC No: N/A DATE: 07/ 10 / 2020	1.85mm Edge Precision Co CARLISLE IT CON	nnector (TMB-E8F		5 of 10
DOCUMEN [*]	ΓNUMBER:	SI ENGINEER:	DESIGN ENGINEER	ENGINEERING	G MANAGER
RSI-TMB-E8F2-1L1_02		R.Stavoli	P. Volkov E.Soubh		ubh
			TEMF	LATE FILENAME: SPN	M[SIZE_A](V.1).DOC





RI	EVISION: 2	EC No: N/A DATE: 07/ 10 / 2020	1.85mm Edge Precision Co CARLISLE IT CON	6 of 10		
D	DOCUMENT NUMBER:		SI ENGINEER:	DESIGN ENGINEER	ENGINEERING	G MANAGER
	RSI-TMB-E8F2-1L1_02		R.Stavoli	P. Volkov	E.Soubh	
				TEMPLATE FILENAME: SPM[SIZE_A](V.1).DOC		




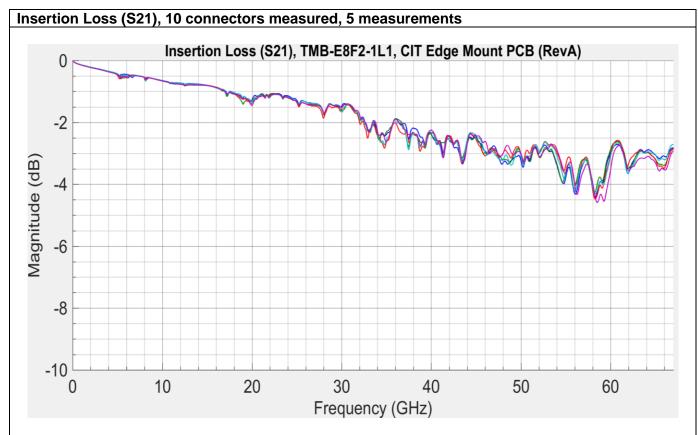


2	EC No: N/A DATE: 07/10 / 2020	Precision Co CARLISLE IT CON	7 of 10		
DOCUME	NT NUMBER:	SI ENGINEER: DESIGN ENGINEER ENGINEERI		ENGINEERING	<u> MANAGER</u>
RSI-TMB-E8F2-1L1_02		R.Stavoli	P. Volkov E.Soubh		ubh
	TEMPLATE FILENAME: S		LATE FILENAME: SPM	[SIZE_A](V.1).DOC	



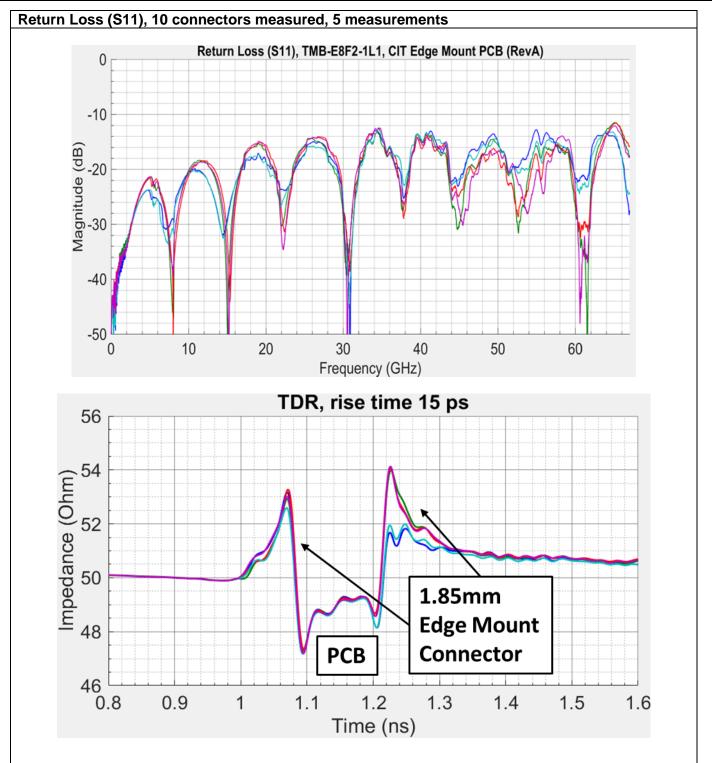
5.0 SIGNAL INTEGRITY RESULTS (CIT PCB, 18MIL DIELECTRIC THICKNESS)





REVISION:	ECN INFORMATION: EC No: N/A DATE: 07/ 10 / 2020	1.85mm Edge Precision Co CARLISLE IT CON	8 of 10		
DOCUMENT NUMBER:		SI ENGINEER:	DESIGN ENGINEER	ENGINEERING	<u>G MANAGER</u>
RSI-TMB-E8F2-1L1_02		R.Stavoli	P. Volkov E.Soubh		ubh
			TEMF	LATE FILENAME: SPM	[SIZE_A](V.1).DOC

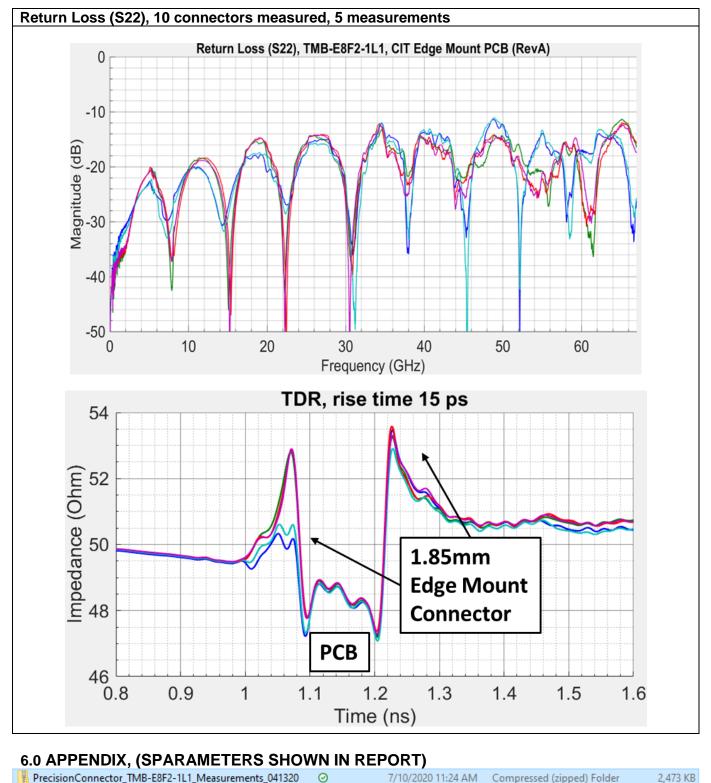




REVISION:	EC No: N/A DATE: 07/ 10 / 2020	1.85mm Edge Precision Co CARLISLE IT CON	9 of 10		
DOCUMENT NUMBER:		SI ENGINEER: DESIGN ENGINEER ENGINEERIN		ENGINEERING	G MANAGER
RSI-TMB-E8F2-1L1_02		R.Stavoli	P. Volkov	E.Soubh	
			TEMPLATE FILENAME: SPM[SIZE_A](V.1).DOC		



Y REPORT SIGNAL INT



PrecisionConnector_TMB-E8F2-1L1_Measurements_041320

ECN INFORMATION: TITLE: **REVISION:** 1.85mm Edge Launch, Solderless EC No: N/A **Precision Connector (TMB-E8F2-1L1)** 2 **CARLISLE IT CONFIDENTIAL** DATE: 07/10/2020 **DOCUMENT NUMBER:**

SHEET No. 10 of 10

RSI-TMB-E8F2-1L1 02

SI ENGINEER: R.Stavoli

DESIGN ENGINEER P. Volkov

ENGINEERING MANAGER E.Soubh

TEMPLATE FILENAME: SPM[SIZE_A](V.1).DOC