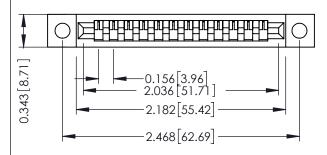
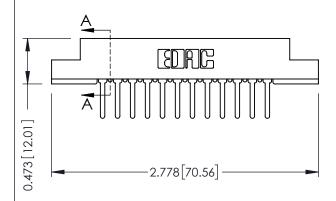
Mounting Option .128 (3.25) Dia. Mounting Holes **Contact Detail**

PC Tail .046x.013(1.17x0.33) - Tail LG=.358(9.09) .156 [3.96] Contact Spacing x .200 [5.08] Row Spacing THIS IS A C.A.D. GENERATED DRAWING DO NOT MAKE MANUAL REVISIONS TO MASTER.



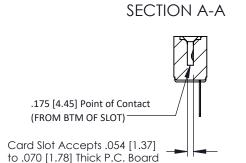
ORIGINAL





See Accompanying Pages for:

- **Contact Bend Details**
- **Mounting Options**



ACAD REFERENCE NO.

Part Number: 357-012-427-102 **EDAC INC** TORONTO, ONTARIO CANADA OR USED AS THE BASIS FOR THE YOUR CONNECTION TO QUALITY & SERVICE

307 / 357 Card Edge Connector

THESE DRAWINGS AND SPECIFICATIONS ARE THE PROPERTY OF EDAC INC.,AND SHALL NOT BE REPRODUCED,OR COPIED MANUFACTURE OR SALE OF APPARATUS WITHOUT WRITTEN PERMISSION.

DRAWN: J.LEE DATE: AUG. 11/09
OUEOUED DATE
CHECKED: DATE:
SCALE: NTS SHEET 1 OF 3
DRAWING NUMBER ISSUE
307 Assembly

307 ENG MASTER



