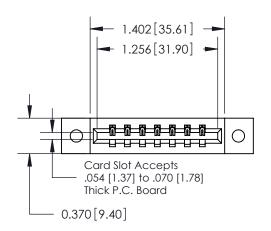
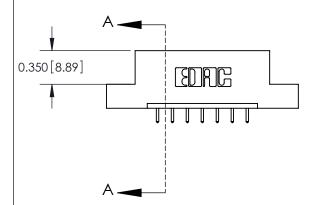
**Mounting Option** 

02-.128 (3.25) Dia. Mounting Holes

## **Contact Detail**

521-P.C. Tail .025 Sq.(0.64 Sq.) - Tail LG=.150(3.81) .156 [3.96] Contact Spacing x .200 [5.08] Row Spacing





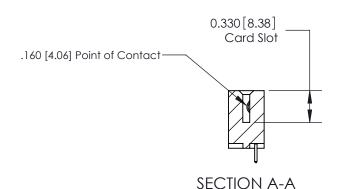
**See Accompanying Pages for: Contact Bend Details** 

THIS IS A C.A.D. GENERATED DRAWING DO NOT MAKE MANUAL REVISIONS TO MASTER.



ISSUE NUMBER

ORIGINAL



837/887 Series High Temp Card Edge Connector Part Number: 887-007-521-102

YOUR CONNECTION TO QUALITY & SERVICE

**EDAC INC** TORONTO, ONTARIO CANADA

THESE DRAWINGS AND SPECIFICATIONS ARE THE PROPERTY OF EDAC INC., AND SHALL NOT BE REPRODUCED, OR COPIED OR USED AS THE BASIS FOR THE MANUFACTURE OR SALE OF APPARATUS WITHOUT WRITTEN PERMISSION.

| ACAD REFERENCE NO. | 837 ENG MASTER   |  |  |
|--------------------|------------------|--|--|
| DRAWN: J.LEE       | DATE: OCT. 06/09 |  |  |
| CHECKED:           | DATE:            |  |  |
| SCALE: NTS         | SHEET 1 OF 2     |  |  |
| DRAWING NUMBER     | ISSUE            |  |  |
| 837 Assembly       | 1                |  |  |



ISSUE NUMBER

ORIGINAL

1



|  | 837/887 Series High Temp Card Edge Connector<br>Contact Bend Detail |   | ACAD REFERENCE | NO. 837 EN | 837 ENG MASTER   |  |
|--|---|---|----------------|------------|------------------|--|
|  |   |   | DRAWN: J.LEE   | DATE: OC   | DATE: OCT. 06/09 |  |
|  |   |   | CHECKED:       | DATE:      | DATE:            |  |
|  | EDAC INC THESE DRAWINGS AND SPEC                                    | THESE DRAWINGS AND SPECIFICATIONS   | SCALE: NTS     | SHEET      | 2 <b>OF</b> 2    |  |
|  | TORONTO, ONTARIO  | ARE THE PROPERTY OF EDAC INC.,AND SHALL NOT BE REPRODUCED,OR COPIED                       | DRAWING NUMBER |            | ISSUE            |  |
|  | YOUR CONNECTION TO QUALITY & SERVICE                                | OR USED AS THE BASIS FOR THE MANUFACTURE OR SALE OF APPARATUS WITHOUT WRITTEN PERMISSION. | 837 Assembly   |            | 1                |  |