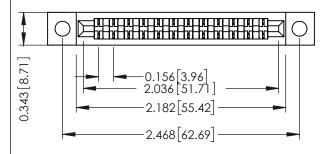
Mounting Option .128 (3.25) Dia. Mounting Holes **Contact Detail**

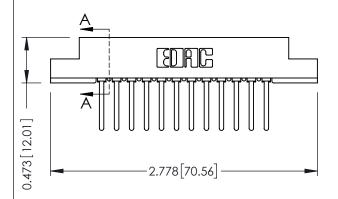
Wire Wrap .046x.014(1.17x0.36) - Tail LG=.495(12.57) .156 [3.96] Contact Spacing x .200 [5.08] Row Spacing

THIS IS A C.A.D. GENERATED DRAWING DO NOT MAKE MANUAL REVISIONS TO MASTER.



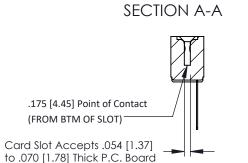
ISSUE NUMBER ORIGINAL





See Accompanying Pages for:

- **Contact Bend Details**
- **Mounting Options**



ACAD REFERENCE NO.

NTS

DRAWING NUMBER

J.LEE

307 Assembly

DRAWN:

SCALE:

CHECKED:

307 ENG MASTER

OF 3

ISSUE

DATE: AUG. 11/09

DATE:

SHEET

307 / 357 Card Edge Connector Part Number: 307-012-441-102 **EDAC INC** THESE DRAWINGS AND SPECIFICATIONS ARE THE PROPERTY OF EDAC INC.,AND TORONTO, ONTARIO SHALL NOT BE REPRODUCED, OR COPIED CANADA OR USED AS THE BASIS FOR THE MANUFACTURE OR SALE OF APPARATUS YOUR CONNECTION TO QUALITY & SERVICE

WITHOUT WRITTEN PERMISSION.



