
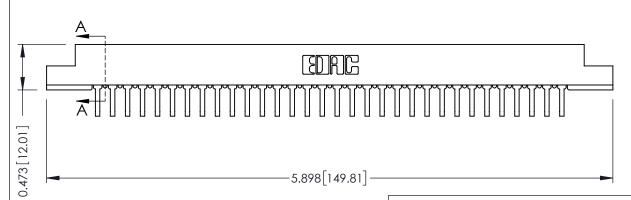
**Mounting Option** .128 (3.25) Dia. Mounting Holes **Contact Detail** 

90 Degree Bend (Code 422 and 440 Contacts)

.156 [3.96] Contact Spacing x .200 [5.08] Row Spacing

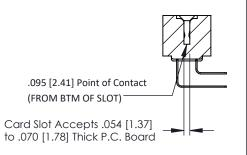






## SECTION A-A

307 ENG MASTER



**See Accompanying Pages for:** 

- **Contact Bend Details**
- **Mounting Options**

307 / 357 Card Edge Connector
Part Number: 357-064-458-202

YOUR CONNECTION TO QUALITY & SERVICE

J.LEE DATE: AUG. 11/09 NTS SHEET 1 OF 3 307 Assembly



