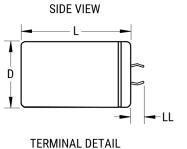


ELG478M100AT4AA

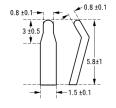
ELG, Aluminum Electrolytic, 4,700 uF, 20%, 100 VDC, -40/+105°C

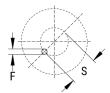






PCB LAYOUT





Click here for the 3D model.

Dimensions		
D	35mm +1mm	
L	40mm +2mm	
S	10mm +/-0.5mm	
LL	5.8mm +/-1mm	
F	15mm +/-0 1mm	

L	40mm +2mm
S	10mm +/-0.5mm
LL	5.8mm +/-1mm
F	1.5mm +/-0.1mm

Bulk, Bag

Packaging Specifications

Packaging

General Information		
Series	ELG	
Dielectric	Aluminum Electrolytic	
Description	Snap-In, Aluminum Electrolytic	
RoHS	Yes	
Lead	2 Pin	
AEC-Q200	No	

Specifications	
Capacitance	4,700 uF
Capacitance Tolerance	20%
Voltage DC	100 VDC, 125 VDC (Surge)
Temperature Range	-40/+105°C
Rated Temperature	105°C
Life	2000 Hrs
Ripple Current	3200 mAmps (120Hz)
Leakage Current	3000 uA (5min 20°C)

Statements of suitability for certain applications are based on our knowledge of typical operating conditions for such applications, but are not intended to constitute - and we specifically disclaim - any warranty concerning suitability for a specific customer application or use. This Information is intended for use only by customers who have the requisite experience and capability to determine the correct products for their application. Any technical advice inferred from this Information or otherwise provided by us with reference to the use of our products is given gratis, and we assume no obligation or liability for the advice given or results obtained.