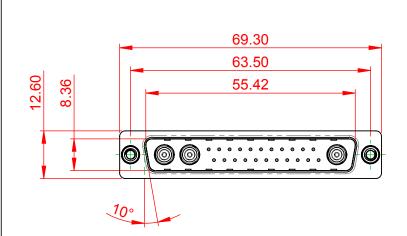


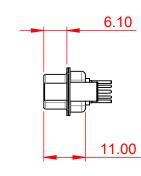
THIS IS A C.A.D. GENERATED DRAWING DO NOT MAKE MANUAL REVISIONS TO MASTER.



ISS	SUE	NUMBER
ORIGINAL		

(1)





NOTES:

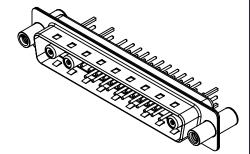
MATERIAL:

HOUSING: THERMOPLASTIC POLYESTER, UL94V-0 SHELL: STEEL, Sn or Ni PLATED CONTACT: COPPER ALLOY SEE ORDERING GUIDE FOR PLATING

OPERATING TEMPERATURE: -55°C ~ 125°C

T	Ţ	ÌЩ		juui	ĴŰŰŰ	T	

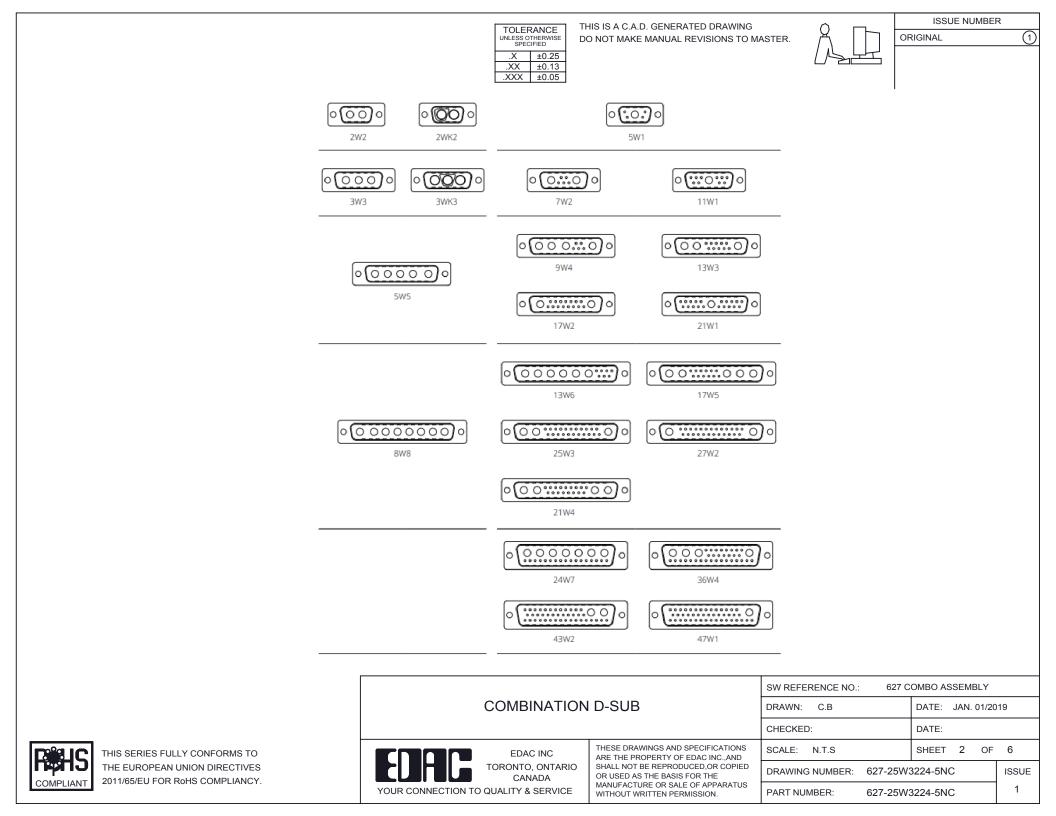
 $\label{eq:signal_contact_current rating: 5A per contact} $$ Signal contact resistance: 10m $$ Max.$$ INSULATOR RESISTANCE: 5000M $$ min.$$ DIELECTRIC$$ WITHSTANDING VOLTAGE: 1000V $$ AC rms$$ The second second$



		SW REFER	SW REFERENCE NO.: 627 COMBO ASSEMBLY					
COMBINATION D-SUB			DRAWN: C.B			DATE: JAN. 01/2019		019
				CHECKED:			DATE:	
	EDAC INC	THESE DRAWINGS AND SPECIFICATIONS ARE THE PROPERTY OF EDAC INCAND	SCALE: ((IN C.A.D. 1:1)	SHEET	1 OF	4
TORONTO, ONTARIO	SHALL NOT BE REPRODUCED, OR COPIED OR USED AS THE BASIS FOR THE	DRAWING I	NUMBER:	627-25W3	3224-5NC		ISSUE	
YOUR CONNECTION TO	QUALITY & SERVICE	MANUFACTURE OR SALE OF APPARATUS WITHOUT WRITTEN PERMISSION.	PART NUM	BER:	627-25W3	3224-5NC		1



THIS SERIES FULLY CONFORMS TO THE EUROPEAN UNION DIRECTIVES 2011/65/EU FOR RoHS COMPLIANCY.



THIS IS A C.A.D. GENERATED DRAWING TOLERANCE UNLESS OTHERWISE SPECIFIED DO NOT MAKE MANUAL REVISIONS TO MASTER. .X ±0.25 .XX ±0.13 .XXX ±0.05



(1)



3W3 / 3WK3

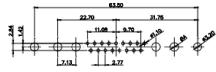
5W1 Male/Female

7W2 Male/Female





21W4 Male/Female





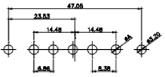
627-25W3224-5NC

47.05 -23.03 				31.75	ese
	1	1W1 Male/Female	27W2 Male/Fema	le	
47.06 47.06 14.48 14.48 90 9520 6.388 6.3888 6.3888 6.388 6.3888 6.3888 6.	Female 53.50 72.83 72.83 72.97 72.97 72.97 9^{30} 73^{30} 73^{30} 73^{30} 73^{30} 73^{30}	33.30 16.65 9.70 4.31 9.70 4.31 9.70 4.31 9.70 4.31 9.70 4.31 9.70 4.31 9.70 4.31 9.70		8350 31.75 2 +++++++ +++++++ 2 2 31.75 2 	
CURRENT RATING / ØA 10A / 2.2 20A / 3.3 30A / 3.7 40A / 4.2	1	7W2 Male/Female	21W1 Male/Fema	47.05 2 23.03 24 90 4 4 4 4 4 4 4 4 4 4 4 4 4	<i>B</i>
COMBINATION D-SUB			SW REFERENCE NO.: 627 C	COMBO ASSEMBLY	019
THIS SERIES FULLY CONFORMS TO	EDAC INC	THESE DRAWINGS AND SPECIFICATIONS ARE THE PROPERTY OF EDAC INC.,AND	SCALE: N.T.S	SHEET 3 OF	4
THE EUROPEAN UNION DIRECTIVES 2011/65/EU FOR RoHS COMPLIANCY.	CANADA TORONTO, ONTAR	OR USED AS THE BASIS FOR THE MANUFACTURE OR SALE OF APPARATUS	DRAWING NUMBER: 627-25W	/3224-5NC	ISSUE
	YOUR CONNECTION TO QUALITY & SERVIC	E WITHOUT WRITTEN PERMISSION.	PART NUMBER: 627-25W	/3224-5NC	1

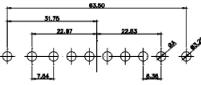
5W5 Male

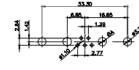
5W5 Female

COMPLIANT



8W8 Male





WITHOUT WRITTEN PERMISSION.

 TOLERANCE
 THIS IS A C.A.D. GENERATED DRAWING

 UNLESS OTHERWISE
 DO NOT MAKE MANUAL REVISIONS TO MASTER.

 .X
 ±0.25

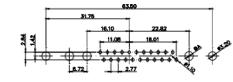


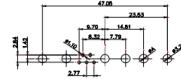




25W3 Male

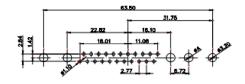








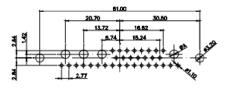
36W4 Female



13W3 Male



36W4 Male



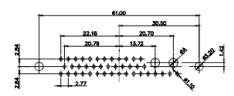




13W6 Male



43W2 Male

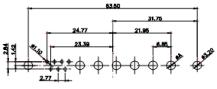




.XX ±0.13 .XXX ±0.05

9W4 Female

13W3 Female



43W2 Female

47W1 Female



17W5 Male

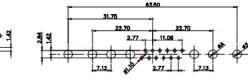
COMPLIANT

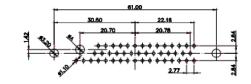




2.77







		SW REFERENCE NO.: 627 COMBO ASSEMBLY			
	COMBINATION	DRAWN: C.B	DATE: JAN. 01/20)19	
		CHECKED:	DATE:		
THIS SERIES FULLY CONFORMS TO THE EUROPEAN UNION DIRECTIVES 2011/65/EU FOR RoHS COMPLIANCY.	EDAC INC	THESE DRAWINGS AND SPECIFICATIONS ARE THE PROPERTY OF EDAC INC.,AND SHALL NOT BE REPRODUCED,OR COPIED OR USED AS THE BASIS FOR THE MANUFACTURE OR SALE OF APPARATUS WITHOUT WRITTEN PERMISSION.	SCALE: N.T.S	SHEET 4 OF	4
	TORONTO, ONTARIO CANADA		DRAWING NUMBER: 627-25W	3224-5NC	ISSUE
	YOUR CONNECTION TO QUALITY & SERVICE		PART NUMBER: 627-25W	3224-5NC	1