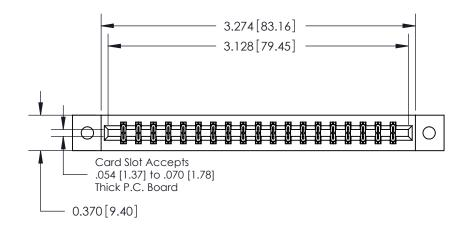
**Mounting Option** 

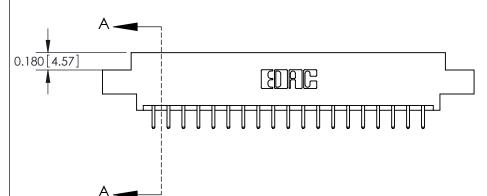
02-.128 (3.25) Dia. Mounting Holes

## **Contact Detail**

520-P.C. Tail .030x.018(0.76x0.46) - Tail LG=.175(4.45)

.156 [3.96] Contact Spacing x .200 [5.08] Row Spacing



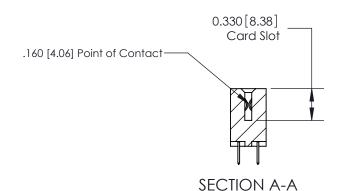


THIS IS A C.A.D. GENERATED DRAWING DO NOT MAKE MANUAL REVISIONS TO MASTER.



ISSUE NUMBER

ORIGINAL



**See Accompanying Pages for:** 

**Contact Bend Details** 

837/887 Series High Temp Card Edge Connector Part Number: 887-038-520-802

	EDAC INC		
	TORONTO, ONTARIO		
	CANADA		
YOUR CONNECTION TO	O QUALITY & SERVICE		

**EDAC INC** TORONTO, ONTARIO CANADA

THESE DRAWINGS AND SPECIFICATIONS ARE THE PROPERTY OF EDAC INC., AND SHALL NOT BE REPRODUCED, OR COPIED OR USED AS THE BASIS FOR THE MANUFACTURE OR SALE OF APPARATUS WITHOUT WRITTEN PERMISSION.

ACAD REFERENCE NO.	837 ENG MASTER		
DRAWN: J.LEE	DATE: OCT. 06/09		
CHECKED:	DATE:		
SCALE: NTS	SHEET 1 OF 2		
DRAWING NUMBER	ISSUE		
837 Assembly	1		



ISSUE NUMBER

ORIGINAL

1



	837/887 Series High Temp Card Edge Connector		ACAD REFERENCE	NO. 837 EN	837 ENG MASTER	
Contact Bend Detail		DRAWN: J.LEE	DATE: OC	DATE: OCT. 06/09		
	Confact bend Defail		CHECKED:	DATE:	DATE:	
EDAC INC THESE DRAWIN	THESE DRAWINGS AND SPECIFICATIONS	SCALE: NTS	SHEET	2 <b>OF</b> 2		
	CANADA OR USED AS THE BASIS FOR THE	SHALL NOT BE REPRODUCED, OR COPIED	DRAWING NUMBER		ISSUE	
		MANUFACTURE OR SALE OF APPARATUS	837 Assembly		1	