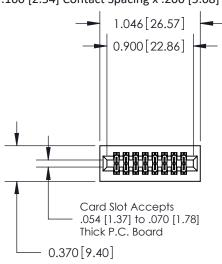
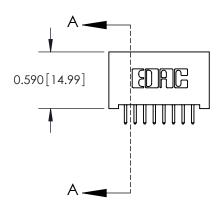
Mounting Option

01-No Mounting Lugs

Contact Detail

521-P.C. Tail .025 Sq.(0.64 Sq.) - Tail LG=.160(4.06) .100 [2.54] Contact Spacing x .200 [5.08] Row Spacing





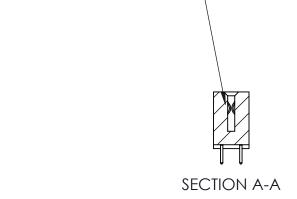
See Accompanying Pages for:

- **Contact Bend Details**
- **Mounting Options**



1

.240 [6.10] Point of Contact-



842/892 Series High Temp Card Edge Connector
Part Number: 892-016-521-201



	DRAWN: J.LEE	DATE: OCT. 06/09
CHECKED:		DATE:
	SCALE: NTS	SHEET 1 OF 3
0	DRAWING NUMBER	ISSUE

ACAD REFERENCE NO. 842 ENG MASTER

842 Assembly

THIS IS A C.A.D. GENERATED DRAWING DO NOT MAKE MANUAL REVISIONS TO MASTER

ORIGINAL (1)



842/892 Series High Temp Card Edge Connector Contact Bend Detail			ACAD REFERENCE NO. 842 ENG MASTER			
			J.LEE	DATE: OC	T. 06/09	
):	DATE:		
EDAC INC	THESE DRAWINGS AND SPECIFICATIONS ARE THE PROPERTY OF EDAC INCAND	SCALE:	NTS	SHEET :	2 OF 3	
	CANADA CANADA SHALL NOT BE REPRODUCED, OR COPIES OR USED AS THE BASIS FOR THE MANUFACTURE OR SALE OF APPARATUS		NUMBER		ISSUE	
			42 Assembly		1	

THIS IS A C.A.D. GENERATED DRAWING
DO NOT MAKE MANUAL REVISIONS TO MASTER



ISSUE NUMBER

ORIGINAL

1



842/892 Series High Temp Card Edge Co Mounting Options	DRAWN: J.LEE DATE: OCT. 06/09 CHECKED: DATE:
EDAC INC THESE DRAWINGS AND S ARE THE PROPERTY OF	
	DUCED,OR COPIED DRAWING NUMBER ISSUE
YOUR CONNECTION TO QUALITY & SERVICE WITHOUT WRITTEN PERMI	