Mounting Option

Contact Detail

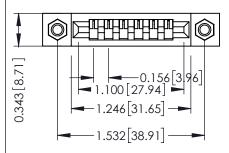
M3-0.5 Metric Threaded Inserts

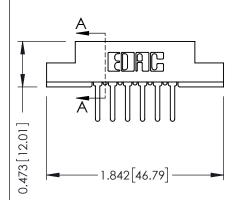
PC Tail .046x.013(1.17x0.33) - Tail LG=.358(9.09) .156 [3.96] Contact Spacing x .200 [5.08] Row Spacing

THIS IS A C.A.D. GENERATED DRAWING DO NOT MAKE MANUAL REVISIONS TO MASTER.



ISSUE NUMBER 1 ORIGINAL





See Accompanying Pages for:

- **Contact Bend Details**
- **Mounting Options**

SECTION A-A

307 ENG MASTER

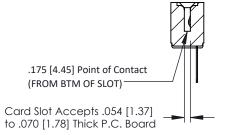
OF 3

ISSUE

DATE: AUG. 11/09

DATE:

SHEET 1



307 Assembly

307 / 357 Card Edge Connector Part Number: 357-006-427-107			ACAD REFERENCE NO.
			DRAWN: J.LEE
			CHECKED:
	EDAC INC	THESE DRAWINGS AND SPECIFICATIONS ARE THE PROPERTY OF EDAC INC.,AND SHALL NOT BE REPRODUCED,OR COPIED OR USED AS THE BASIS FOR THE	SCALE: NTS
	TORONTO, ONTARIO		DRAWING NUMBER
	CANADA	OR USED AS THE BASIS FOR THE	

YOUR CONNECTION TO QUALITY & SERVICE

MANUFACTURE OR SALE OF APPARATUS

WITHOUT WRITTEN PERMISSION.



