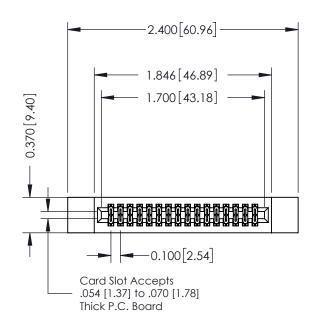
Mounting Option

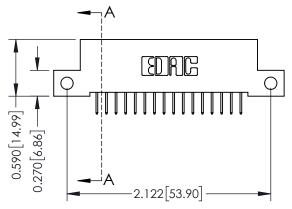
12-.128 (3.25) Dia. Side Mounting Holes

Contact Detail

524-P.C. Tail .018 Sq.(0.46 Sq.) - Tail LG=.185(4.70) .100 [2.54] Contact Spacing x .200 [5.08] Row Spacing







342 / 392 Card Edge Connector Part Number: 392-032-524-212

YOUR CONNECTION TO QUALITY & SERVICE

	CHECKED:	DATE:	
S VD VIED	SCALE: NTS	SHEET	1 OF 3
	DRAWING NUMBER		ISSUE
	342 Assembly		1

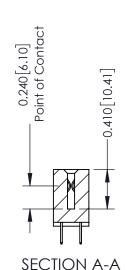
J.LEE

342 ENG MASTER

DATE: OCT. 06/09

See Accompanying Pages for:

- **Contact Bend Details**
- **Mounting Options**



THIS IS A C.A.D. GENERATED DRAWING DO NOT MAKE MANUAL REVISIONS TO MASTER. ISSUE NUMBER

ORIGINAL

1



342 / 392 Series Card Edge Connector Contact Bend Detail			ACAD REFERENCE NO. 342 ENG MASTER			
			J.LEE	DATE: OCT. 06/09		
			CHECKED:		DATE:	
TORONTO, ONTARIO ARE THE SHALL N	ARE THE DROBERTY OF EDAG ING AND	SCALE:	NTS	SHEET :	2 OF 3	
		DRAWING	NUMBER		ISSUE	
		3	42 Assembly		1	

THIS IS A C.A.D. GENERATED DRAWING DO NOT MAKE MANUAL REVISIONS TO MASTER



ISSUE NUMBER

ORIGINAL

1



342 / 392 Card Edge Conne	ACAD REFERENCE NO. 342 ENG MASTER				
Mounting Options	DRAWN: J.LEE	DATE: OCT. 06/09			
Moorning Opnoris		CHECKED:	DATE:		
	THESE DRAWINGS AND SPECIFICATIONS	SCALE: NTS	SHEET :	3 OF 3	
TORONTO, ONTARIO	TORONTO, ONTARIO CANADA INECTION TO QUALITY & SERVICE TORONTO, ONTARIO CANADA SERVICE ARE THE PROPERTY OF EDAC INC., AND SALE THE PROP	DRAWING NUMBER	•	ISSUE	
		342 Assembly		1	