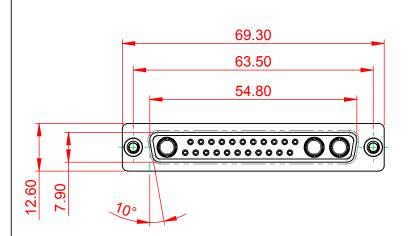
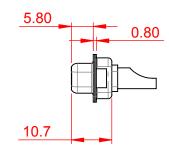


THIS IS A C.A.D. GENERATED DRAWING DO NOT MAKE MANUAL REVISIONS TO MASTER.

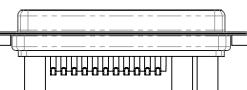


ISSUE NUMBER ORIGINAL (1)









NOTES:

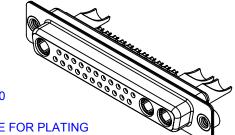
MATERIAL:

HOUSING: THERMOPLASTIC POLYESTER, UL94V-0 SHELL: STEEL, Sn or Ni PLATED CONTACT: COPPER ALLOY SEE ORDERING GUIDE FOR PLATING

OPERATING TEMPERATURE: -55°C ~ 125°C

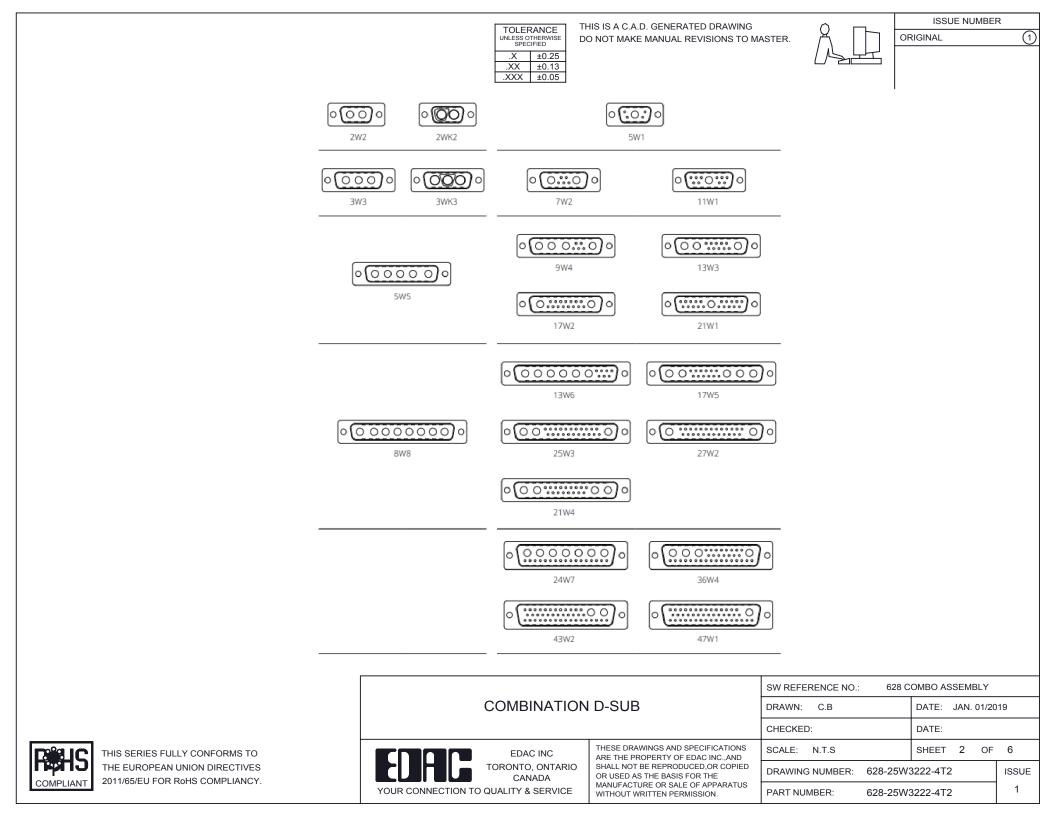
SIGNAL CONTACT CURRENT RATING: 5A PER CONTACT SIGNAL CONTACT RESISTANCE: 10mQ MAX. INSULATOR RESISTANCE: 5000MΩ min. DIELECTRIC WITHSTANDING VOLTAGE: 1000V AC rms

	COMBINATION D-SUB		SW REFERENCE NO.: 628 COMBO ASSEMBLY			
			DRAWN: C.B	DATE: JAN. 01/20	19	
			CHECKED:	DATE:		
	EDAC INC	THESE DRAWINGS AND SPECIFICATIONS ARE THE PROPERTY OF EDAC INC.,AND	SCALE: (IN C.A.D. 1:1)	SHEET 1 OF	4	
YOUF	YOUR CONNECTION TO QUALITY & SERVICE	SHALL NOT BE REPRODUCED, OR COPIED OR USED AS THE BASIS FOR THE MANUFACTURE OR SALE OF APPARATUS WITHOUT WRITTEN PERMISSION.	DRAWING NUMBER: 628-25W3222-4T2		ISSUE	
			PART NUMBER: 628-25W	3222-4T2	1	





THIS SERIES FULLY CONFORMS TO THE EUROPEAN UNION DIRECTIVES 2011/65/EU FOR RoHS COMPLIANCY.



THIS IS A C.A.D. GENERATED DRAWING TOLERANCE UNLESS OTHERWISE SPECIFIED DO NOT MAKE MANUAL REVISIONS TO MASTER. .X ±0.25 .XX ±0.13 .XXX ±0.05



 $\overline{(1)}$

2W2 / 2WK2

3W3 / 3WK3

5W1 Male/Female

7W2 Male/Female





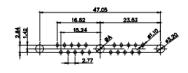
21W4 Male/Female



27W2 Male/Female



21W1 Male/Female

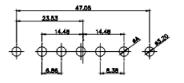


	SW REFERENCE NO.: 628 COMBO ASSEMBLY			
COMBINATION	DRAWN: C.B	DATE: JAN. 01/20	19	
	CHECKED:	DATE:		
EDAC INC	THESE DRAWINGS AND SPECIFICATIONS ARE THE PROPERTY OF EDAC INCAND	SCALE: N.T.S	SHEET 3 OF	4
TORONTO, ONTARIO CANADA	SHALL NOT BE REPRODUCED, OR COPIED OR USED AS THE BASIS FOR THE MANUFACTURE OR SALE OF APPARATUS WITHOUT WRITTEN PERMISSION.	DRAWING NUMBER: 628-25W	3222-4T2	ISSUE
YOUR CONNECTION TO QUALITY & SERVICE		PART NUMBER: 628-25W	3222-4T2	1

5W5 Male

5W5 Female

COMPLIANT



47.00

23.53

8W8 Male

8W8 Female

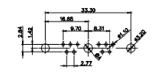
31.76

22.83






11W1 Male/Female



17W2 Male/Female

CURRENT RATING / ØA 10A / 2.2 20A / 3.3 30A / 3.7



THIS SERIES FULLY CONFORMS TO THE EUROPEAN UNION DIRECTIVES 2011/65/EU FOR RoHS COMPLIANCY.

 TOLERANCE
 THIS IS A C.A.D. GENERATED DRAWING

 UNLESS OTHERWISE
 DO NOT MAKE MANUAL REVISIONS TO MASTER.

 .X
 ±0.25





9W4 Male



25W3 Male





36W4 Female



13W3 Male





51.00 30.50 13.72 15.52 15.52 15.52 15.52 15.52 15.52 15.52 15.52 15.52 15.52 15.52 15.52 15.52 15.52 15.52 15.52 15.52 15.52 15.52 15.52 15.52 15.52 15.52 15.52 15.52 15.52 15.52 15.52 15.52 15.52 15.52 15.52 15.52 15.52 15.52 15.52 15.52 15.52 15.52 15.52 15.52 15.52 15.52 15.52 15.52 15.52 15.52 15.52 15.52 15.52 15.52 15.52 15.52 15.52 15.52 15.52 15.52 15.52 15.52 15.52 15.52 15.52 15.52 15.52 15.52 15.52 15.52 15.52 15.52 15.52 15.52 15.52 15.52 15.52 15.52 15.52 15.52 15.52 15.52 15.52 15.52 15.52 15.52 15.52 15.52 15.52 15.52 15.52 15.52 15.52 15.52 15.52 15.52 15.52 15.52 15.52 15.52 15.52 15.52 15.52 15.52 15.52 15.52 15.52 15.52 15.52 15.52 15.52 15.52 15.52 15.52 15.52 15.52 15.52 15.52 15.52 15.52 15.52 15.52 15.52 15.52 15.52 15.52 15.52 15.52 15.52 15.52 15.52 15.52 15.52 15.52 15.52 15.52 15.52 15.52 15.52 15.52 15.52 15.52 15.52 15.52 15.52 15.52 15.52 15.52 15.52 15.52 15.52 15.52 15.52 15.52 15.52 15.52 15.52 15.52 15.52 15.52 15.52 15.52 15.52 15.52 15.52 15.52 15.52 15.52 15.52 15.52 15.52 15.52 15.52 15.52 15.52 15.52 15.52 15.52 15.52 15.52 15.52 15.52 15.52 15.52 15.52 15.52 15.52 15.52 15.52 15.52 15.52 15.52 15.52 15.52 15.52 15.52 15.52 15.52 15.52 15.52 15.52 15.52 15.52 15.52 15.52 15.52 15.52 15.52 15.52 15.52 15.52 15.52 15.52 15.52 15.52 15.52 15.52 15.52 15.52 15.52 15.52 15.52 15.52 15.52 15.52 15.52 15.52 15.52 15.52 15.52 15.52 15.52 15.52 15.52 15.52 15.52 15.52 15.52 15.52 15.52 15.52 15.52 15.52 15.52 15.52 15.52 15.52 15.52 15.52 15.52 15.52 15.52 15.52 15.52 15.52 15.52 15.52 15.52 15.52 15.52 15.52 15.52 15.52 15.52 15.52 15.52 15.52 15.52 15.52 15.52 15.52 15.52 15.52 15.52 15.52 15.52 15.52 15.52 15.52 15.52 15.52 15.52 15.52 15.52 15.52 15.52 15.52 15.52 15.52 15.52 15.52 15.52 15.52 15.52 15.52 15.52 15.52 15.52 15.52 15.52 15.52 15.52 15.52 15.52 15.52 15.52 15.52 15.52 15.52 15.52 15.52 15.52 15.52 15.52 15.52 15.52 15.52 15.52 15.52 15.52 15.52 15.52 15.52 15.52 15.52 15.52 15.52 15.52 15.52 15.52 15.52 15.52 15.52 15.52 15.52 15.52 15.52 15.52 15.52 15.52 15.52





13W6 Male



43W2 Male





17W5 Female

.XX ±0.13 .XXX ±0.05

9W4 Female

13W3 Female



43W2 Female

47W1 Female



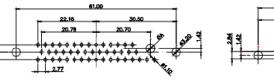
22,15

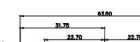
2.77

17W5 Male





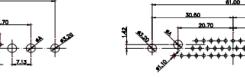




2.77

11.08

2.77



	SW REFERENCE NO.: 628 COMBO ASSEMBLY			
COMBINATION	DRAWN: C.B	DATE: JAN. 01/20	19	
		CHECKED:	DATE:	
EDAC INC	THESE DRAWINGS AND SPECIFICATIONS ARE THE PROPERTY OF EDAC INC.,AND	SCALE: N.T.S	SHEET 4 OF	4
TORONTO, ONTARIO CANADA	SHALL NOT BE REPRODUCED, OR COPIED OR USED AS THE BASIS FOR THE MANUFACTURE OR SALE OF APPARATUS WITHOUT WRITTEN PERMISSION.	DRAWING NUMBER: 628	3-25W3222-4T2	ISSUE
YOUR CONNECTION TO QUALITY & SERVICE		PART NUMBER: 628	3-25W3222-4T2	1



THIS SERIES FULLY CONFORMS TO THE EUROPEAN UNION DIRECTIVES 2011/65/EU FOR RoHS COMPLIANCY.