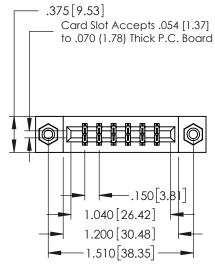
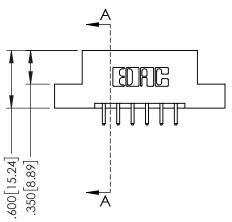
## **Mounting Option**

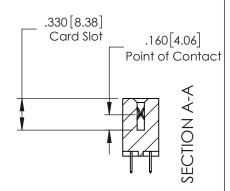
08-#4-40 Unified Threaded Inserts

**Contact Detail** 

520-P.C. Tail .030x.018(0.76x0.46) - Tail LG=.175(4.45) .150 [3.81] Contact Spacing x .200 [5.08] Row Spacing







379 Series Card Edge Connector Part Number: 379-012-520-208

YOUR CONNECTION TO QUALITY & SERVICE

SHEET 1 OF 3 NTS 379 Assembly

ACAD REFERENCE NO. 379 ENG MASTER

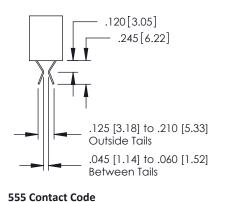
DATE: OCT. 14/09

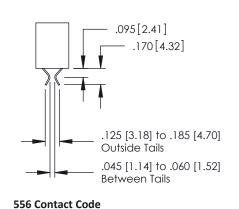
J.LEE

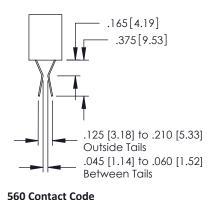
See Accompanying Page for:

- **Bend Detail**
- **Mounting Options**









379 Series Card Edge Connector Contact Bend Detail

YOUR CONNECTION TO QUALITY & SERVICE

CANADA

	ACAD REFERENCE N	. 379 ENG MASTER
	DRAWN: J.LEE	DATE: OCT. 14/09
	CHECKED:	DATE:
ED	SCALE: NTS	SHEET 2 OF 3
	DRAWING NUMBER	ISSUE

379 Assembly

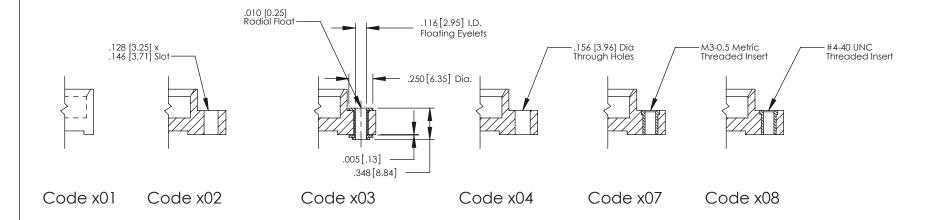
THIS IS A C.A.D. GENERATED DRAWING DO NOT MAKE MANUAL REVISIONS TO MASTER



ISSUE NUMBE

ORIGINAL

1



379 Series Card Edge Connector	ACAD REFERENCE NO. 379 ENG MASTER
Mounting Options	DRAWN: J.LEE DATE: OCT. 14/09
Moorning Ophons	CHECKED: DATE:
EDAC INC THESE DRAWINGS AND SPEC	
IORONIO, ONIARIO SHALL NOT BE REPRODUCE	ED,OR COPIED DRAWING NUMBER ISSUE
YOUR CONNECTION TO QUALITY & SERVICE WITHOUT WRITTEN PERMISSIC	APPARATUS 270 Accomply 1