

LEILA-Y-RS

~10° spot beam. 14.8 mm high assembly with holder, installation tape and pins.

SPECIFICATION:

Dimensions	Ø 21.6 mm
Height	14.8 mm
Fastening	tape, pin
ROHS compliant	yes 🕕



MATERIALS:

Component	Туре	Material	Colour	Finish
LEILA-Y-RS	Single lens	PMMA	clear	gloss
LEILA-Y-HLD	Holder	PC	black	gloss
LEILA-Y-TAPE	Tape	Acrylic foam		

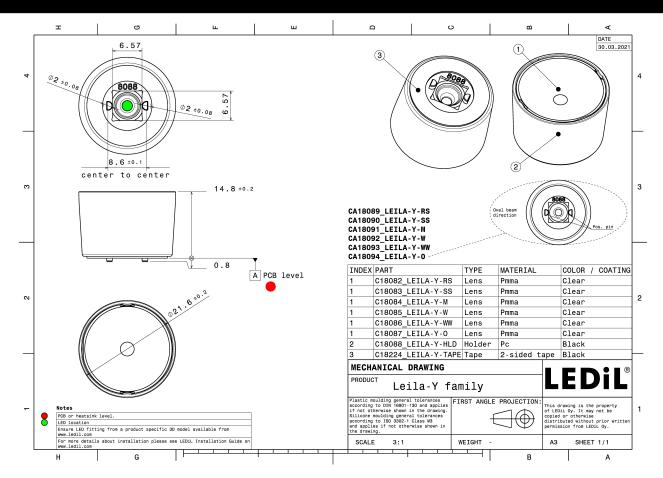
ORDERING INFORMATION:

Component	Qty in box	MOQ	MPQ	Box weight (kg)
CA18089_LEILA-Y-RS	1800	180	180	7.6

» Box size: 476 x 273 x 197 mm




PRODUCT DATASHEET CA18089_LEILA-Y-RS



See also our general installation guide: www.ledil.com/installation_guide



OPTICAL RESULTS (MEASURED):



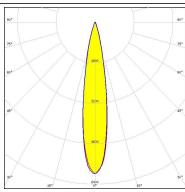




LED XHP35 HD FWHM / FWTM 18.0° / 35.0° Efficiency 79 %

Peak intensity 6 cd/lm
LEDs/each optic 1
Light colour White

Required components:



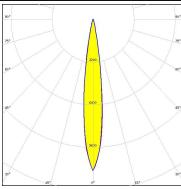
CREE - LED

LED XHP35 HI FWHM / FWTM 14.0° / 26.0°

Efficiency 87 %
Peak intensity 11.4 cd/lm

LEDs/each optic 1
Light colour White

Required components:

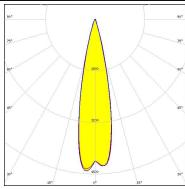


CREE + LED

LED XM-L RGBW (XMLDCL HD)

FWHM / FWTM 22.0° / 36.0°
Efficiency 80 %
Peak intensity 4.7 cd/lm
LEDs/each optic 1
Light colour RGBW

Required components:

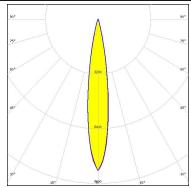


CREE - LED

LED XM-L2
FWHM / FWTM 16.0° / 30.0°
Efficiency 85 %

Peak intensity 8 cd/lm
LEDs/each optic 1
Light colour White

Required components:





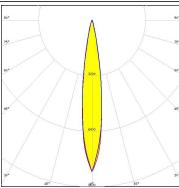
White



LED XM-L3
FWHM / FWTM 15.0° / 29.0°
Efficiency 80 %
Peak intensity 8.7 cd/lm
LEDs/each optic 1

Required components:

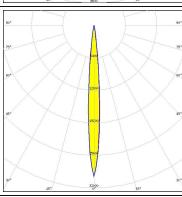
Light colour



CREE \$\(\phi\) LED

LED XP-E2
FWHM / FWTM 9.0° / 18.0°
Efficiency 91 %
Peak intensity 30 cd/lm
LEDs/each optic 1
Light colour White

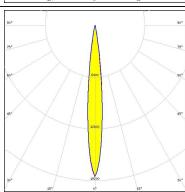
Required components:



CREE - LED

LED XP-G2
FWHM / FWTM 11.0° / 21.0°
Efficiency 90 %
Peak intensity 19 cd/lm
LEDs/each optic 1
Light colour White

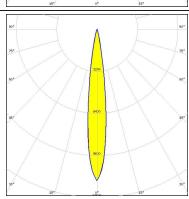
Required components:



CREE - LED

LED XP-G3
FWHM / FWTM 13.9° / 25.4°
Efficiency 85 %
Peak intensity 11.5 cd/lm
LEDs/each optic 1
Light colour White

Required components:



Published: 09/06/2022

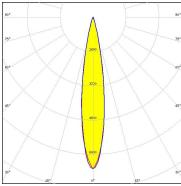




LED XP-L2
FWHM / FWTM 18.0° / 32.0°
Efficiency 81 %
Peak intensity 7 cd/lm
LEDs/each optic 1

Required components:

Light colour



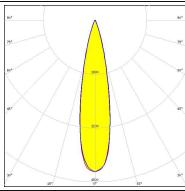
MUMILEDS

LED LUXEON 5050 Round LES

White

FWHM / FWTM 22.0° / 40.0°
Efficiency 81 %
Peak intensity 4.5 cd/lm
LEDs/each optic 1
Light colour White

Required components:

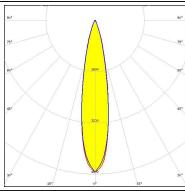


LUMILEDS

LED LUXEON 5050 Square LES

FWHM / FWTM 20.0° / 40.0°
Efficiency 81 %
Peak intensity 4.7 cd/lm
LEDs/each optic 1
Light colour White

Required components:

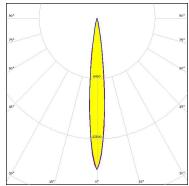


MILEDS

Required components:

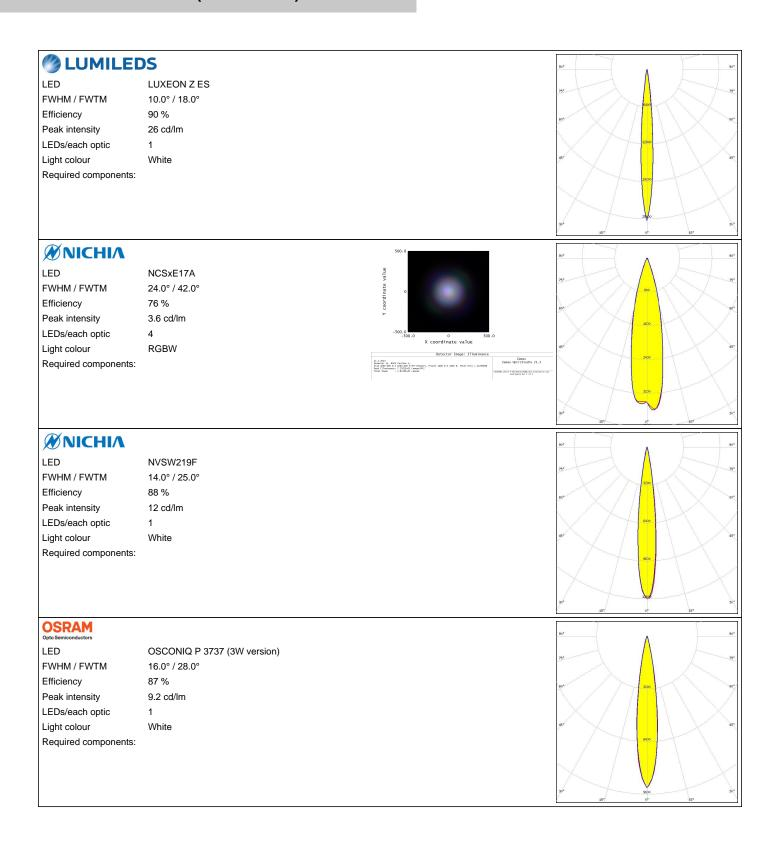
LED LUXEON TX
FWHM / FWTM 12.0° / 23.0°
Efficiency 88 %
Peak intensity 16 cd/lm
LEDs/each optic 1
Light colour White

16 cd/im 1 White



Published: 09/06/2022





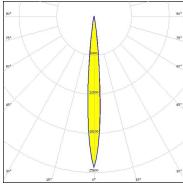


OSRAM

LED OSLON Square CSSRM2/CSSRM3

FWHM / FWTM 10.0° / 18.0° Efficiency 89 % Peak intensity 24.9 cd/lm LEDs/each optic Light colour Far Red

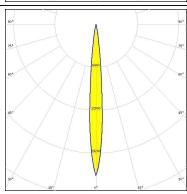
Required components:



OSRAM

LED OSLON Square Flat FWHM / FWTM 10.0° / 20.0° Efficiency 90 % Peak intensity 22.6 cd/lm LEDs/each optic 1 White Light colour

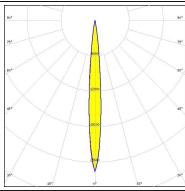
Required components:



OSRAM Opto Semiconductor

LED OSLON SSL 150 FWHM / FWTM 9.0° / 18.0° Efficiency 91 % Peak intensity 27 cd/lm LEDs/each optic Light colour White Required components:

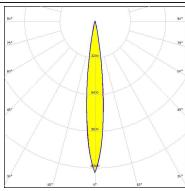





SAMSUNG

LH351B FWHM / FWTM 13.0° / 24.0° Efficiency 86 % Peak intensity 13 cd/lm LEDs/each optic White Light colour

Required components:









PRODUCT DATASHEET CA18089_LEILA-Y-RS

GENERAL INFORMATION:

NOTE: The typical beam angle will be changed by different color, chip size and chip position tolerance. The typical total beam angle is the full angle measured where the luminous intensity is half of the peak value.

MATERIALS:

As part of our continuous research and improvement processes, and to ensure the best possible quality and availability of our products, LEDiL reserves the right to change material grades without notice.

PRODUCT DATA USER AGREEMENT AND DISCLAIMER:

The measured data in the provided downloadable LEDiL Product Datasheets and Mechanical 2D-Drawings is rounded and provided as reference for planning. LEDiL Oy's optical specifications have been verified by conducting performance testing of the products in accordance with the company's quality system. The reported data are averaged results of multiple measurements with typical variation. LEDiL Oy reserves the right to without prior notification make changes and improvements to its products.

LEDiL Oy assumes neither warranty, nor guarantee nor any other liability of any kind for the contents and correctness of the provided data. The provided data has been generated with highest diligence but the provided data may in reality not represent the complete possible variation range of all intrinsic parameters. Therefore, in certain cases a deviation from the provided data could occur.

LEDiL Oy reserves the right to undertake technical changes of its products without further notification which could lead to changes in the provided data. LEDiL Oy assumes no liability of any kind for the possible deviation from any provided data or any other damage resulting from the usage of the provided data.

The user agrees to this disclaimer and user agreement with the download or usage of the provided files.

LEDIL Oy

Joensuunkatu 13 FI-24240 SALO Finland

LEDiL Inc.

228 West Page Street Suite D Sycamore IL 60178 USA

Ledil Optics Technology (Shenzhen) Co., Ltd.

405 , Block B Casic Motor Building Shenzhen 518057 P.R.CHINA

Local sales and technical support

www.ledil.com/ where_to_buy

Shipping locations

Salo, Finland Hong Kong, China

Distribution Partners

www.ledil.com/ where_to_buy