



# **SUMMARY**

#### # Wires

Low voltage 5



Image is for illustrative purpose only

Series 1B

**Termination type** Female crimp

IP rating 50

AWG wire size 24.00 - 20.00

Cable Ø 0.00 - 0.00 mm

**Status** active

Matching parts FGC.1B.305.CYCD52

#### **Download**

Request a quote

Catalog

# **TECHNICAL DETAILS**

#### **Mechanics**

Shell Style/Model EE\*: Fixed receptacle, nut fixing (back panel mounting)

**Keying** 2 keys (alpha=90, plug: male contacts, receptacle: female contacts)

Housing Material

Brass (chrome plated [SAE AMS 2460]) shell and collet nut, nickel plated [SAE AMS QQ N 290]

brass latch sleeve and mid pieces

Weight 11.60 g

#### **Performance**

Configuration 1B.305 : 5 Low Voltage

**Insulator** Y: PEEK for crimp contacts

Rated Current 9 Amps

## **Specifications**

Contact Type: Crimp Contact Retention: 30 N Contact Dia.: 0.9 mm (0.035in)

Bucket Dia.: 1.1 mm (0.043in)

Min. Conductor: 0.25 mm<sup>2</sup> (AWG 24) Max. Conductor: 0.5 mm<sup>2</sup> (AWG 20)

R (max): 4.8 mOhm

Vtest (contact-shell): 1550 V (AC), 2200 V (DC)

LEMO products and services are provided "as is". LEMO makes no warranties or representations with regard to LEMO product & services or use of them, express, implied or statutory, including for accuracy, completeness, or security. The user is fully responsible for his products and applications using LEMO components.

Vtest (contact-contact): 1300 V (AC), 1840 V (DC)

#### **Others**

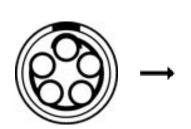
Endurance (Shell): 5000

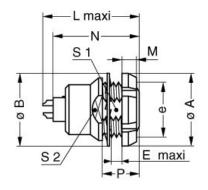
Temp (min / max): -55°C / +250°C

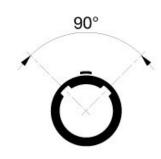
Humidity (max): <=95% [at 60 deg C /140 F]

Vibration: 15 g [10 Hz - 2000 Hz] Shock Resistance: 100 g [ 6 ms] Climatical Category: 50/175/21 Shielding (min): 75 dB (10 MHz) Shielding (min): 40 dB (1 GHz) Salt Spray Corrosion: >1000 hr

# **DRAWINGS**







### **Dimensions**

	А	В	E	L	М	N	Р	<b>S</b> 1	S2	e
mm.	16	16	6.5	23	3.5	21.1	11	10.5	13	M12x1.0
in.	0,63	0,63	0,26	0,91	0,14	0,83	0,43	0,41	0,51	

# **RECOMMENDED BY LEMO**

### **Tools**

LEMO products and services are provided "as is". LEMO makes no warranties or representations with regard to LEMO product & services or use of them, express, implied or statutory, including for accuracy, completeness, or security. The user is fully responsible for his products and applications using LEMO components.

Crimp Tool: DPC.91.701.V

Crimp settings: AWG/Selector = 20-22-24/6-5-5

Positionner: <a href="DCE.91.091.BVM">DCE.91.091.BVM</a>
Extractor: <a href="DCC.09.05B.LAG">DCC.09.05B.LAG</a>
Replacement contact: <a href="EGG.1B.660.ZZM">EGG.1B.660.ZZM</a>

Spanner wrench: Socket for torque wrench DCM.65.130.AZ and DCM.1S.M12.4

### Cables

CMN.05.T20.057PGZE		Grey	>€
CMN.05.T20.057PNZE			>€
CMN.05.T20.057QGZE	TPR (medical)	Grey	>€
CMN.05.T22.051QGZE	TPR (medical)	Grey	>€
CMN.05.T28.029PGCE	PVC	GREY	<b>&gt;</b> ====
CMN.05.T28.029PGZE		Grey	>€
CMN.05.T28.029PNCE	PVC	Black	<b>&gt;</b>
CMN.05.T28.029PNZE			>€
150250	PVC	Grey	<b>&gt;</b> ====
250500	PVC	Grey	<b>&gt;</b> ====
50090	PVC	Black	
50140	PVC	Grey	
5050	PVC	Black	

LEMO products and services are provided "as is". LEMO makes no warranties or representations with regard to LEMO product & services or use of them, express, implied or statutory, including for accuracy, completeness, or security. The user is fully responsible for his products and applications using LEMO components.